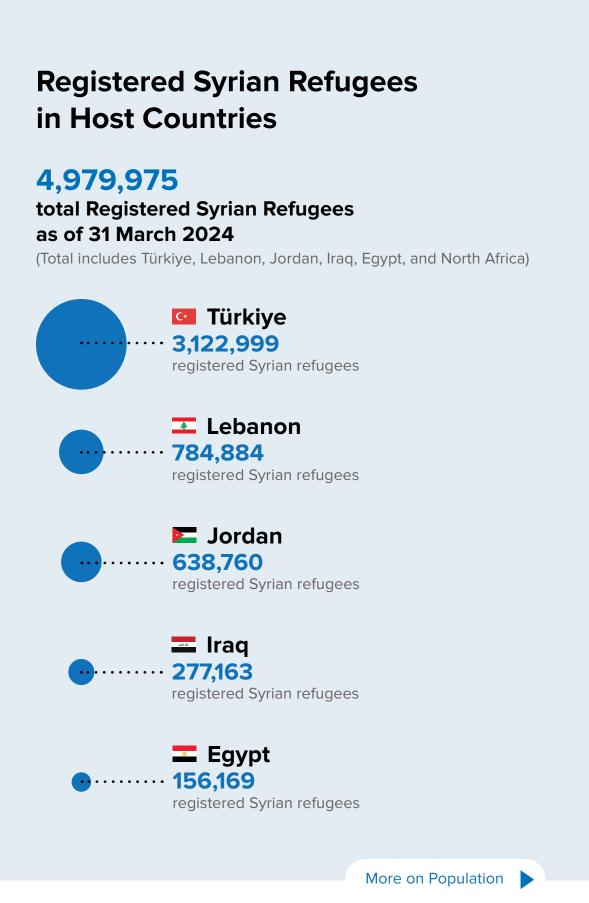


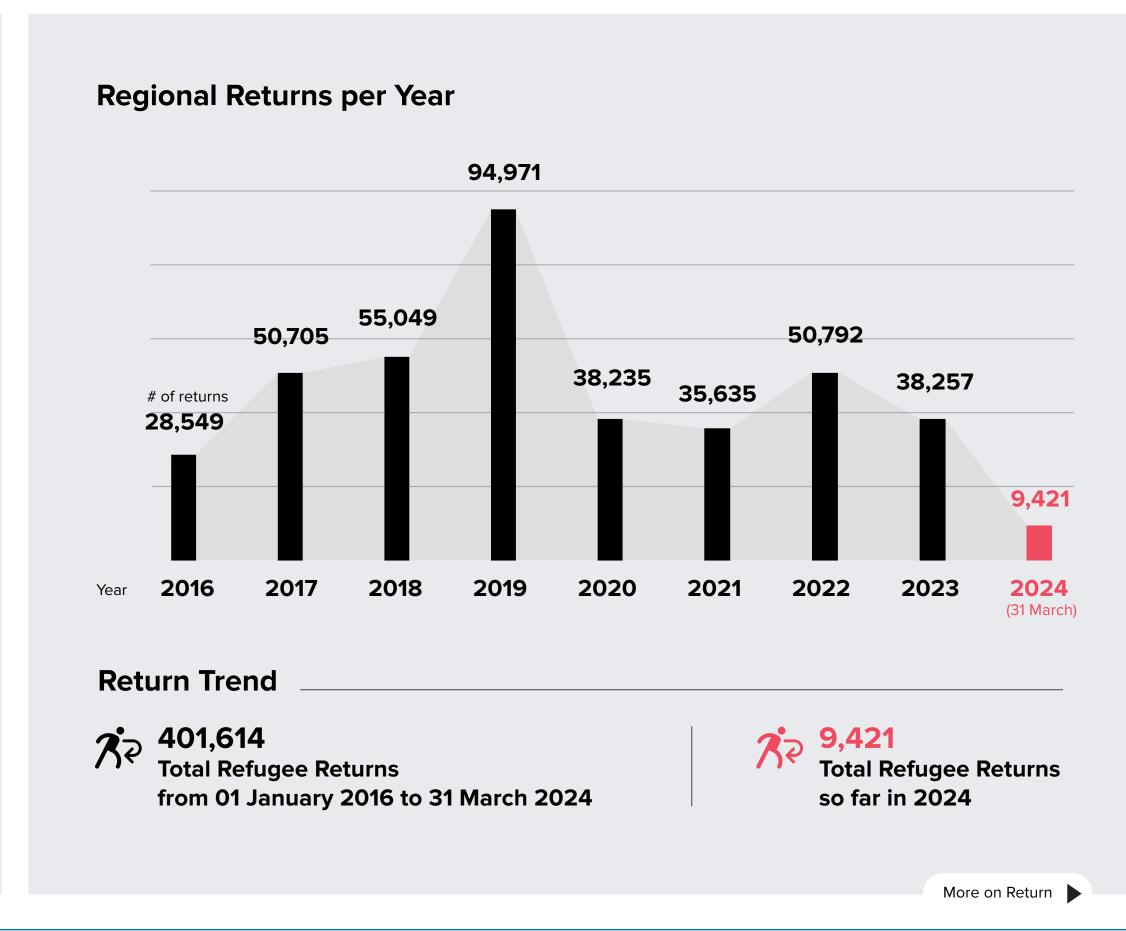


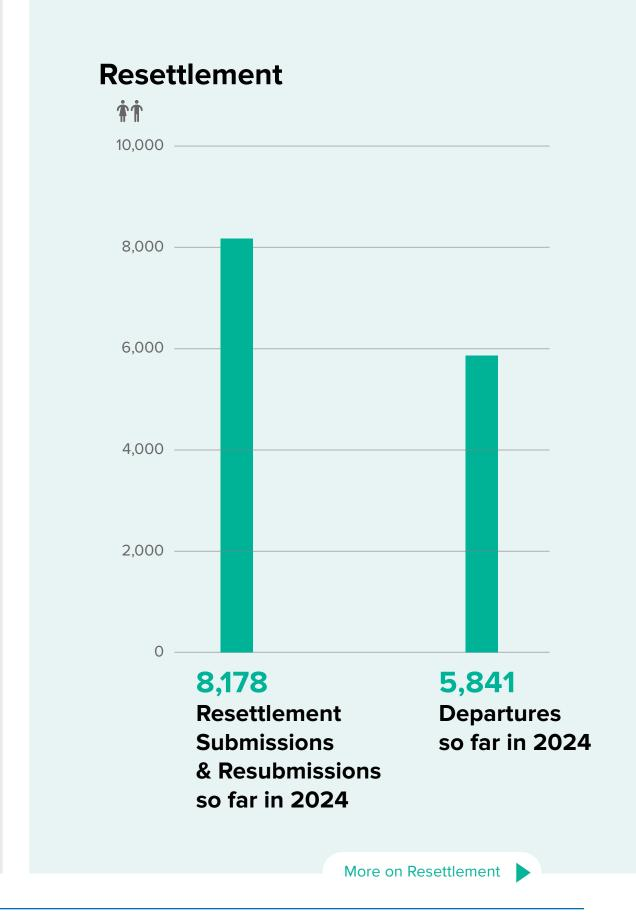
Durable Solutions

31 March 2024 / Türkiye, Lebanon, Jordan, Iraq, and Egypt

Durable solutions for refugees from Syria are based on a comprehensive protection and solutions strategy which seeks to: 1) support host country and community resilience; 2) enable refugee self-reliance, including access to services, legal work opportunities and livelihoods; 3) expand access to resettlement in third countries and other complementary pathways, and; 4) plan for the return of refugees to Syria, on a voluntary basis, when conditions for a safe, dignified and sustainable return are in place.







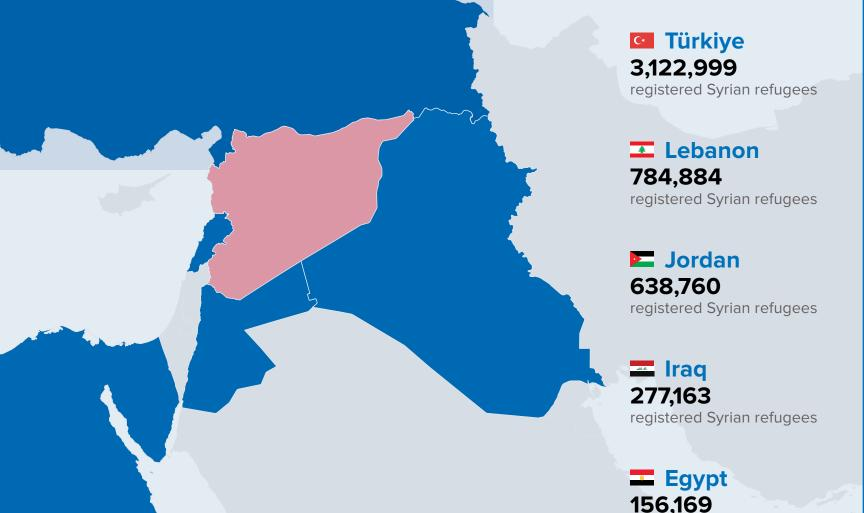




Registered Syrian Refugees in Host Countries

31 March 2024 / Türkiye, Lebanon, Jordan, Iraq, and Egypt

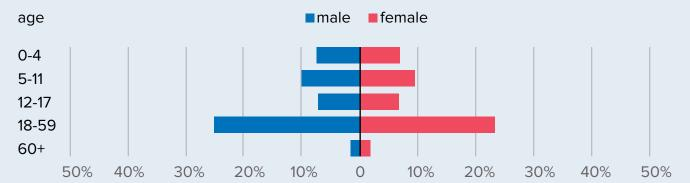
Registered Syrian Refugees in Host Countries 4,979,975 total Registered Syrian Refugees so far in 2024 (Total includes Türkiye, Lebanon, Jordan, Iraq, Egypt, and North Africa) **Türkiye** 3,122,999



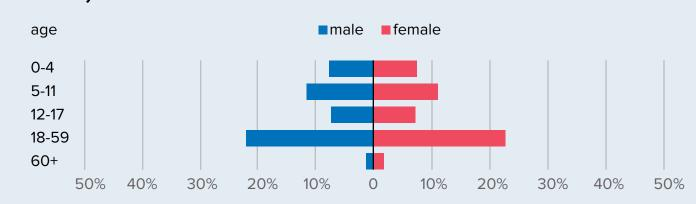
registered Syrian refugees

Demography

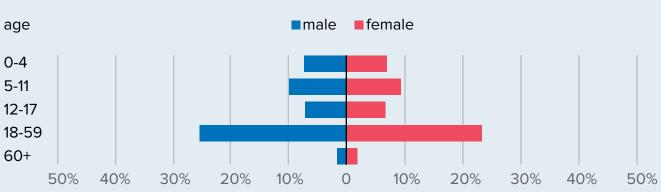




Registered Syrian Refugees (in-camp) 279,355



Registered Syrian Refugees (urban, peri-urban, rural areas) 4,700,620



Key Facts





48% of the registered Syrian refugees are children under the age of 18.



94% of Syrian refugees across the region reside within the host community, mainly in urban areas; **6**% reside in camps.



Syrian refugee youth aged between 15 and 24 years old constitute around 20% of the total registered Syrian population in the five countries.



Over 900 thousand people of the registered Syrian refugee population are estimated to be people with disabilities.





Return Trends

31 March 2024 / Türkiye, Lebanon, Jordan, Iraq, and Egypt

Total Monitored Returns since **2016**

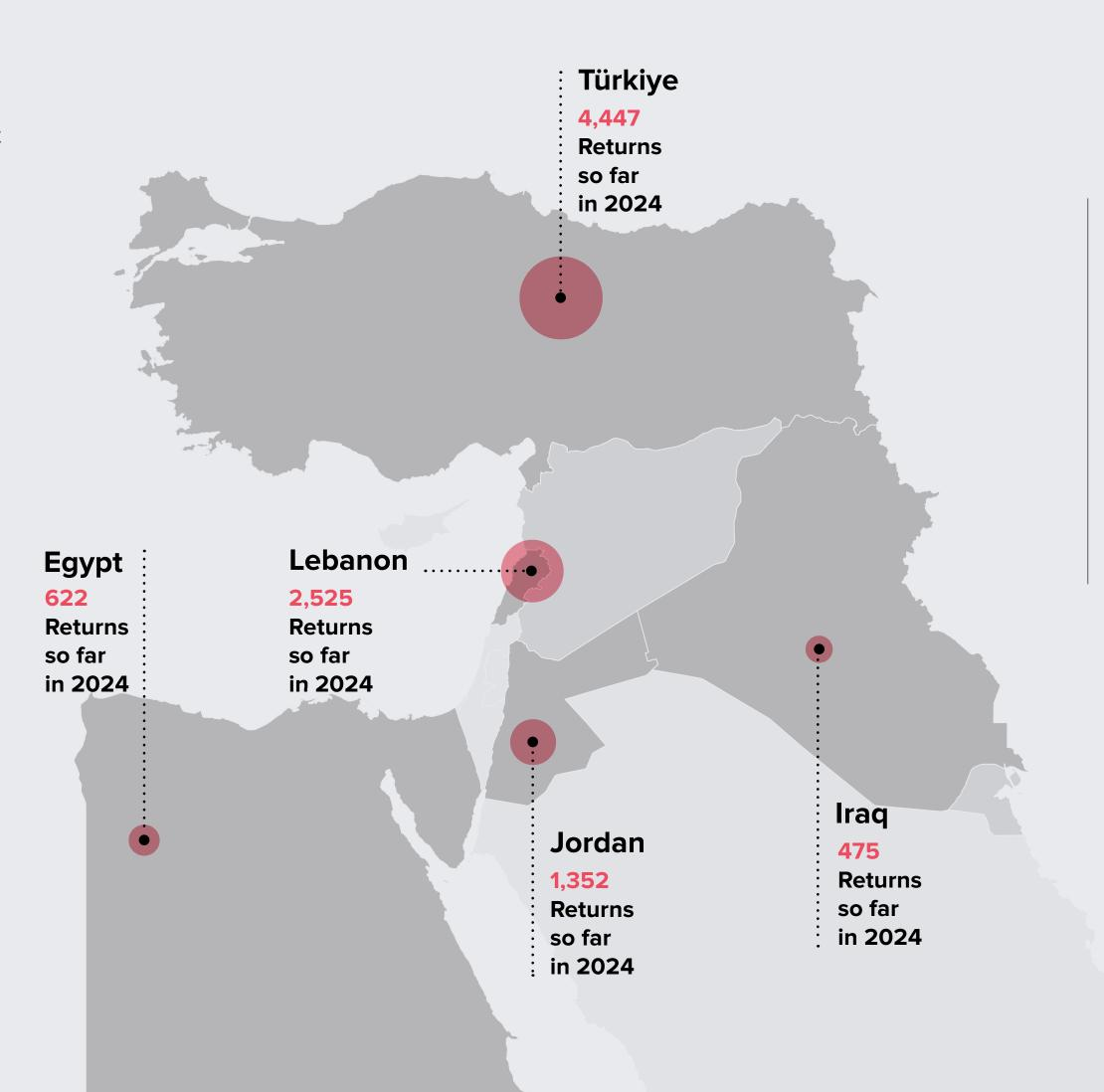
401,614

182,070 Türkiye 88,945 Lebanon* 70,550 Jordan 55,686 Iraq 4,363 **Egypt**

Total Monitored Returns so far in 2024

9,421

Türkiye 4,447 2,525 Lebanon Jordan 1,352 475 Iraq 622 **Egypt**



Contact: Rachel Manning - manning@unhcr.org

Return Average

Daily Return Average in 2024:

104

Monthly Return Average in 2024:

3,140

- 1. The numbers reported are only those verified or monitored by UNHCR and do not reflect the entire number of returns, which may be significantly higher.
- 2. Data until approximately 31 March 2024.
- 3. Data from 1 January 2016 to approximately 31 March 2024.
- * Data for Lebanon includes only those verified by UNHCR; General Security reported additional figures from their Group Returns.





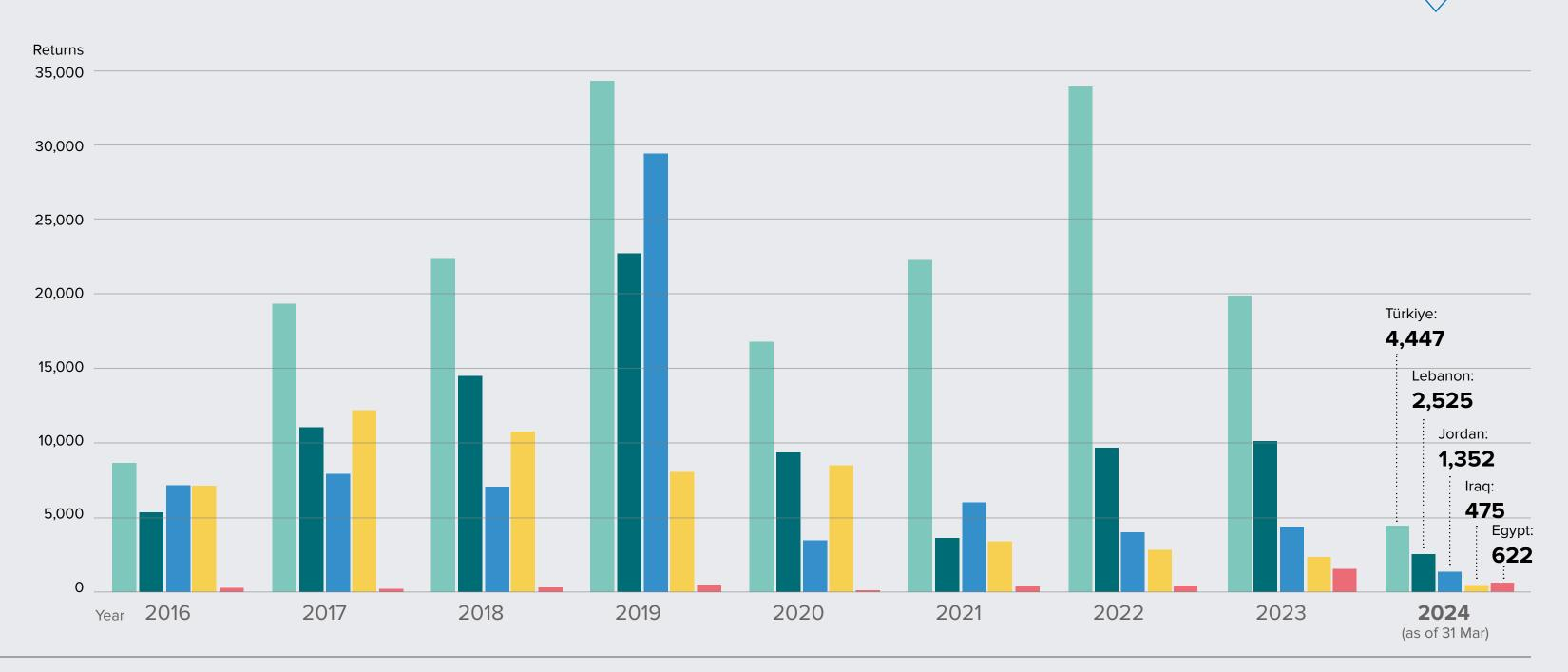
Return Trends

31 March 2024 / Türkiye, Lebanon, Jordan, Iraq, and Egypt

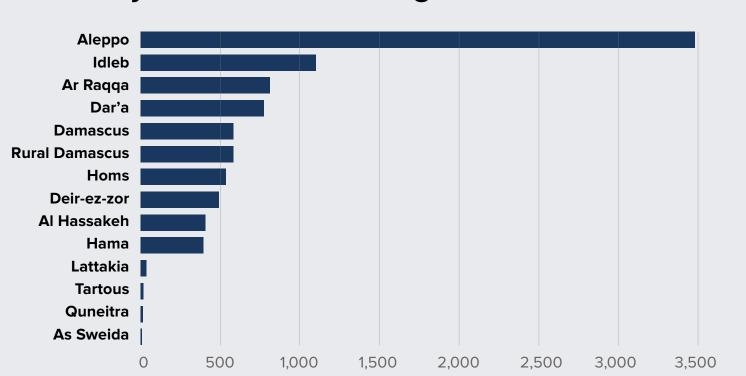
Return Trends per Country

Data Source: UNHCR data portal

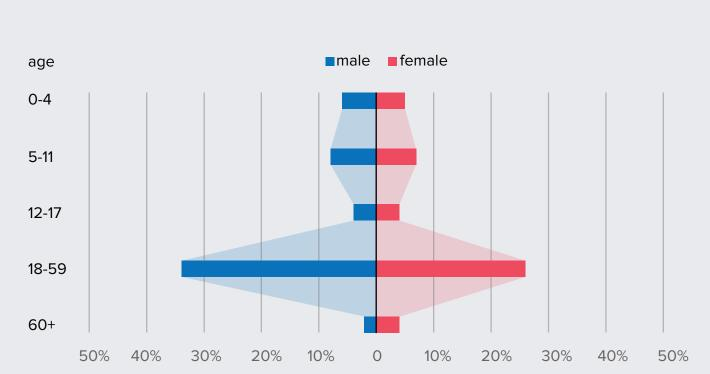




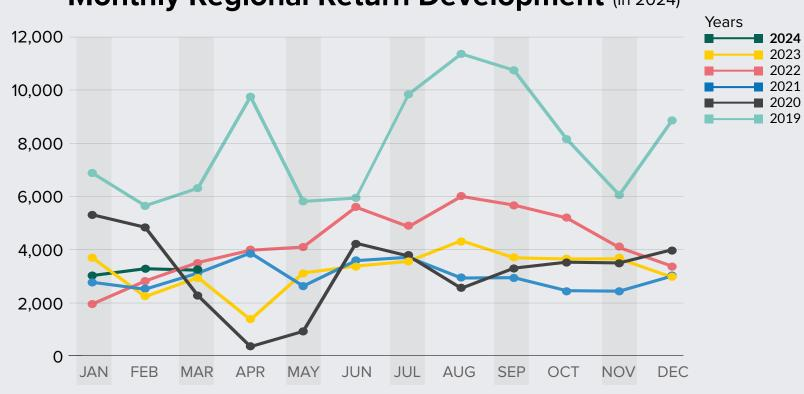
Return by Governorate of Origin (so far in 2024)



Return by Sex & Age (so far in 2024)









Submissions so far in 2024

Departures so far in 2024

241

Iraq

Submissions so far in 2024

Departures so far in 2024

Türkiye

4,299

1,684



Resettlement Trends

Egypt

256

531

31 March 2024 / Türkiye, Lebanon, Jordan, Iraq, and Egypt

Resettlement Submissions & Departures so far in 2024

2024 Submissions and Resubmissions 8,178

2024 Departures

5,841



Resettlement in Previous Years ■ submissions and resubmission ■ departures persons 35,000 30,000 25,000 20,000 15,000 10,000 2019 2018 2022 (as of 31 Mar)

