

Reporting period	\sim
2024	\sim
Term 1	\sim

Uganda Refugee Response Plan (RRP) 2024-2025

OVERVIEW

The Education Sector Strategy in the UCRRP (2022-2023) is aligned with the aspirations of the Second Education Response Plan (ERP II), the Third National Development Plan (NDP III) and Government of Uganda's Global Refugee Forum (GRF) pledges 2023 especially on transition to government services and localization. The ERP II aims to ensure that an average of 674,895 children, adolescents, and youth from the refugee and host communities, have access to sustained quality and inclusive learning opportunities annually. In term 1 2024 data was collected from 662 settlement schools and 475 host community schools. Generally, a decrease in gross enrollment rates have been registered across all levels in term 1 2024 compared to term 3 2023. A total of 626,804(421,517 refugees and 205,287 nationals) were enrolled at various levels of education in term 1 2024 against the targeted 674,895 learners representing 93% of the target which is a decrease from 657,922(97%) from 2023. This could have been due to the removal of blanket scholastic material distribution, reduction in food ration and reduced number of schools reported in term 1 2024.

Achievements

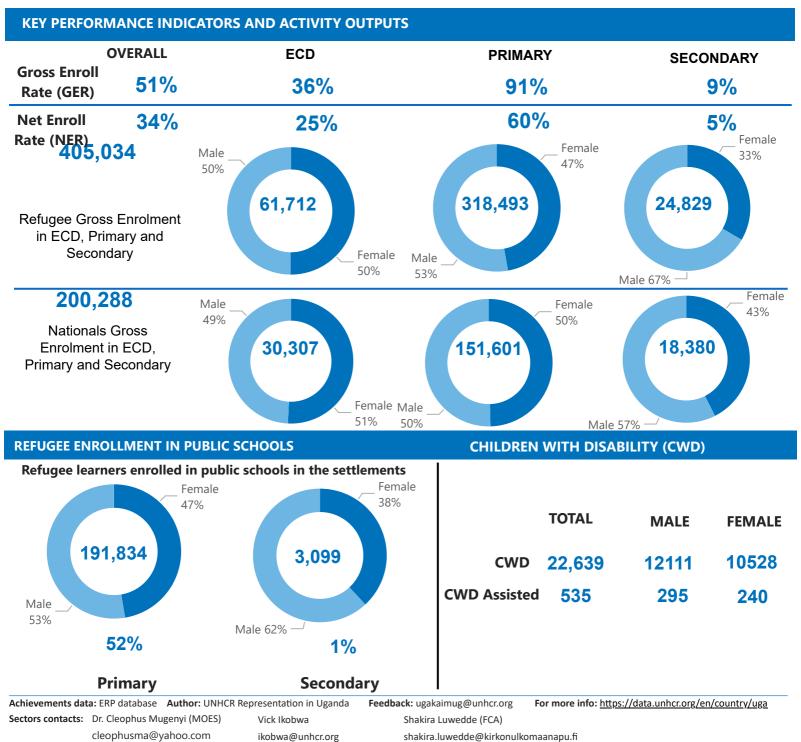
The primary AEP guidelines have been reviewed to ensure a coordinated AEP implementation across the country. Capacity building on Education Management Information Systems (EMIS) enrollment to 65 partner M&E and programme staffs to enable them to support the settlement and host community schools on EMIS enrollment. To ensure coordinated approaches and implementation of ERP priorities, the EiEWG approved two additional tasks on Teacher Management and Early Childhood Care Education (ECCE) to the already existing 9 Task Teams.

Challenges

New arrivals affecting instability in tracking enrollments, Inadequate data on higher education and vocational education, inadequate data in Kampala (only 18 Pre-Primary, 56 Primary and 5 Secondar school data was reported), Low attendance rates attributed to food, outbreak of diseases e.g red eyes among learners, removal of blanket scholastic materials affecting enrollment and attendance. Additionally, there is inadequate data on refugee access to tertiary education except only through scholarships.

Priorities for Term 2, 2024

Data collection for the ERP II midterm evaluation, Finalize the ERP II financial tracking for July 2021 to June 2022, Training of District Local Government staffs and Partners in the districts of Isingiro, Kamwenge and Kyegegwa on EMIS enrollment, Training school headteachers and data focal on EMIS enrollment, review of the district ERP implementation and mapping of schools at all levels.





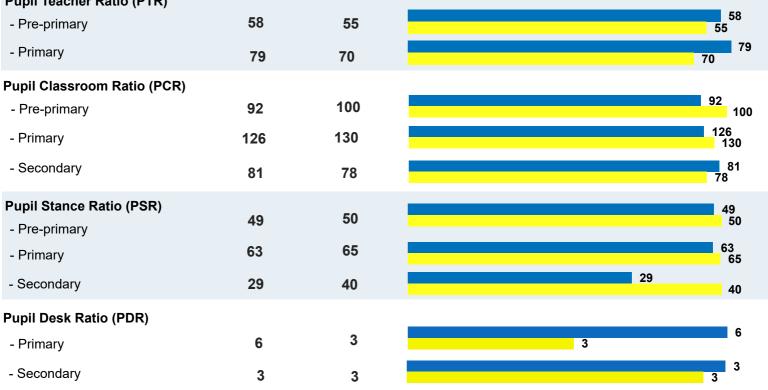
Education Dashboard

Reporting period

Uganda Refugee Response Plan (RRP) 2024-2025

2024 V Term 1 V

OUTCOME 1: Improved Continued, Safe and Equitable Access and Retention to Inclusive Learning and Skills Training Opportunities Indicator Actual Target/Standard ('24) Actual Target Children enrolled in Pre-primary school (GER) 35% 40% - Congolese Refugees 35% 40% 34% - South Sudanese Refugees 48% 34% 48% - Other refugees 56% 53% 56% 53% Children enrolled in Primary School (GER) 96% 93% 93% - Congolese Refugees 96% 89% - South Sudanese Refugees 89% 96% 96% - Other refugees 92% 92% 99% 99% Children enrolled in Secondary school (GER) 6% - Congolese Refugees 8% 6% 8% 11% 11% 13% - South Sudanese Refugees 13% 8% 8% 8% - Other refugees 8% **Refugees accessing** Learners in Accelerated Learners in Accelerated Scholarships for higher Learners in **Education Program-Secondary Education Program-Vocational Studies** Education Primary Female Male Female Boys 41% 48% 45% 48% 13.815 1,908 663 1,937 Female Girls Male 52% Male 59% 52% 55% **OUTCOME 2: Improved delivery of quality Education and skills training Pupil Teacher Ratio (PTR)**





Education Dashboard

Uganda Refugee Response Plan (RRP) 2024-2025

Reporting period

2024 Term 1

98%

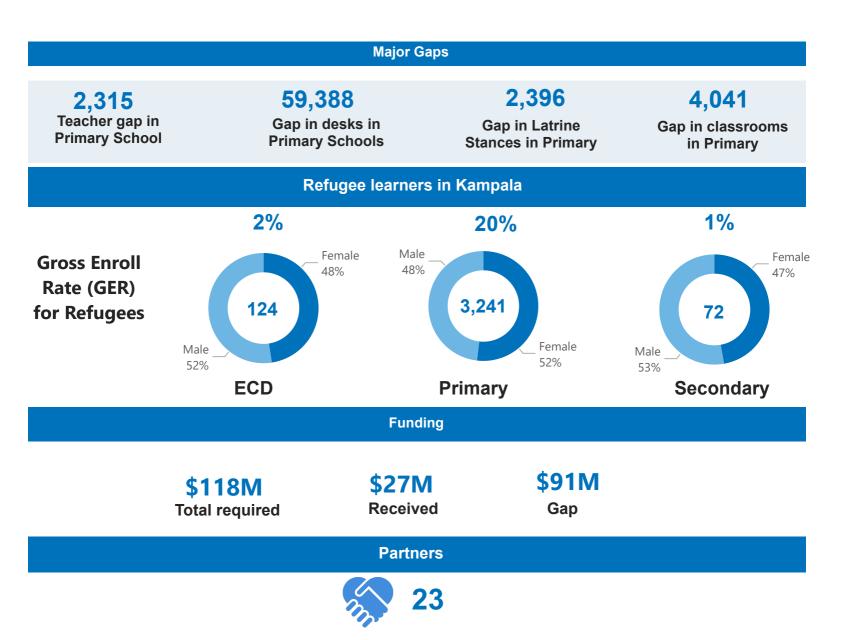
OUTCOME 3: Strengthen systems for effective and resilient service delivery

85%

Pre-Primary schools have functional School Management structures Primary schools have functional School management structures

96%

Secondary schools have functional School management structures



Association for Aid and Relief Japan, Association of Volunteers in International Service (AVIS), Community Empowerment for Rural Development (CEFORD), Finn Church Aid (FCA), Finnish Mission Uganda (FMU), Hope Foundation (HF), Hopelink Action Foundation Uganda (HAFU), Humanity&Inclusion, I CAN South Sudan (ICSS), International Rescue Committee (IRC), Jesuit Refugee Service(JRC), Norwegian Refugee Council (NRC), Plan International (PLAN), Promoters of Agriculture and Market Linkages(PAML), Rural Initiative for Community Empowerment in West Nile (RICE), Save the Children International (SCI), Simbi Foundation (formerly The Walking School Bus) (SIMBI), Transcultural Psychosocial Organization (TPO), Transformation and Restoration Initiative (TRI), War Child Holland (WCH), Windle International Uganda (WIU), World Vision International (WVI), ZOA International (ZOA)

Vick Ikobwa ikobwa@unhcr.org



Education Dashboard

Reporting period

Uganda Refugee Response Plan (RRP) 2024-2025

Operational presence School Type **Partner Name** District **School Location** All All All All Yumbe Lamwo Terego Koboko Obongi Madi Okollo Kiryandongo **Kikuube** Kyegegwa Kamwenge Isingiro Microsoft Bing © 2024 TomTom, © 2024 Microsoft Corporation, © OpenStreetMap

The boundaries and names shown and the designations on this map do not imply official endorsement or acceptance by the United Nations

Sectors contacts:

Dr. Cleophus Mugenyi (MOES) cleophusma@yahoo.com

Vick Ikobwa ikobwa@unhcr.org Shakira Luwedde (FCA) shakira.luwedde@kirkonulkomaanapu.fi



Scan QR code to access the dashboard online