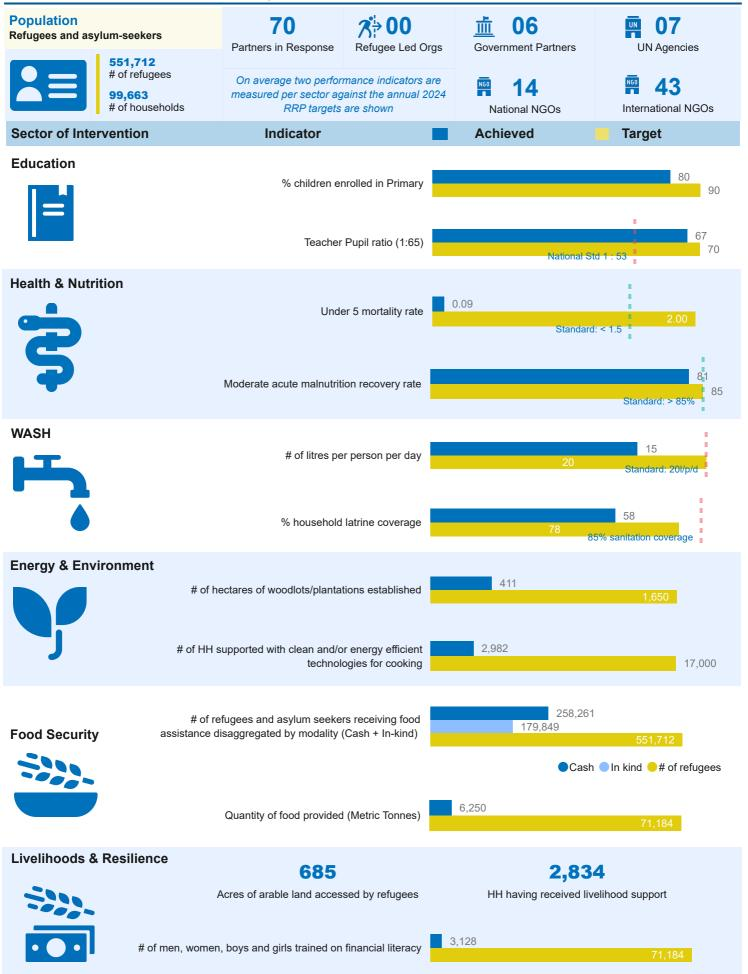


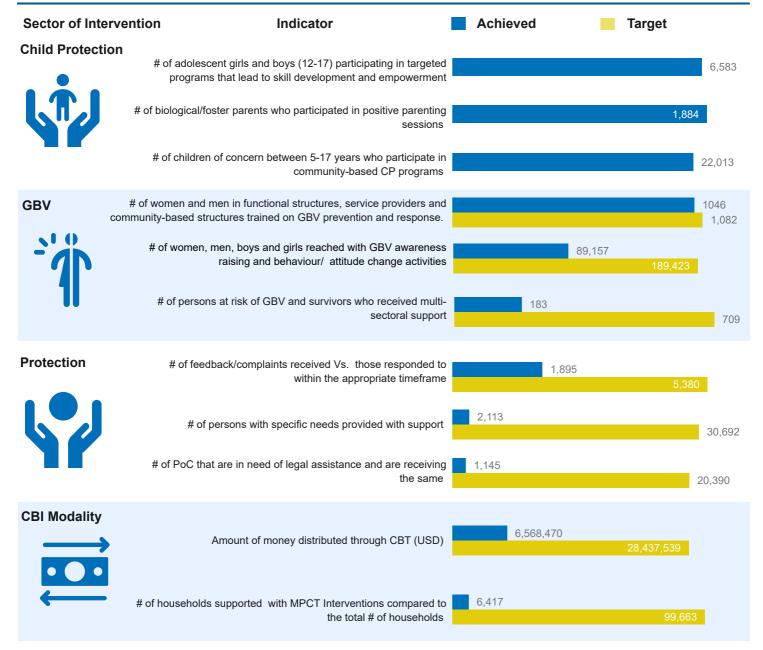
Quarter 2 2024

Adjumani Sub-Office Performance Snapshot





Adjumani Sub-Office Performance Snapshot



List of Partners who reported for Q2 2024, UN Agencies and Government

National NGOs

ACORD, AFI, AFOD, CEFORD, IDI, JEEP, MPK, PALM Corps, Post Bank, REPSSI, RHU, RICE-WN, ThriveGulu and TPO

International NGOs

ACF, ACODEV, AFOD, AIRD, AIRTEL, AMREF, APPCO, AVSI, AWR, AyudaEA, C&D, CARE, CESVI, DRC, ENABEL, Equity bank, FCA, FH, FHA, ForAfrika, FRC, GF, HHA, HI, IRC, IsraAID, JRS, LWF, MCCJ, MTI, NRC, Plan, RAHU, SCI, SHA, TRI, TTR, URCS, WCC, WCH, WIU, and WVI

UN Agencies

UNHCR, UNICEF, WFP, UNFPA, UNOPS, and FAO

Government

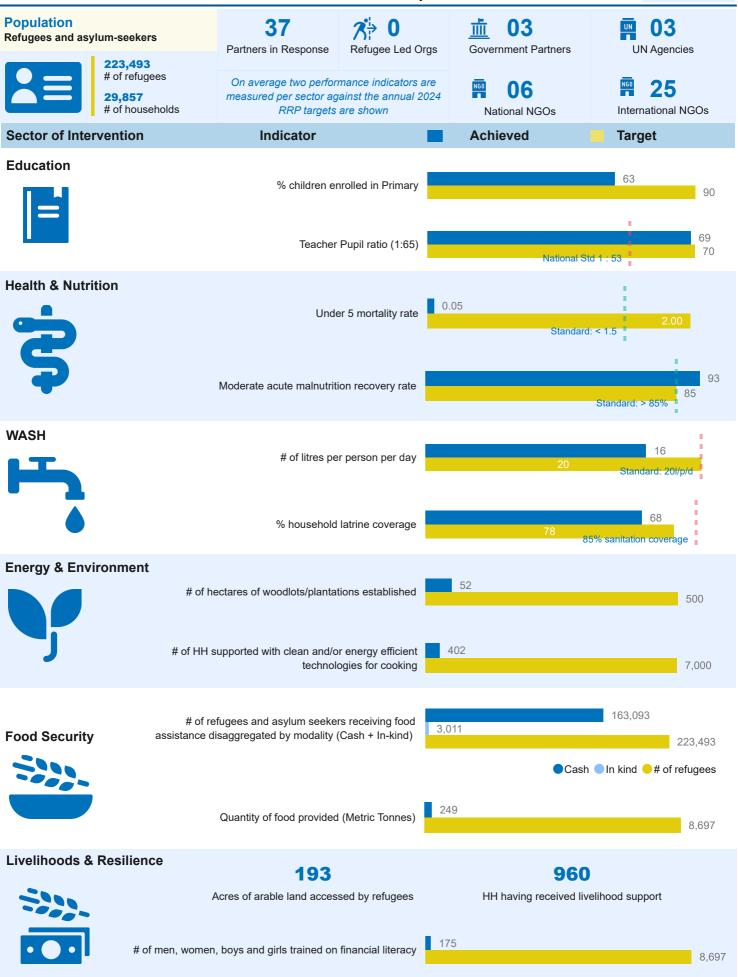
Adjumani DLG, Kiryandongo DLG, NFA, OPM, Lamwo DLG, and Obongi DLG



Adjumani (all settlements)

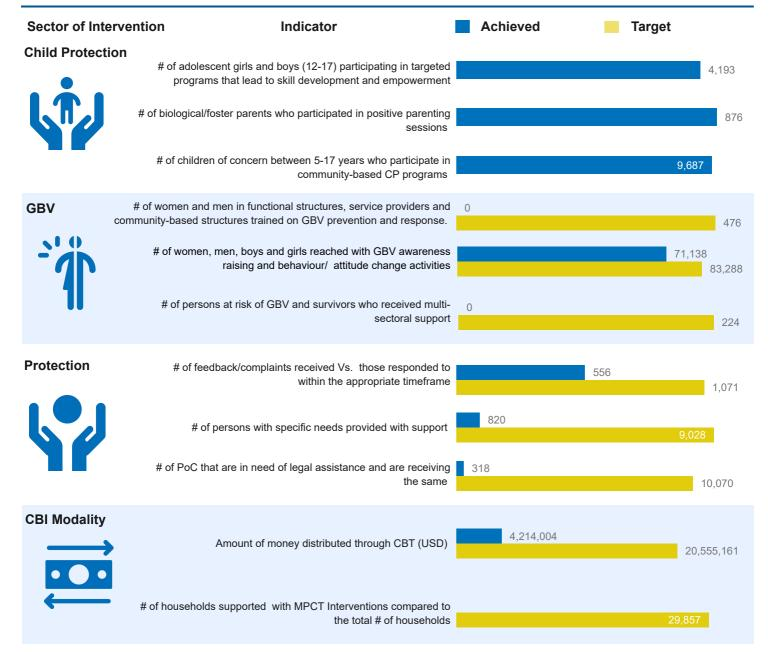
Quarter 2 2024

Settlement Performance Snapshot



Adjumani (all settlements)

Quarter 2 2024



List of Partners who reported for Q2 2024, UN Agencies and Government

National NGOs

CEFORD, IDI, JEEP, PALM Corps, Post Bank and RHU

International NGOs

ACF, ACODEV, AFOD, AIRD, AMREF, AVSI, AyudaEA, C&D, CARE, FCA, FH, FRC, JRS, LWF, MTI ,NRC, Plan, RAHU, SHA, TTR, URCS, WCC, WIU, and WVI

UN Agencies

UNHCR, UNICEF, and WFP

Government

Adjumani DLG, NFA, and OPM



Settlement Performance Snapshot

Kiryandongo

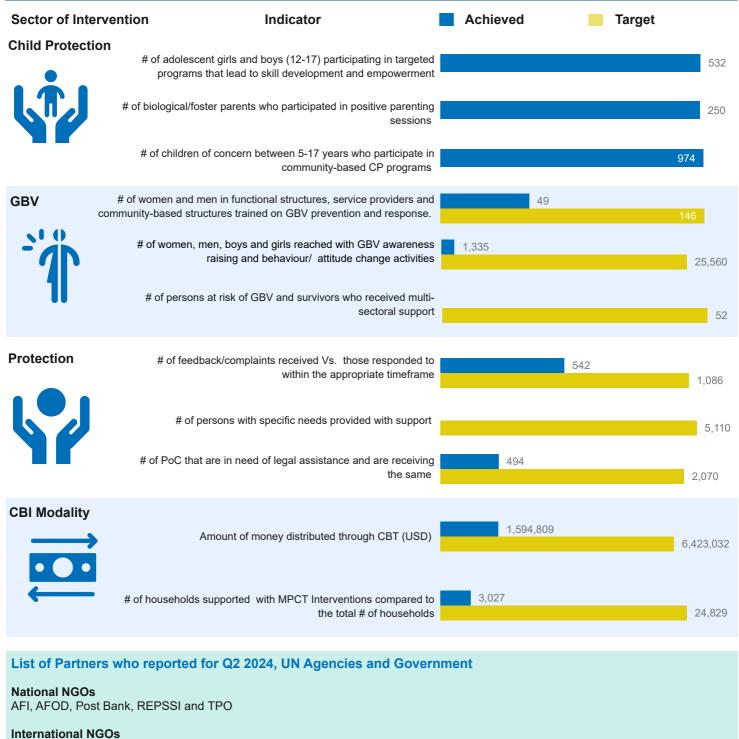
Quarter 2

2024

Population 23 03 03 Refugees and asylum-seekers **UN Agencies** Partners in Response Refugee Led Orgs **Government Partners** 111,764 # of refugees On average two performance indicators are 05 measured per sector against the annual 2024 24.829 # of households RRP targets are shown National NGOs International NGOs **Sector of Intervention** Indicator **Achieved Target Education** % children enrolled in Primary Teacher Pupil ratio (1:65) **Health & Nutrition** 0.10 Under 5 mortality rate Standard: < 1.5 Moderate acute malnutrition recovery rate 85 Standard: > 85 **WASH** # of litres per person per day % household latrine coverage **Energy & Environment** # of hectares of woodlots/plantations established # of HH supported with clean and/or energy efficient 1,279 technologies for cooking 58.972 # of refugees and asylum seekers receiving food **Food Security** assistance disaggregated by modality (Cash + In-kind) 111,764 ■Cash ■ In kind ●# of refugees Quantity of food provided (Metric Tonnes) 2,234 Livelihoods & Resilience 1,874 Acres of arable land accessed by refugees HH having received livelihood support # of men, women, boys and girls trained on financial literacy



Kiryandongo



ACF, AIRD, Airtel, DRC, ENABEL, FRC, IRC, LWF, SCI, SHA, TRI, and URCS

UN Agencies

UNHCR, FAO, and WFP

Government

Kiryandongo DLG, NFA, and OPM



Settlement Performance Snapshot

Palorinya

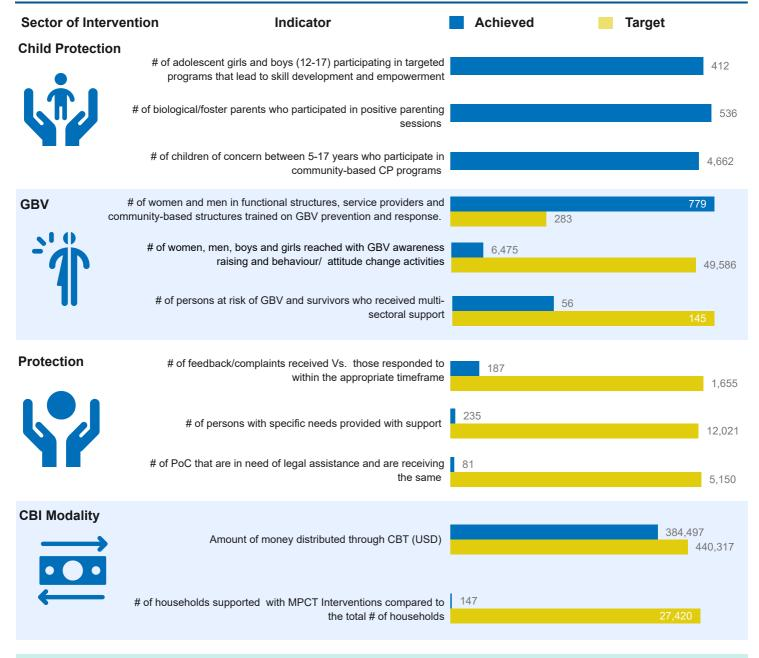
Quarter 2

2024

Population 03 25 03 愐 Refugees and asylum-seekers **Government Partners UN Agencies** Partners in Response Refugee Led Orgs 133,353 # of refugees On average two performance indicators are 04 15 27.420 measured per sector against the annual 2024 # of households RRP targets are shown National NGOs International NGOs **Sector of Intervention** Indicator **Achieved Target Education** 92 % children enrolled in Primary Teacher Pupil ratio (1:65) **Health & Nutrition** 0.05 Under 5 mortality rate Standard: < 1.5 Moderate acute malnutrition recovery rate Standard: > 85% **WASH** # of litres per person per day % household latrine coverage **Energy & Environment** # of hectares of woodlots/plantations established # of HH supported with clean and/or energy efficient 483 technologies for cooking 4 500 19,308 # of refugees and asylum seekers receiving food 99,515 **Food Security** assistance disaggregated by modality (Cash + In-kind) ■Cash ■ In kind ●# of refugees 3,462 Quantity of food provided (Metric Tonnes) 44,611 Livelihoods & Resilience 227 0 Acres of arable land accessed by refugees HH having received livelihood support # of men, women, boys and girls trained on financial literacy



Palorinya



List of Partners who reported for Q2 2024, UN Agencies and Government

National NGOs

AFOD, CEFORD, PALM Corps, and RICE-WN

International NGOs

ACF, AIRD, AyudaEA, Equity Bank, FCA, ForAfrika, HHA, IsraAID, JRS, LWF, MCCJ, MTI, URCS, WCC, and WCH

UN Agencies

UNFPA, UNHCR, and WFP

Government

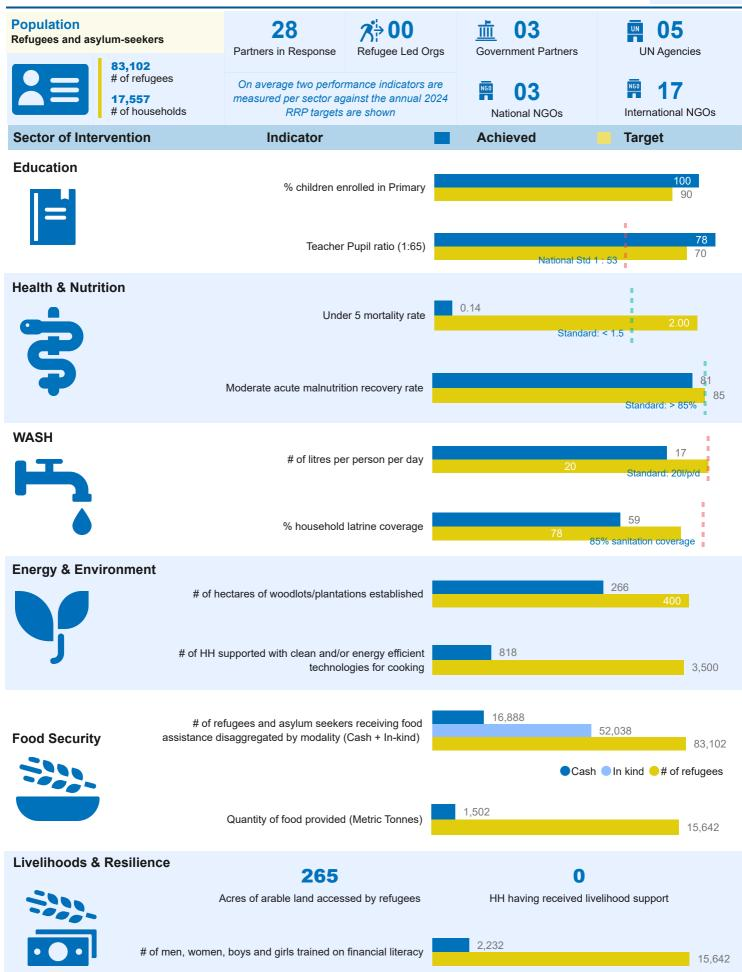
Obongi DLG, NFA, and OPM



Settlement Performance Snapshot

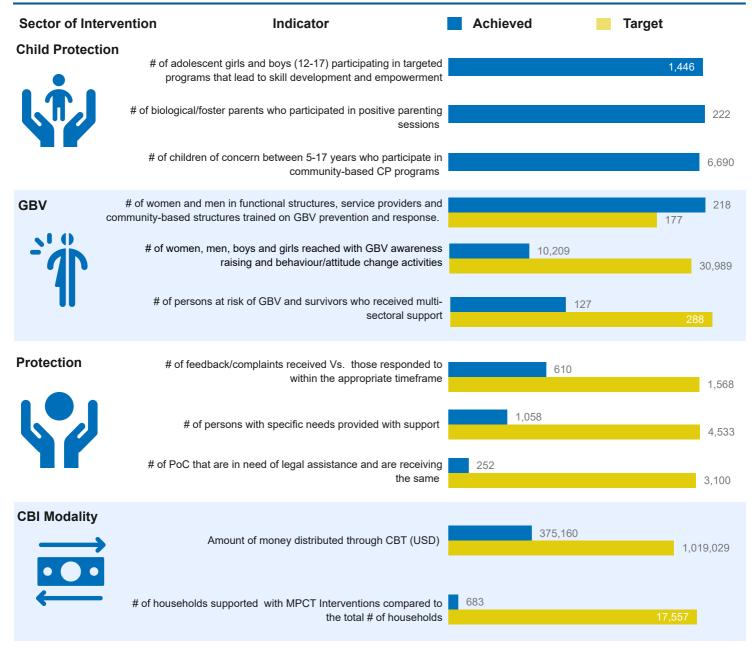
Palabek

Quarter 2 2024





Palabek



List of Partners who reported for Q2 2024, UN Agencies and Government

National NGOs

ACORD, MPK, ThriveGulu

International NGOs

ACF, AIRD, APPCO, AVSI, AWR, AyudaEA, CESVI, Equity bank, FH, FHA, FRC, GF, HI, IRC, LWF, SCI, and URCS

UN Agencies

UNFPA, UNHCR, UNOPS, UNWOMEN and WFP

Government

Lamwo DLG, NFA and OPM