Mixed Movements Monitoring

Mexico | September 2024

UNHCR

unicef 🚱

Background & Methodology

- The mixed movement monitoring survey in Mexico regularly collects and analyzes data to identify violations of rights and protection risks for refugees and migrants for the purpose of informing effective responses by UNHCR and its partners.
- During September 2024, 422 interviews were conducted consisting of 978 persons.
- Surveys were carried out in 13 locations across Mexico. The Northern region: Juarez, Matamoros, Mexicali, Monterrey, Nogales, Piedras Negras, Reynosa, Saltillo, Tijuana and Torreon. The Southern region: Suchiate and Tapachula.
- The results presented are indicative and should not be interpreted as representative of the total population of refugees and migrants in Mexico.

Highlight

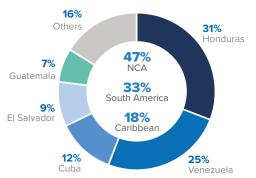
 An increasing number of interviewed persons name violence and persecution as reasons for leaving their countries of origin, reaching 80% this month. A great number of persons has signaled that they would face risks of violence or persecution if returned to their countries of origin, with 68% of the interviewed population stating that they fall in this category.

Demographics

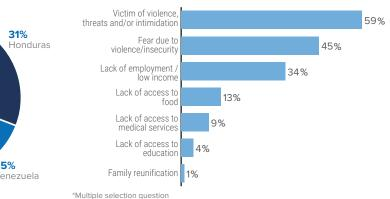


Country of Origin

Nationality



Reasons for leaving*



47% lone adults

Group composition

40% groups with children 24% groups with children under 5yrs

Risks upon return

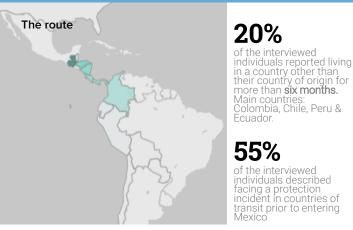


of the interviewed individuals expressed facing a risk upon return to their country of origin due to threats, extortion, and/or persecution.

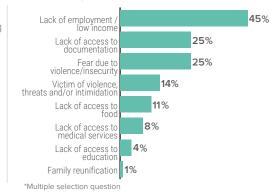
23%

of the interviewed individuals expressed facing a risk upon return to their country of origin due to general violence, and/or discrimination.

Journey & Incidents during transit



Reasons for leaving last country of residency*



Main protection incidents during transit







WFP

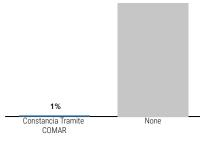
World Food

Programme

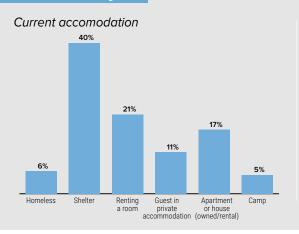
South

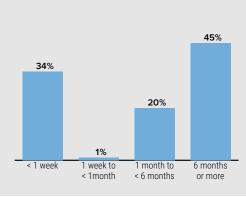
Personal Documentation Have applied for asylum (or intend to) In September 2024, COMAR 79% received 6,374 new asylum 28% applications, an increase No compared to the previous month, (5,432) and less than half the 54% number observed in September 2023 (12,399). 71% of these applications submitted during 72% September were made in 22% Yes Southern Mexico. Main nationalities in the South were Honduras (35%), Cuba (26%), Haiti (10%) and El Salvador (8%). ID Card Birth Valid Passport Certificate Passport Source: COMAR

Documentation obtained in Mexico 99%



Mexico City





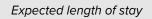
Current length of stay

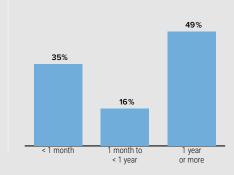
9%

Expired

1%

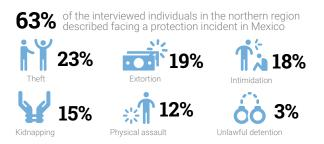
None



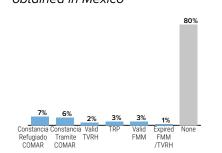


North

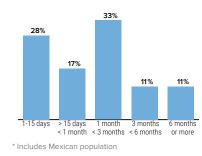
Main protection incidents within Mexico



Documentation obtained in Mexico



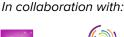
CBP One - waiting time for appointment*



Access all our mixed movements monitoring publications here Feedback: mexmeim@unhcr.org













Save the Children MÉXICO

Note: The World Food Programme (WFP) does not have field operations in Mexico. All data and information collected in this country is managed by the WFP Regional Office for Latin America and the Caribbean, based in Panama City, and are part of the regional initiative for Mixed Movements Monitoring in the Americas.