



5.7M

Refugees and asylum seekers

5.2M Refugees

467K **Asylum seekers**

7→ 19.0M
Internally Displaced Persons 17.9M | 1.2M Conflict Natural/Other

128K Refugee returnees in 2025

Sudan Situation

3.0M **Sudanese** Refugees



11.3M^{*}

Internally Displaced in Sudan

842K

Refugees hosted in Sudan

62K

944K

3.9M**

in Somalia

44K

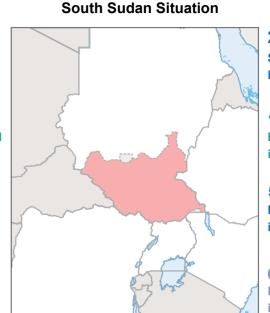
Somalia

76

in 2025

Somali Refugees

Refugee returnees in 2025



2.3M

South Sudanese Refugees

1.8M

Internally Displaced in South Sudan

552K

Refugees hosted in South Sudan

63K

Refugee returnees in 2025

Ethiopia Situation

162K

in Ethiopia

Ethiopian Refugees

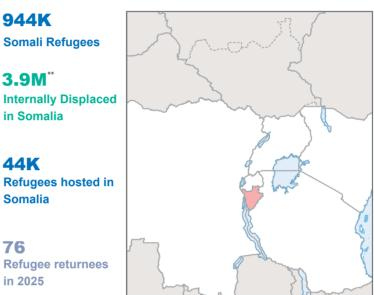
1.9M*** **Internally Displaced**

1.1M Refugees hosted in **Ethiopia**

2K Refugee returnees in 2025

Somalia Situation

Burundi Situation



321K

Burundi Refugees

92K

Internally Displaced in Burundi

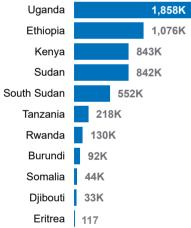
92K****

Refugees hosted in **Burundi**

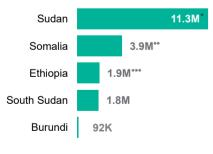
178

Refugee returnees in 2025

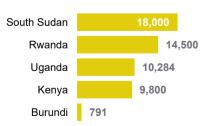
Refugees and Asylum seekers by CoA




Total IDPS by host country



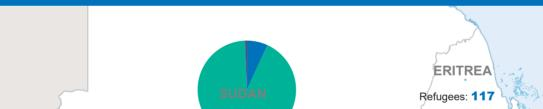
Stateless Persons by host country

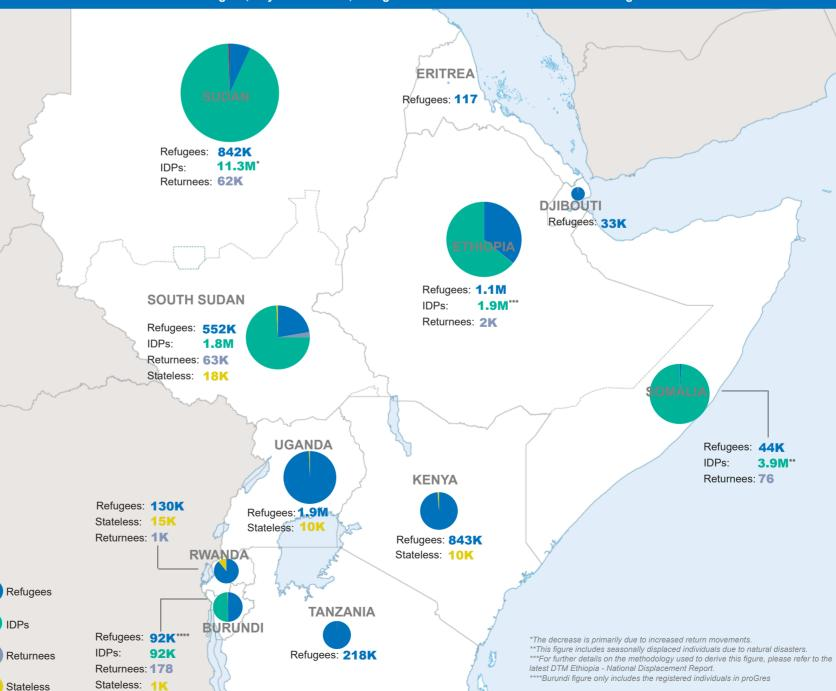


Refugee Returnees in 2025



Total Refugees, Asylum- Seekers, Refugees Returnees and IDPs in the EHAGL Region





Printing date: 24 April 2025 Sources: UNHCR, Governments, IOM, UNCS Feedback: DIMAEHAGL@unhcr.org

The boundaries and names shown and the designations used on this map do not imply official endorsement or acceptance by the United Nations.