## Uganda Country Refugee Response Plan (UCRRP) Critical Indicator Tracking Matrix - Nyumanzi Reception Centre

As of 25/04/2025 - 01/05/2025

**New arrivals** 

7,538

Arrivals since Jan 2025



400

Arrivals in the last reporting week

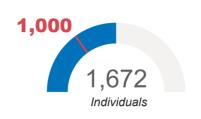
**Occupancy** 

167%

The center is operating over capacity, accomodating a population of

1,672 compared to its capacity of

1,000 individuals





Sector	Indicator	Indicator Description / Standard	Target / Standard	Current status	What is being done - Comments	Status
Food	Food (Kilocalories/Person/Day)	2,100 kilo calories - The 2,100 kilocalories per person per day standard ensures basic energy and nutritional needs are met, typically provided through three balanced meals within the centres.	2,100	2,100	New arrivals at this reception centre are receiving 3 hot meals a day.	•
Health	% Of Arrivals Medically Screened	100 per cent	100	100	All individuals screened prior to registration. No outbreak detected.	•
	Crude Mortality Rate	1 death/10000/day	1	0	No death was reported during the week.	
	Measles Vaccine Coverage Rate	100 per cent	95	100	147 children were vaccinated against measles. There are adequate vaccines, vaccine supplies and commodities available.	•
	Skilled Birth Attendance	100 per cent	100	0	No delivery was registered.	•
	Under Five Mortality Rate	2 deaths/10000/day	2	0	No death was reported during the week.	•
Nutrition	Global Acute Malnutrition	< 10%	10	18	6(4  moderate  & 2  severe) children were malnourished out of the 44 children screened for malnutrition.	•
	Severe Acute Malnutrition Rate	< 2%	2	5	2 children found to be severely malnourished out of the 44 children screened.	•
Protection	% Of Persons Individually Registered	100 per cent of the new arrivals should be registered in ProGres V4	100	0	Registration was put on hold at Nyumanzi because of insufficient staffing capacity so the registration is done at Kiryandongo and Palorinya RC.	•
Shelter	Accomodation Space	3.5 SQM/person (Has holding capacity of 1,000 individuals)	1,000	1,672	The transit centre is at 167% operating capacity.	•
WASH	Bathing Facilities	One facility per 50 people	33	64	No gap	
	Health Promoters Per Refugees	One for 500	3	6	No gap	•
	Latrine Coverage	One latrine stance for 20 persons	84	73	There's a gap of 11 latrine stances.	•
	Water Coverage	Min of 15 litres/person/day	15	22	No gap	

Indicates that there's a gap

Author: UNHCR Representation in Uganda

## Uganda Country Refugee Response Plan (UCRRP) Critical Indicator Tracking Matrix - Nyakabande Transit Centre

As of 25/04/2025 - 01/05/2025

**New arrivals** 

38,737

Arrivals since Jan 2025



1,682

Arrivals in the last reporting week

Occupancy

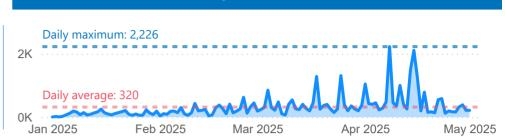
**501%** 

The center is operating over capacity, accomodating a population of

**7,116** compared to its capacity of

1,420 individuals





**Daily new arrivals** 

	Sector	Indicator	Indicator Description / Standard	Target / Standard	Current status	What is being done - Comments	Status
	Food	Food (Kilocalories/Person/Day)	2,100 kilo calories - The 2,100 kilocalories per person per day standard ensures basic energy and nutritional needs are met, typically provided through three balanced meals within the centres.	2,100	2,100	New arrivals at this transit centre are receiving 3 hot meals a day.	•
\$	Health	% Of Arrivals Medically Screened	100 per cent	100	100	All individuals screened prior to registration. No disease outbreak was reported.	•
		Crude Mortality Rate	1 death/10000/day	1	0.20	One death of a child under 5 years was reported. This is within the recommend threshold of <0.75 deaths/10,000 per day.	•
		Measles Vaccine Coverage Rate	100 per cent	95	100	463 children were vaccinated against measles. There are adequate vaccines, vaccine supplies and commodities available.	•
		Skilled Birth Attendance	100 per cent	100	100	3 emergency deliveries were conducted with the help of skilled health workers.	
		Under Five Mortality Rate	2 deaths/10000/day	2	0.54	1 death was registered among children under 5 years during the week.	
Ø	Nutrition	Global Acute Malnutrition	< 10%	10	7	18 children (16 moderate and 2severe) were found to be malnourished out of 257 children assessed for malnutrition. This is within the recommended standard of less than 10%.	•
		Severe Acute Malnutrition Rate	< 2%	2	1	2 children were found to be severely malnourished out of 257 children screened. This is within the required threshold of < 2%.	•
	Protection	% Of Persons Individually Registered	100 per cent of the new arrivals should be registered in ProGres V4	100	60	Registration activities are gaining momentum despite the ongoing influx of arrivals.	•
Î	Shelter	Accomodation Space	3.5 SQM/person (Has holding capacity of 1,420 individuals)	1,420	7,116	The transit centre is at 501% occupancy capacity.	•
H	WASH	Bathing Facilities	One facility per 50 people	142	23	There's a gap of 119 bathing facilities.	
•		Health Promoters Per Refugees	One for 500	14	7	There's a gap of 7 hygiene promoters.	•
		Latrine Coverage	One latrine stance for 20 persons	356	95	There's a gap of 261 latrine stances.	
		Water Coverage	Min of 15 litres/person/day	15	7	There's a gap of 56,928 litres of water.	•



## Uganda Country Refugee Response Plan (UCRRP) Critical Indicator Tracking Matrix - Matanda Transit Centre

New arrivals

Occupancy

Daily new arrivals

15,641

Arrivals since Jan 2025



978

Arrivals in the last reporting week

The

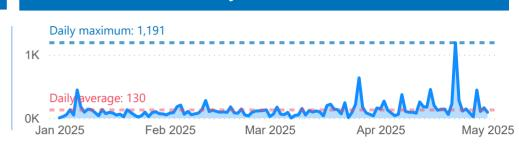
The center is operating over capacity, accomodating a population of

515%

4,632 compared to its capacity of

900 individuals





	Sector	Indicator	Indicator Description / Standard	Target / Standard	Current status	What is being done - Comments	Status
****	Food	Food (Kilocalories/Person/Day)	2,100 kilo calories - The 2,100 kilocalories per person per day standard ensures basic energy and nutritional needs are met, typically provided through three balanced meals within the centres.	2,100	2,100	New arrivals at this transit centre are receiving 3 hot meals a day.	•
\$	Health	% Of Arrivals Medically Screened	100 per cent	100	100	All individuals screened prior to registration. Measles outbreak is being responded to by the health workers. 30 cases have so far been detetced and treated.	•
		Crude Mortality Rate	1 death/10000/day	1	0.30	1 death was reported during the week.	
		Measles Vaccine Coverage Rate	100 per cent	95	100	207 children were vaccinated against measles. There are adequate vaccines, vaccine supplies and commodities available.	•
		Skilled Birth Attendance	100 per cent	100	100	2 delivery were registered with assistance of skilled health workers	
		Under Five Mortality Rate	2 deaths/10000/day	2	0	No death of children under 5 years was reported during the week.	
Ö	Nutrition	Global Acute Malnutrition	< 10%	10	7	9 (8 moderate & 1 severe) children were found to be malnourished from the 129 children screened.	•
		Severe Acute Malnutrition Rate	< 2%	2	2	5 children were found to be severely malnourished among the 129 children screened.	•
	Protection	% Of Persons Individually Registered	100 per cent of the new arrivals should be registered in ProGres V4	100	22	Registration activities are gradually gaining momentum despite the ongoing influx of arrivals.	•
Î	Shelter	Accomodation Space	3.5 SQM/person (Has holding capacity of 900 individuals)	900	4,632	The transit centre is at 515% occupancy capacity.	•
H	WASH	Bathing Facilities	One facility per 50 people	93	25	There is a gap of 68 bathing facilities.	
•		Health Promoters Per Refugees	One for 500	9	2	There's a gap of 7 hygiene promoters.	•
		Latrine Coverage	One latrine stance for 20 persons	232	25	There is a gap of 207 latrine stances.	•
		Water Coverage	Min of 15 litres/person/day	15	9	There's a gap of 11,424 litres of water.	

Indicates that there's a gap

## Uganda Country Refugee Response Plan (UCRRP) Critical Indicator Tracking Matrix - **Kiryandongo Reception Centre**

As of 25/04/2025 - 01/05/2025

#### **New arrivals**

10,658

Arrivals since Jan 2025



238

Arrivals in the last reporting week

Occupancy

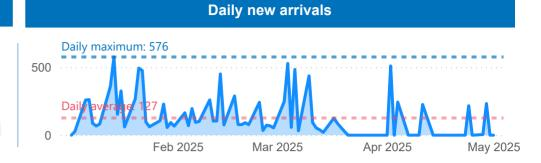
181%

The center is operating over capacity, accomodating a population of

**942** compared to its capacity of

**521** individuals





Sector	Indicator	Indicator Description / Standard	Target / Standard	Current Status	What is being done - Comments	Status
Food	Food (Kilocalories/Person/Day)	2,100 kilo calories - The 2,100 kilocalories per person per day standard ensures basic energy and nutritional needs are met, typically provided through three balanced meals within the centres.	2,100	2100	New arrivals at this reception centre are receiving 3 hot meals a day.	•
Health	% Of Arrivals Medically Screened	100 per cent	100	NA	The new arrivals are already screened at the Nyumanzi reception centre transit centre hence highlighting them as NA (Not Applicable)	
	Crude Mortality Rate	1 death/10000/day	1	NA	The new arrivals are already screened at the Nyumanzi reception centre transit centre hence highlighting them as NA (Not Applicable)	
	Measles Vaccine Coverage Rate	100 per cent	95	NA	The new arrivals are already screened at the Nyumanzi reception centre transit centre hence highlighting them as NA (Not Applicable)	
	Skilled Birth Attendance	100 per cent	100	NA	The new arrivals are already screened at the Nyumanzi reception centre transit centre hence highlighting them as NA (Not Applicable)	
	Under Five Mortality Rate	2 deaths/10000/day	2	NA	The new arrivals are already screened at the Nyumanzi reception centre transit centre hence highlighting them as NA (Not Applicable)	
Nutrition	Global Acute Malnutrition	< 10%	10	NA	The new arrivals are already screened at the Nyumanzi reception centre transit centre hence highlighting them as NA (Not Applicable)	
	Severe Acute Malnutrition Rate	< 2%	2	NA	The new arrivals are already screened at the Nyumanzi reception centre transit centre hence highlighting them as NA (Not Applicable)	
Protection	% Of Persons Individually Registered	100 per cent of the new arrivals should be registered in ProGres V4	100	37	Registration activities are progressing smoothly with minimal gaps.	•
Shelter	Accomodation Space	3.5 SQM/person (Has holding capacity of 521 individuals)	521	942	The transit centre is at 181% occupancy capacity.	•
WASH	Bathing Facilities	One facility per 50 people	19	33	No gap	
	Health Promoters Per Refugees	One for 500	2 :	2	No gap	•
	Latrine Coverage	One latrine stance for 20 persons	47	26	There's a gap of 21 latrine stances.	
	Water Coverage	Min of 15 litres/person/day	15	42	No gap	

Indicates that there's a gap

## Uganda Country Refugee Response Plan (UCRRP) Critical Indicator Tracking Matrix - Lokung Collection Point

As of 25/04/2025 - 01/05/2025

**New arrivals** 

4,982

Arrivals since Jan 2025



195

Arrivals in the last reporting week

**Occupancy** 

160%

The center is operating over capacity, accomodating a population of

**690** compared to its capacity of

430 individuals





Sector	Indicator	Indicator Description / Standard	Target / Standard	Current status	What is being done - Comments	Status
Food	Food (Kilocalories/Person/Day)	2,100 kilo calories - The 2,100 kilocalories per person per day standard ensures basic energy and nutritional needs are met, typically provided through three balanced meals within the centres.	2,100	2,100	New arrivals at this reception centre are receiving 3 hot meals a day.	•
Health	% Of Arrivals Medically Screened	100 per cent	100	100	All individuals screened prior to registration. No outbreak detected.	•
	Crude Mortality Rate	1 death/10000/day	1	0	No death was reported during the week.	
	Measles Vaccine Coverage Rate	100 per cent	95	100	106 children were vaccinated against measles. There are adequate vaccines, vaccine supplies and commodities available.	•
	Skilled Birth Attendance	100 per cent	100	0	No delivery was registered.	
	Under Five Mortality Rate	2 deaths/10000/day	2	0	No death was reported during the week.	
Nutrition	Global Acute Malnutrition	< 10%	10	6	3 children were identified malnourished (2 moderate and 1 severe) out of the 54 children screened for malnutrition. GAM rate is within the recommended <10%	•
	Severe Acute Malnutrition Rate	< 2%	2	2	1 child was found to be severely malnourished out of the 54 children screened for malnutirtion.	•
Protection	% Of Persons Individually Registered	100 per cent of the new arrivals should be registered in ProGres V4	100	71	Registration activities are progressing smoothly.	•
Shelter	Accomodation Space	3.5 SQM/person (Has holding capacity of 430 individuals)	430	690	The transit centre is at 160% occupancy capacity.	•
WASH	Bathing Facilities	One facility per 50 people	14	112	No gap	
	Health Promoters Per Refugees	One for 500	1	4	No gap	•
	Latrine Coverage	One latrine stance for 20 persons	34	89	No gap	
	Water Coverage	Min of 15 litres/person/day	15	159	No gap	•

Indicates that there's a gap

Author: UNHCR Representation in Uganda

# Uganda Country Refugee Response Plan (UCRRP) Critical Indicator Tracking Matrix - **Bubukwanga Transit Centre**

#### **New arrivals**

1,477

Arrivals since Jan 2025



93

Arrivals in the last reporting week

### Occupancy

41%

The center is operating within capacity, accomodating a population of

**267** compared to its capacity of

650 individuals





Sector	Indicator	Indicator Description / Standard	Target / Standard	Current status	What is being done - Comments	Status
Food	Food (Kilocalories/Person/Day)	2,100 kilo calories - The 2,100 kilocalories per person per day standard ensures basic energy and nutritional needs are met, typically provided through three balanced meals within the centres.	2,100	2,100	New arrivals at this reception centre are receiving 3 hot meals a day.	•
Health	% Of Arrivals Medically Screened	100 per cent	100	100	All individuals screened prior to registration. No outbreak detected.	•
	Crude Mortality Rate	1 death/10000/day	1	0	No death was reported during the week.	
	Measles Vaccine Coverage Rate	100 per cent	95	100	30 children were vaccinated against measles. There are adequate vaccines, vaccine supplies and commodities available.	•
	Skilled Birth Attendance	100 per cent	100	0	No delivery was conducted during the week.	
	Under Five Mortality Rate	2 deaths/10000/day	2	0	No death was reported during the week.	•
Nutrition	Global Acute Malnutrition	< 10%	10	0	No child was found to be malnourished from the 11 children screened.	•
	Severe Acute Malnutrition Rate	< 2%	2	0	No child was found to be severely malnourished among the 11 children screened.	•
Protection	% Of Persons Individually Registered	100 per cent of the new arrivals should be registered in ProGres V4	100	29	Registration actvities are progressing smoothly.	•
Shelter	Accomodation Space	3.5 SQM/person (Has holding capacity of 650 individuals)	650	267	The transit centre is within capacity.	•
WASH	Bathing Facilities	One facility per 50 people	5	25	No gap	
	Health Promoters Per Refugees	One for 500	1	4	No gap	•
	Latrine Coverage	One latrine stance for 20 persons	13	25	No gap	
	Water Coverage	Min of 15 litres/person/day	15	101	No gap	

Indicates that there's a gap

## Uganda Country Refugee Response Plan (UCRRP) Critical Indicator Tracking Matrix - Kabazana Reception Centre

As of 25/04/2025 - 01/05/2025

#### **New arrivals**

45,358

Arrivals since Jan 2025



3,620

Arrivals in the last reporting week

Occupancy

**533%** 

The center is operating over capacity, accomodating a population of

**8,002** compared to its capacity of

1,500 individuals





	Sector	Indicator	Indicator Description / Standard	Target / Standard	Current Status	What is being done - Comments	Status
****	Food	Food (Kilocalories/Person/Day)	2,100 kilo calories - The 2,100 kilocalories per person per day standard ensures basic energy and nutritional needs are met, typically provided through three balanced meals within the centres.	2,100	2100	New arrivals at this reception centre are receiving 3 hot meals a day.	•
\$	Health	% Of Arrivals Medically Screened	100 per cent	100	NA	The new arrivals are already screened at the Nyakabande transit centre hence no numbers highlighting them as NA (Not Applicable)	
		Crude Mortality Rate	1 death/10000/day	1	NA	The new arrivals are already screened at the Nyakabande transit centre hence no numbers highlighting them as NA (Not Applicable)	
		Measles Vaccine Coverage Rate	100 per cent	95	NA	The new arrivals are already screened at the Nyakabande transit centre hence no numbers highlighting them as NA (Not Applicable)	
		Skilled Birth Attendance	100 per cent	100	NA	The new arrivals are already screened at the Nyakabande transit centre hence no numbers highlighting them as NA (Not Applicable)	
		Under Five Mortality Rate	2 deaths/10000/day	2	NA	The new arrivals are already screened at the Nyakabande transit centre hence no numbers highlighting them as NA (Not Applicable)	
Ø	Nutrition	Global Acute Malnutrition	< 10%	10	NA	The new arrivals are already screened at the Nyakabande transit centre hence no numbers highlighting them as NA (Not Applicable)	
		Severe Acute Malnutrition Rate	< 2%	2	NA	The new arrivals are already screened at the Nyakabande transit centre hence no numbers highlighting them as NA (Not Applicable)	
<b>W</b>	Protection	% Of Persons Individually Registered	100 per cent of the new arrivals should be registered in ProGres V4	100	100	Arrivals relocated to Kabazana have already been registered.	•
Î	Shelter	Accomodation Space	3.5 SQM/person (Has holding capacity of 1,500 individuals)	1,500	8002	The transit centre is at 533% occupancy capacity.	•
H	WASH	Bathing Facilities	One facility per 50 people	160	62	There's a gap of 98 bathing facilities.	
•		Health Promoters Per Refugees	One for 500	16	201	No gap	•
		Latrine Coverage	One latrine stance for 20 persons	400	36	There's a gap of 364 latrine stances.	
		Water Coverage	Min of 15 litres/person/day	15	24	No gap	

Indicates that there's a gap

## Uganda Country Refugee Response Plan (UCRRP) Critical Indicator Tracking Matrix - Kagoma Reception Centre

As of 25/04/2025 - 01/05/2025

#### **New arrivals**

3,646

Arrivals since Jan 2025



20

Arrivals in the last reporting week

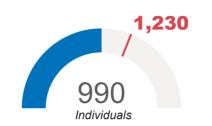
Occupancy

The center is operating within capacity, accomodating a population of

990 compared to its capacity of

80%

1,230 individuals





Sector	Indicator	Indicator Description / Standard	Target / Standard	Current status	What is being done - Comments	Status
Food	Food (Kilocalories/Person/Day)	2,100 kilo calories - The 2,100 kilocalories per person per day standard ensures basic energy and nutritional needs are met, typically provided through three balanced meals within the centres.	2,100	2100	New arrivals at this reception centre are receiving 3 hot meals a day.	•
Health	% Of Arrivals Medically Screened	100 per cent	100	NA	The new arrivals are already screened at the Sebagoro transit centre hence highlighting them as NA (Not Applicable)	
	Crude Mortality Rate	1 death/10000/day	1	NA	The new arrivals are already screened at the Sebagoro transit centre hence highlighting them as NA (Not Applicable)	
	Measles Vaccine Coverage Rate	100 per cent	95	NA	The new arrivals are already screened at the Sebagoro transit centre hence highlighting them as NA (Not Applicable)	
	Skilled Birth Attendance	100 per cent	100	NA	The new arrivals are already screened at the Sebagoro transit centre hence highlighting them as NA (Not Applicable)	
	Under Five Mortality Rate	2 deaths/10000/day	2	NA	The new arrivals are already screened at the Sebagoro transit centre hence highlighting them as NA (Not Applicable)	
Nutrition	Global Acute Malnutrition	< 10%	10	NA	The new arrivals are already screened at the Sebagoro transit centre hence highlighting them as NA (Not Applicable)	
	Severe Acute Malnutrition Rate	< 2%	2	NA	The new arrivals are already screened at the Sebagoro transit centre hence highlighting them as NA (Not Applicable)	
Protection	% Of Persons Individually Registered	100 per cent of the new arrivals should be registered in ProGres V4	100	26	Registration activities are progressing smoothly.	•
Shelter	Accomodation Space	3.5 SQM/person (Has holding capacity of 1,230 individuals)	1,230	990	The transit centre is within capacity.	•
WASH	Bathing Facilities	One facility per 50 people	20	29	No gap	
	Health Promoters Per Refugees	One for 500	2	4	No gap	•
	Latrine Coverage	One latrine stance for 20 persons	50	54	No gap	
	Water Coverage	Min of 15 litres/person/day	15	40	No gap	

Indicates that there's a gap