

SPAIN SEA AND LAND ARRIVALS

1 Jan - 30 Apr 2025

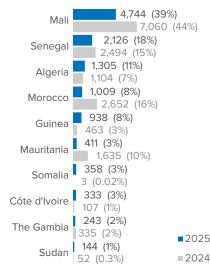
Arrivals in Spain





Arrivals in Spain include two different routes, the Western Mediterranean and the Northwest African Maritime route.

Most common nationalities of arrivals (Jan-Mar)



FRANCE ITALY 25 000 Mediterranea Western Mediterranean Sed 10,000 PORTU Balearic SPAIN Islands 500 Km 3.662 Atlantic Ocean Ceuta • Melilla Northwest African maritime 0' ROC С IBYA Canary Islands (Spain) 0 00 ALGERIA 10,538 Western ahara MAURITAN Α MALT NIGER SENEGA HE GAMBIA e by the United Nations and the nolv officia

Most common nationalities of arrivals: Western Mediterranean (Jan - Mar 2025)

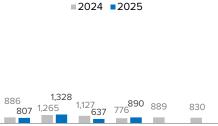
0

Algeria 1,304 (49%) Morocco 457 (17%) Somalia 241 (9%) Mali 234 (9%) Guinea 142 (5%) Sudan 64 (2%) Burkina Faso 36 (1%) Syrian Arab Rep. 23 (1%) Côte d'Ivoire 18 (1%) Bangladesh 18 (1%)

Most common nationalities of arrivals:

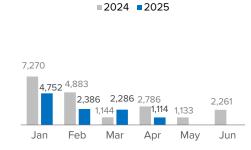
N.W. African Maritime (Jan - Mar 2025)

Arrivals trend by month: Western Mediterranean



Jan Feb Mar Apr May Jun

Arrivals trend by month: N.W. African Maritime



Northwest African Maritime

Western Mediterranean

The Western Mediterranean route includes arrivals in mainland Spain, Balearic Islands,

6

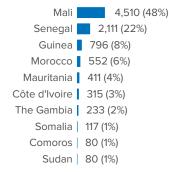
Sea and land

Ceuta and Melilla.

arrivals



The Northwest African maritime route includes arrivals in the Canary Islands.



Source: UNHCR estimates from data collected in the field and from data published by Ministry of Interior. Nationalities: Frontex public data.