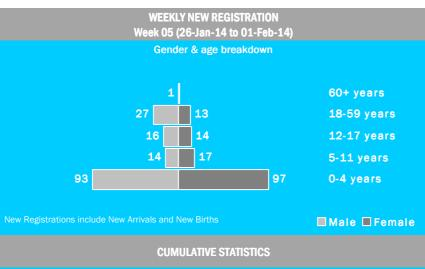
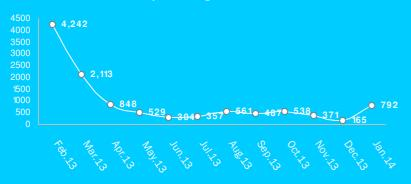
POPULATION STATISTICS AS OF 01-Feb-14 Yida

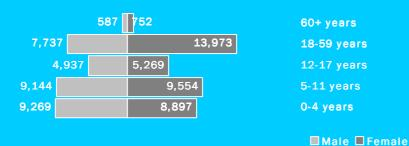




Monthly New Registration Trends



Cumulative Gender & age breakdown



Gender & age breakdown by standard sectoral categories

Luudation					
Age Group	М	F	Total		
3-5 years	5,401	5,303	10,704		
6-13 years	9,360	9,759	19,119		
14-17 years	3,060	3,307	6,367		

Age Group	М	F	Total
0-5 months	459	473	932
6-23 months	1,735	1,667	3,402
24-35 months	1,543	1,567	3,110
36-59 months	5,532	5,190	10,722
<1 years	1,421	1,412	2,833
1-4 years	7,848	7,485	15,333
5-14 years	11,928	12,463	24,391
15-49 years	9,316	15,585	24,901
50+ years	1,161	1,500	2,661

Weekly New Registration Trends 400 300 200 100 0 124 0 107 0 107 0 107 0 107 0 107 New Registrations include New Arrivals and New Births

Weekly registration (26-Jan-14 to 01-Feb-14)

TOTAL NEW REGISTRATION: 292 Newly registered HH: 43

Including

New birth: 171 (59%)Minor: 251 (86%)Female: 142 (49%)

- Unaccompanied and separated children: 4

- Women at risk: 1

* All individuals with specific needs have been referred to concerned partners

* An individual may have more than one specific needs

INACTIVE/CLOSURE AND REACTIVATION:

Died: 5

- Inactivation: 348 - Reactivation: 26 - Rejection: 3

Transfer IN: Transfer OUT:

Ajuong Thok - 383

Juba - 1

Cumulative statistics and trends

TOTAL POPULATION REGISTERED TO DATE:

- 70.119 individuals

- 16,129 households

-Female headed households: 9,709(60%)

Cumulative statistics

From 01-Jan-14 To 01-Feb-14 New Registered Refugees: 615

New Births: 177

Transfer IN: Transfer OUT:
Ajuong Thok - 3 NYEEL - 236
Juba - 6 Ajuong Thok - 4452

NYEEL - 0 Juba - 6

CONTACT DETAILS

For specific data request, kindly contact

Juba Information Management Officer

tornieri@unhcr.org

Juba Associate Registration Officer

oot@unhcr.org

Unity Database Administrator tawanda@unhcr.org