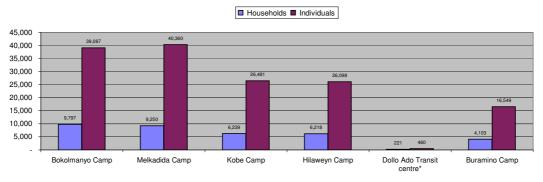


Dollo Ado Population Statistical Report

As of 07 Apri 2012

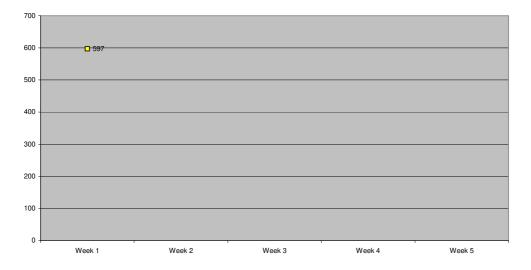
Figure 1.1 - Total Refugee Population in Dollo Ado



Fable 1.1 - Total Refugee Population in Dollo Ado								
	As of 31	As of 31 Dec 2010		As of 31 Dec 2011		t Total		
Site/Camp	Households	Individuals	Households	Individuals	Households	Individuals		
Bokolmanyo Camp	3,988	14,988	9,624	38,501	9,797	39,087		
Melkadida Camp	6,452	25,491	10,024	40,696	9,250	40,360		
Kobe Camp	n/a	n/a	5,946	26,033	6,239	26,481		
Hilaweyn Camp	n/a	n/a	6,119	25,747	6,218	26,098		
Buramino Camp	n/a	n/a	911	4,045	4,103	16,549		
Camp Sub-Total	10,440	40,479	32,624	135,022	35,607	148,575		
Dollo Ado Transit centre*	n/a	n/a	1,902	7,284	221	460		
Temporary Locations Sub-Total	n/a	n/a	n/a	n/a	221	460		
GRAND TOTAL ALL LOCATIONS	10,440	40,479	34,526	142,306	35,828	149,035		

^{*} Individuals currently in the Transit Centre. All new arrivals are registered at the Transit Centre and are subsequently relocated to the camps.

Figure 1.2 - New Arrivals at Reception Centre During Current Month (Weekly)



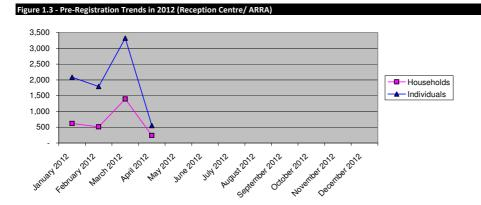


Newly Arrived Pre-registered hy ARRA *	Table 1.2 - Daily New Arrivals	and Pre-registrat	tion by ARRA at	the Reception Centre
Date Individuals by ARRA * Sun 01 Apr 12 146 132 Tue 03 Apr 12 165 154 Wed 04 Apr 12 45 42 Thu 05 Apr 12 37 31 Fri 06 Apr 12 103 95 Sat 07 Apr 12 101 101 Sun 08 Apr 12 101 101 Mon 09 Apr 12 101 101 Wed 11 Apr 12 101 101 Thu 12 Apr 12 101 101 Wed 11 Apr 12 101 101 Thu 12 Apr 12 101 101 Sat 14 Apr 12 101 101 Wed 18 Apr 12 101 101 Thu 19 Apr 12 101 101 Sat 21 Apr 12 101 101 Sat 22 Apr 12 101 101 <td< th=""><th>,</th><th></th><th>•</th><th>·</th></td<>	,		•	·
Sun 01 Apr 12 Mon 02 Apr 12 146 132 Tue 03 Apr 12 165 154 Wed 04 Apr 12 45 42 Thu 05 Apr 12 103 95 Sat 07 Apr 12 101 Sun 08 Apr 12 Mon 09 Apr 12 Tue 10 Apr 12 Wed 11 Apr 12 Thu 12 Apr 12 Fri 13 Apr 12 Sat 14 Apr 12 Sun 15 Apr 12 Wed 18 Apr 12 Tue 17 Apr 12 Wed 18 Apr 12 Thu 19 Apr 12 Thu 19 Apr 12 Thu 19 Apr 12 Thu 19 Apr 12 Thu 25 Sat 24 Apr 12 Sun 25 Apr 12 Mon 23 Apr 12 Tue 24 Apr 12 Tue 24 Apr 12 Tue 24 Apr 12 Tue 24 Apr 12 Tue 25 Apr 12 Tue 26 Apr 12 Thu 27 Apr 12 Sat 28 Apr 12 Sat 28 Apr 12 Sat 28 Apr 12 Sun 29 Apr 12			_	
Mon 02 Apr 12 146 132 Tue 03 Apr 12 165 154 Wed 04 Apr 12 45 42 Thu 05 Apr 12 37 31 Fri 06 Apr 12 103 95 Sat 07 Apr 12 101 101 Sun 08 Apr 12 101 101 Sun 08 Apr 12 101 101 Mon 09 Apr 12 101 101 Tue 10 Apr 12 101 101 Wed 11 Apr 12 101 101 Sat 14 Apr 12 101 101 Thu 12 Apr 12 101 101 Fri 13 Apr 12 101 101 Sat 14 Apr 12 101 101 Mon 16 Apr 12 101 101 Tue 17 Apr 12 101 101 Wed 18 Apr 12 101 101 Thu 19 Apr 12 101 Fri 20 Apr 12 101 Sat 21 Apr 12 101 Sat 21 Apr 12 101 Wed 25 Apr 12 101 Tue 24 Apr 12 101 Tue 24 Apr 12 101 Fri 27 Apr 12 101 Fri 27 Apr 12 101 Sat 28 Apr 12 101 Fri 27 Apr 12 101 Sat 28 Apr 12		Individuals	by ARRA *	
Tue 03 Apr 12 165 154 Wed 04 Apr 12 45 42 Thu 05 Apr 12 37 31 Fri 06 Apr 12 103 95 Sat 07 Apr 12 101 101 Sun 08 Apr 12 Mon 09 Apr 12 Tue 10 Apr 12 Wed 11 Apr 12 Fri 13 Apr 12 Sat 14 Apr 12 Sun 15 Apr 12 Mon 16 Apr 12 Tue 17 Apr 12 Tue 17 Apr 12 Thu 19 Apr 12 Thu 19 Apr 12 Thu 19 Apr 12 Thu 25 Apr 12 Thu 19 Apr 12 Thu 19 Apr 12 Thu 19 Apr 12 Fri 20 Apr 12 Sat 24 Apr 12 Sat 25 Apr 12 Tue 24 Apr 12 Tue 24 Apr 12 Tue 25 Apr 12 Tue 26 Apr 12 Tue 27 Apr 12 Tue 28 Apr 12 Tue 28 Apr 12 Tue 29 Apr 12 Tue 29 Apr 12 Tue 26 Apr 12 Thu 29 Apr 12 Sat 28 Apr 12 Sat 28 Apr 12 Sun 29 Apr 12	•			**
Wed 04 Apr 12				
Thu 05 Apr 12 37 31 Fri 06 Apr 12 103 95 Sat 07 Apr 12 101 101 Sun 08 Apr 12 Mon 09 Apr 12 Tue 10 Apr 12 Wed 11 Apr 12 Thu 12 Apr 12 Fri 13 Apr 12 Sun 15 Apr 12 Won 16 Apr 12 Tue 17 Apr 12 Thu 19 Apr 12 Thu 19 Apr 12 Thu 19 Apr 12 Thu 19 Apr 12 Fri 20 Apr 12 Thu 19 Apr 12 Fri 20 Apr 12 Sun 22 Apr 12 Mon 23 Apr 12 Tue 24 Apr 12 Tue 26 Apr 12 Thu 26 Apr 12 Fri 27 Apr 12 Sat 28 Apr 12 Sat 29 Apr 12				
Fri 06 Apr 12 103 95 Sat 07 Apr 12 101 101 Sun 08 Apr 12 Mon 09 Apr 12 Tue 10 Apr 12 Wed 11 Apr 12 Thu 12 Apr 12 Sun 15 Apr 12 Mon 16 Apr 12 Tue 17 Apr 12 Tue 17 Apr 12 Thu 19 Apr 12 Thu 19 Apr 12 Thu 19 Apr 12 Tri 20 Apr 12 Sat 28 Apr 12				
Sat 07 Apr 12 101 101 Sun 08 Apr 12 Mon 09 Apr 12 Tue 10 Apr 12 Wed 11 Apr 12 Tri 13 Apr 12 Sun 15 Apr 12 Won 16 Apr 12 Tue 17 Apr 12 Wed 18 Apr 12 Thu 19 Apr 12 Thu 19 Apr 12 Tri 20 Apr 12 Sat 28 Apr 12 Sun 29 Apr 12				
Sun 08 Apr 12 Mon 09 Apr 12 Tue 10 Apr 12 Wed 11 Apr 12 Fri 13 Apr 12 Sat 14 Apr 12 Sun 15 Apr 12 Mon 16 Apr 12 Tue 17 Apr 12 Wed 18 Apr 12 Thu 19 Apr 12 Tri 20 Apr 12 Tue 24 Apr 12 Sun 25 Apr 12 Sun 26 Apr 12 Fri 20 Apr 12 Fri 20 Apr 12 Sat 21 Apr 12 Sun 22 Apr 12 Tue 24 Apr 12 Tue 24 Apr 12 Tue 26 Apr 12 Thu 26 Apr 12 Thu 26 Apr 12 Thu 26 Apr 12 Sat 28 Apr 12 Sun 29 Apr 12	Fri 06 Apr 12	103	95	
Mon 09 Apr 12 Tue 10 Apr 12 Wed 11 Apr 12 Thu 12 Apr 12 Fri 13 Apr 12 Sat 14 Apr 12 Sun 15 Apr 12 Mon 16 Apr 12 Tue 17 Apr 12 Wed 18 Apr 12 Thu 19 Apr 12 Fri 20 Apr 12 Sat 21 Apr 12 Sun 22 Apr 12 Wed 25 Apr 12 Tue 24 Apr 12 Tue 26 Apr 12 Thu 26 Apr 12 Thu 26 Apr 12 Thu 27 Apr 12 Sun 28 Apr 12 Tue 28 Apr 18 Tue 28 Apr 18 Tue 29 Apr 19	Sat 07 Apr 12	101	101	
Tue 10 Apr 12 Wed 11 Apr 12 Thu 12 Apr 12 Fri 13 Apr 12 Sat 14 Apr 12 Sun 15 Apr 12 Mon 16 Apr 12 Tue 17 Apr 12 Wed 18 Apr 12 Tue 19 Apr 12 Fri 20 Apr 12 Sat 21 Apr 12 Sun 22 Apr 12 Mon 23 Apr 12 Tue 24 Apr 12 Wed 25 Apr 12 Thu 26 Apr 12 Thu 26 Apr 12 Sat 28 Apr 12	Sun 08 Apr 12			
Wed 11 Apr 12 Thu 12 Apr 12 Fri 13 Apr 12 Sat 14 Apr 12 Sun 15 Apr 12 Mon 16 Apr 12 Tue 17 Apr 12 Wed 18 Apr 12 Thu 19 Apr 12 Fri 20 Apr 12 Sat 21 Apr 12 Sun 22 Apr 12 Mon 23 Apr 12 Tue 24 Apr 12 Wed 25 Apr 12 Thu 26 Apr 12 Thu 26 Apr 12 Sat 28 Apr 12	Mon 09 Apr 12			
Thu 12 Apr 12 Fri 13 Apr 12 Sat 14 Apr 12 Sun 15 Apr 12 Mon 16 Apr 12 Tue 17 Apr 12 Wed 18 Apr 12 Thu 19 Apr 12 Fri 20 Apr 12 Sat 21 Apr 12 Mon 23 Apr 12 Tue 24 Apr 12 Wed 25 Apr 12 Thu 26 Apr 12 Fri 27 Apr 12 Sat 28 Apr 12 Thu 26 Apr 12 Sat 28 Apr 12 Thu 26 Apr 12 Sat 28 Apr 12	Tue 10 Apr 12			
Fri 13 Apr 12 Sat 14 Apr 12 Sun 15 Apr 12 Mon 16 Apr 12 Tue 17 Apr 12 Wed 18 Apr 12 Thu 19 Apr 12 Fri 20 Apr 12 Sat 21 Apr 12 Sun 22 Apr 12 Mon 23 Apr 12 Tue 24 Apr 12 Wed 25 Apr 12 Thu 26 Apr 12 Fri 27 Apr 12 Sat 28 Apr 12 Sat 28 Apr 12 Sun 29 Apr 12 Thu 26 Apr 12 Fri 27 Apr 12 Sat 28 Apr 12 Sat 28 Apr 12 Sun 29 Apr 12	Wed 11 Apr 12			
Sat 14 Apr 12 Sun 15 Apr 12 Mon 16 Apr 12 Tue 17 Apr 12 Wed 18 Apr 12 Thu 19 Apr 12 Fri 20 Apr 12 Sat 21 Apr 12 Sun 22 Apr 12 Mon 23 Apr 12 Tue 24 Apr 12 Wed 25 Apr 12 Thu 26 Apr 12 Sat 28 Apr 12 Tue 24 Apr 12 Sun 29 Apr 12 Thu 26 Apr 12 Thu 26 Apr 12 Thu 26 Apr 12 Fri 27 Apr 12 Sat 28 Apr 12	Thu 12 Apr 12			
Sun 15 Apr 12 Mon 16 Apr 12 Tue 17 Apr 12 Wed 18 Apr 12 Thu 19 Apr 12 Fri 20 Apr 12 Sat 21 Apr 12 Sun 22 Apr 12 Mon 23 Apr 12 Tue 24 Apr 12 Wed 25 Apr 12 Thu 26 Apr 12 Fri 27 Apr 12 Sat 28 Apr 12 Sat 28 Apr 12 Sat 28 Apr 12 Sat 29 Apr 12	Fri 13 Apr 12			
Mon 16 Apr 12 Tue 17 Apr 12 Wed 18 Apr 12 Thu 19 Apr 12 Fri 20 Apr 12 Sat 21 Apr 12 Sun 22 Apr 12 Mon 23 Apr 12 Tue 24 Apr 12 Wed 25 Apr 12 Thu 26 Apr 12 Fri 27 Apr 12 Sat 28 Apr 12 Sat 28 Apr 12 Thu 26 Apr 12 Sat 28 Apr 12	Sat 14 Apr 12			
Tue 17 Apr 12 Wed 18 Apr 12 Thu 19 Apr 12 Fri 20 Apr 12 Sat 21 Apr 12 Sun 22 Apr 12 Mon 23 Apr 12 Tue 24 Apr 12 Wed 25 Apr 12 Thu 26 Apr 12 Fri 27 Apr 12 Sat 28 Apr 12 Sun 29 Apr 12	Sun 15 Apr 12			
Wed 18 Apr 12 Thu 19 Apr 12 Fri 20 Apr 12 Sat 21 Apr 12 Sun 22 Apr 12 Mon 23 Apr 12 Tue 24 Apr 12 Wed 25 Apr 12 Thu 26 Apr 12 Fri 27 Apr 12 Sat 28 Apr 12 Sat 28 Apr 12 Sun 29 Apr 12 Sun 29 Apr 12	Mon 16 Apr 12			
Thu 19 Apr 12 Fri 20 Apr 12 Sat 21 Apr 12 Sun 22 Apr 12 Mon 23 Apr 12 Tue 24 Apr 12 Wed 25 Apr 12 Thu 26 Apr 12 Fri 27 Apr 12 Sat 28 Apr 12 Sun 29 Apr 12	Tue 17 Apr 12			
Fri 20 Apr 12 Sat 21 Apr 12 Sun 22 Apr 12 Mon 23 Apr 12 Tue 24 Apr 12 Wed 25 Apr 12 Thu 26 Apr 12 Fri 27 Apr 12 Sat 28 Apr 12 Sun 29 Apr 12	Wed 18 Apr 12			
Fri 20 Apr 12 Sat 21 Apr 12 Sun 22 Apr 12 Mon 23 Apr 12 Tue 24 Apr 12 Wed 25 Apr 12 Thu 26 Apr 12 Fri 27 Apr 12 Sat 28 Apr 12 Sun 29 Apr 12	Thu 19 Apr 12			
Sat 21 Apr 12 Sun 22 Apr 12 Mon 23 Apr 12 Tue 24 Apr 12 Wed 25 Apr 12 Thu 26 Apr 12 Fri 27 Apr 12 Sat 28 Apr 12 Sun 29 Apr 12				
Sun 22 Apr 12 Mon 23 Apr 12 Tue 24 Apr 12 Wed 25 Apr 12 Thu 26 Apr 12 Fri 27 Apr 12 Sat 28 Apr 12 Sun 29 Apr 12				
Mon 23 Apr 12 Tue 24 Apr 12 Wed 25 Apr 12 Thu 26 Apr 12 Fri 27 Apr 12 Sat 28 Apr 12 Sun 29 Apr 12				
Tue 24 Apr 12 Wed 25 Apr 12 Thu 26 Apr 12 Fri 27 Apr 12 Sat 28 Apr 12 Sun 29 Apr 12				
Wed 25 Apr 12 Thu 26 Apr 12 Fri 27 Apr 12 Sat 28 Apr 12 Sun 29 Apr 12				
Thu 26 Apr 12 Fri 27 Apr 12 Sat 28 Apr 12 Sun 29 Apr 12				
Fri 27 Apr 12 Sat 28 Apr 12 Sun 29 Apr 12				
Sat 28 Apr 12 Sun 29 Apr 12	•			
Sun 29 Apr 12				
	•			
	Mon 30 Apr 12			
Tue 01 May 12				
TOTAL THIS MONTH 597 555	•	507	EEE	

^{*} Pre-registration by ARRA is not necessarily done on the day of Arrival

** Represent days when ARRA was not receiving Asylum seekers.

The number of those received during these days is include in the figure of next receiving day.



Note: these are registration vo	olumes by month	, not cumulative	e figures.					
Table 1.3 - Pre-Registration Trends in 2012 (Reception Centre/ ARRA)								
Month	Households	Individuals						
January 2012	621	2,084						
February 2012	512	1,789						
March 2012	1,395	3,324						
April 2012	240	555						
May 2012								
June 2012								
July 2012								
August 2012								
September 2012								
October 2012								
November 2012								
December 2012								
Total	2,768	7,752						

Table 1.4 - Registration & Relocation Trends in Transit Centre up to date					
Stage of Registration & Relocation	Individuals				
Total individuals fully registered so far this month	574				
Total individuals relocated to camps so far this month	792				
Total individuals fully processed (have ration card), but not yet relocated	287				

Page 2 of 6

Camp Population by Age and Sex breakdown

As of 07 Mar 2012

Table 2.1 - ALL CAMPS Demographic Breakdown*							
		9	Sex		Total		
Age Group	Male	(%)	Female	(%)	Total	(%)	
0 - 4	15,285	10.3%	14,883	10.0%	30,168	20.3%	
5 - 11	25,922	17.4%	24,965	16.8%	50,887	34.3%	
12 - 17	9,948	6.7%	8,817	5.9%	18,765	12.6%	
18 - 59	16,743	11.3%	28,508	19.2%	45,251	30.5%	
60 and above	1,810	1.2%	1,694	1.1%	3,504	2.4%	
Total ALL CAMPS	69,708	46.9%	78,867	53.1%	148,575	100.0%	

^{*} These total figures apply only to camps, not to the Transit Centre or Reception Centre

Figure 2.1 - ALL CAMPS Demographic Breakdown*

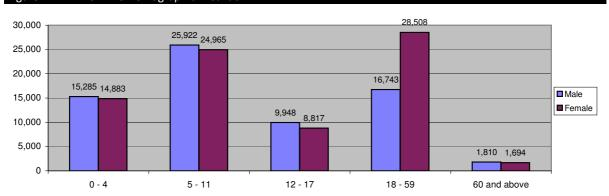


Table 2.2 - Melkadida Camp Demographic Breakdown							
		S	ex			Total	
Age Group	Male	(%)	Female	Total	(%)		
0 - 4	4,046	10.0%	3,811	9.4%	7,857	19.5%	
5 - 11	7,340	18.2%	7,162	17.7%	14,502	35.9%	
12 - 17	2,889	7.2%	2,699	6.7%	5,588	13.8%	
18 - 59	3,824	9.5%	7,745	19.2%	11,569	28.7%	
60 and above	435	1.1%	409	1.0%	844	2.1%	
Total Melkadida	18,534	45.9%	21,826	54.1%	40,360	100.0%	

Figure 2.2 - Melkadida Camp Demographic Breakdown

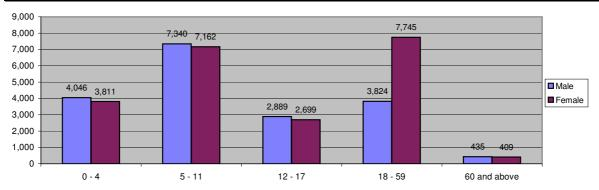


Table 2.3 - Bokolmanyo Camp Demographic Breakdown							
		9	Sex			Total	
Age Group	Male	(%)	Female	(%)	Total	(%)	
0 - 4	3,668	9.4%	3,725	9.5%	7,393	18.9%	
5 - 11	6,820	17.4%	6,579	16.8%	13,399	34.3%	
12 - 17	2,885	7.4%	2,417	6.2%	5,302	13.6%	
18 - 59	4,470	11.4%	7,676	19.6%	12,146	31.1%	
60 and above	440	1.1%	407	1.0%	847	2.2%	
Total Bokolmanyo	18,283	46.8%	20,804	53.2%	39,087	100.0%	

Figure 2.3 - Bokolmanyo Camp Demographic Breakdown

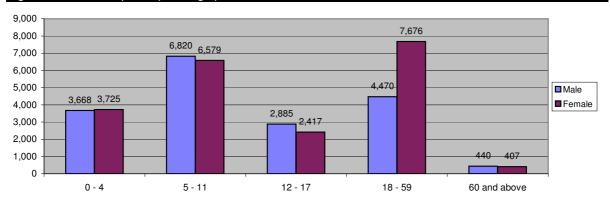
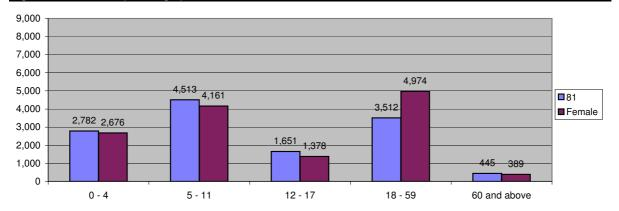


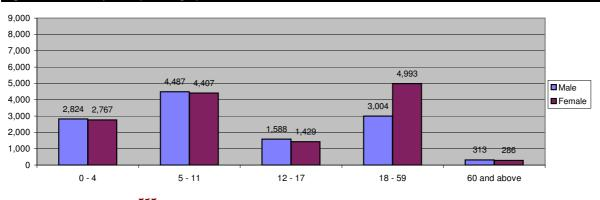
Table 2.4 - Kobe Camp Demographic Breakdown							
		9	Sex		Total		
Age Group	81	74	Female	(%)	Total	(%)	
0 - 4	2,782	10.5%	2,676	10.1%	5,458	20.6%	
5 - 11	4,513	17.0%	4,161	15.7%	8,674	32.8%	
12 - 17	1,651	6.2%	1,378	5.2%	3,029	11.4%	
18 - 59	3,512	13.3%	4,974	18.8%	8,486	32.0%	
60 and above	445	1.7%	389	1.5%	834	3.1%	
Total Kobe	12,903	48.7%	13,578	51.3%	26,481	100.0%	

Figure 2.4 - Kobe Camp Demographic Breakdown



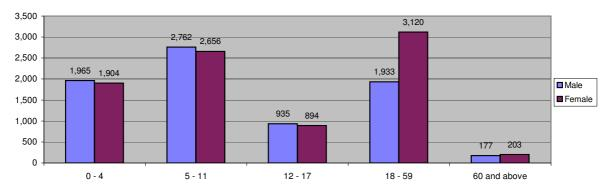
		S		Total		
Age Group	Male	(%)	Female	(%)	Total	(%)
0 - 4	2,824	10.8%	2,767	10.6%	5,591	21.4%
5 - 11	4,487	17.2%	4,407	16.9%	8,894	34.1%
12 - 17	1,588	6.1%	1,429	5.5%	3,017	11.6%
18 - 59	3,004	11.5%	4,993	19.1%	7,997	30.6%
60 and above	313	1.2%	286	1.1%	599	2.3%
Total Hilaweyn	12,216	46.8%	13,882	53.2%	26,098	100.0%

Figure 2.5 - Hilaweyn Camp Demographic Breakdown



		S	ex		Total		
Age Group	Male	(%)	Female	(%)	Total	(%)	
0 - 4	1,965	11.9%	1,904	11.5%	3,869	23.4%	
5 - 11	2,762	16.7%	2,656	16.0%	5,418	32.7%	
12 - 17	935	5.6%	894	5.4%	1,829	11.19	
18 - 59	1,933	11.7%	3,120	18.9%	5,053	30.5%	
60 and above	177	1.1%	203	1.2%	380	2.3%	
Total Buramino	7,772	47.0%	8,777	53.0%	16,549	100.0%	

Figure 2.6 - Buramino Camp Demographic Breakdown



		S	ex			Total
Age Group	Male	(%)	Female	(%)	Total	(%)
0 - 4	48	10.4%	53	11.5%	101	22.0%
5 - 11	55	12.0%	41	8.9%	96	20.9%
12 - 17	42	9.1%	32	7.0%	74	16.19
18 - 59	111	24.1%	57	12.4%	168	36.59
60 and above	14	3.0%	7	1.5%	21	4.69
Total Transit Centre	270	58.7%	190	41.3%	460	100.09

Figure 2.7 - Dollo Ado Transit Centre Demographic Breakdown

