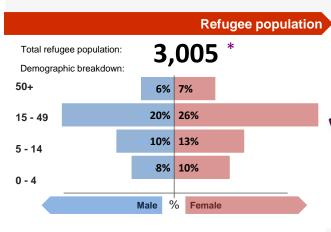
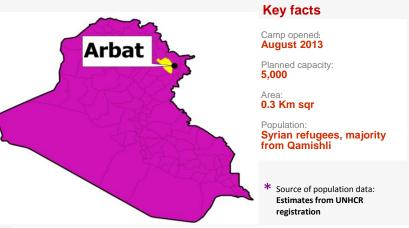
Week 11 | 9 - 15 March 2014





ndicators at a glance	Indicator	Standard
1 Health utilisation rate	5.5	1 - 4
2 Number of consultations per clinician per day	45	< 50
Proportion of first time antenatal visits made < 1st trimester	N/A	≥ 90%
4 Measles immunisation coverage	N/A	> 90%
5 Polio III immunisation coverage	N/A	> 90%
6 Crude Mortality Rate (CMR) (/1000/month)	0.0	< 1.5
7 Under-five Mortality Rate (U5MR) (/1000/month)	0.0	< 3.0
8 Neonatal Mortality Rate (NNMR) (/1000 livebirths)	0.0	< 40

Notes

HIGHLIGHTS

A high proportion of cases present with upper respiratory infections

This public health profile for Arbat refugee camp is compiled from health data obtained from reporting agencies. Data is collected using standardised Health Information System (HIS) data collection and reporting tools and aims to be as accurate as possible.

Agencies reporting:

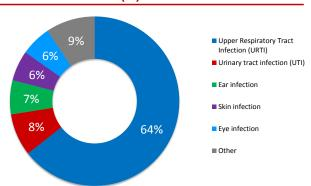
DOH - Sulaymaniyah

Alerts

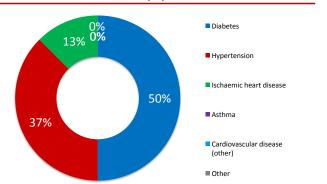
Bloody Diarrhoea: 1 case reported. There have been no cases reported since week 3

Morbidity this week

Acute health conditions (%)



Chronic health conditions (%)



Top 5 acute health conditions

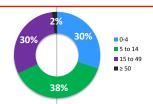
	% morbidity	# of cases
1 Upper Respiratory Tract Infection (URTI)	64%	199
2 Urinary tract infection (UTI)	8%	25
3 Ear infection	6%	20
4 Skin infection	6%	18
5 Eye infection	6%	18
- Other	9%	29

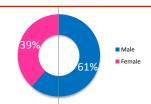
Top 5 chronic health conditions

	% morbidity	# of cases
1 Diabetes	50%	4
2 Hypertension	37%	3
3 Ischaemic heart disease	12%	1
4 Asthma	0%	0
5 Cardiovascular disease (other)	0%	0
- Other	0%	0

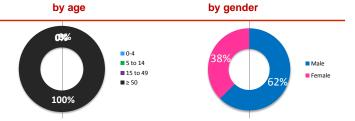
Breakdown of acute health conditions

by age by gender

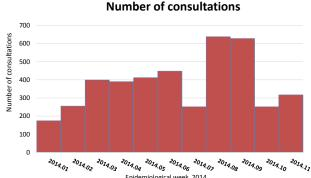




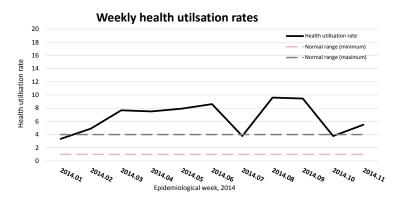
Breakdown of chronic health conditions

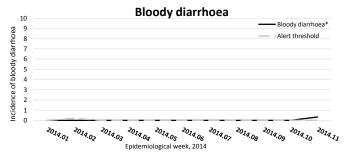


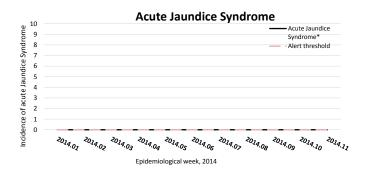
Trends since January 2014

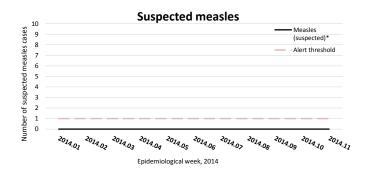


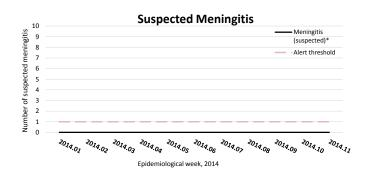


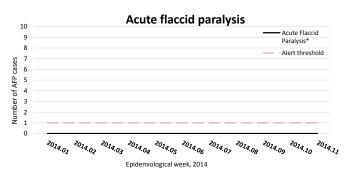


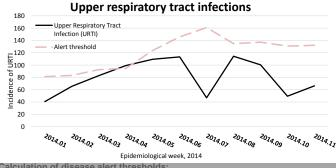


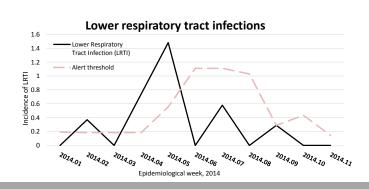












ublic Health					
Health Impact	Indicator	Standard	Outbreak Alert and Response	Indicator	Standard
Crude Mortality Rate (CMR) (/1000/month)	0.0	< 1.5	Number of outbreaks reported	0	
Under-five Mortality Rate (U5MR) (/1000/month)	0.0	< 3.0	% of outbreaks investigated within 48 hours	N/A	100%
Neonatal Mortality Rate (NNMR) (/1000 livebirths)	0.0	< 40	Routine immunization		
			BCG immunisation coverage	N/A	> 90%
Access and utilization			DPT 1 immunisation coverage	N/A	> 90%
No. of health facilities	1.0	1:<10,000	Measles immunisation coverage	N/A	> 90%
Total number of consultations	317		Polio III immunisation coverage	N/A	> 90%
Health utilisation rate	5.5	1 - 4	MMR immunisation coverage	N/A	> 90%
No. of consultations per trained clinician per day	45	< 50	Vitamin A coverage	N/A	> 90%
Reproductive health			Sexual and gender-based violence		
Proportion of first time antenatal visits made < 1st trimes	ter N/A	≥ 90%	Incidence of reported rape	0.0	

Γop 3 Mental health conditions			Top 3 injuries		
	% morbidity	# of cases		% morbidity	# of cases
1 Epilepsy / seizures	0%	0	1 Injury (intentional)	42%	0
2 Alcohol and other substance abuse disorder	0%	0	2 Injury (unintentional)	26%	0
3 Psychotic disorder	0%	0	3 Burns	16%	0
- Other	0%	0	- Other	16%	0

NO MENTAL HEALTH CONDITIONS REPORTED THIS WEEK

Breakdown of injuries

NO INJURIES REPORTED THIS WEEK















