Summary

UNHCR's public health approach is based on the primary health care (PHC) strategy. In Lebanon, the government provides services through the Ministry of Public Health and the Ministry of Social Affairs with nationals paying part of the cost. In addition, PHC services are provided by private practitioners, local and international NGOs and other charities. With the objective of providing health care services to refugees at similar levels to the host community, UNHCR promotes refugee access by supporting a network of PHC centres across Lebanon. Currently, UNHCR covers costs for the vast majority of refugees presenting at partner facilities, however UNHCR is unable to meet full coverage needs.

For PHC, refugees contribute a nominal fee for services as do the Lebanese nationals. Referral care is however, very expensive in Lebanon. The costs covered by UNHCR vary by estimated cost of care, vulnerability status, and type of care (e.g. emergency life-saving, obstetric, medical and surgical). For estimated costs of USD <1500, 75% of costs are covered and the refugees cover the remaining 25%. If estimated costs are USD ≥1500 or refugees present outside the pre-approved hospital network, partner agencies are required to consult with UNHCR. Emergency UNHCR approval is strictly for immediate life-saving or limb-saving cases. UNHCR refers all non-emergency cases to an Exceptional Care Committe that is responsible for authorisation of coverage. For the extremely vulnerable refugees, UNHCR covers 100% of the costs.

Key findings

- There were 41,168 referrals for secondary and tertiary health care in Lebanon in 2013; referrals by region were Bekaa 15,252 (37%), Beirut and Mt Lebanon 10,244 (25%), North Lebanon 10,420 (25%) and South Lebanon 5,252 (13%)
- The referral rate was 7.9 per 100 refugees per year. The referral trends show a steep decline towards the end of the year in all regions. This may partly be attributed to lack of knowledge by newly arriving refugees of the availability of health services, lack of capacity to handle the increasing numbers within the current hospital network or by agencies responsible for referrals, or over utilisation of services in the early part of the year
- Referrals were reported from 82 hospitals across the country. The top 20 hospitals accounted for 96% of referrals
- Approx. 71% of patients were female and almost a quarter (23%) were among children younger than 5 years old. Considering that only 52% of the population is female, the disproportionate referral among females is due to referrals for reproductive health care including deliveries
- About 41% of referrals were for obstetric care. Other main reasons for referrals were gastrointestinal conditions (8%), and trauma and other injuries (7%)
- The estimated total hospital bill for 2013 was USD 24 million. Approx. 78% of cost was paid for by UNHCR through it's partner agencies. The estimated annual per capita hospital cost was USD 48 per registered refugee. Per capita cost was highest in Beirut (USD 68) and lowest in Bekaa (USD 41)
- The average hospital cost per referral was USD 580; the highest average cost was observed among cases with neonatal or congenital conditions (USD 1,258)
- Adjusted for disease category, gender and age, the average cost was lowest at Taanayel hospital (USD 331) and highest at Notre Damme du Liban Jounieh (USD 1,357)



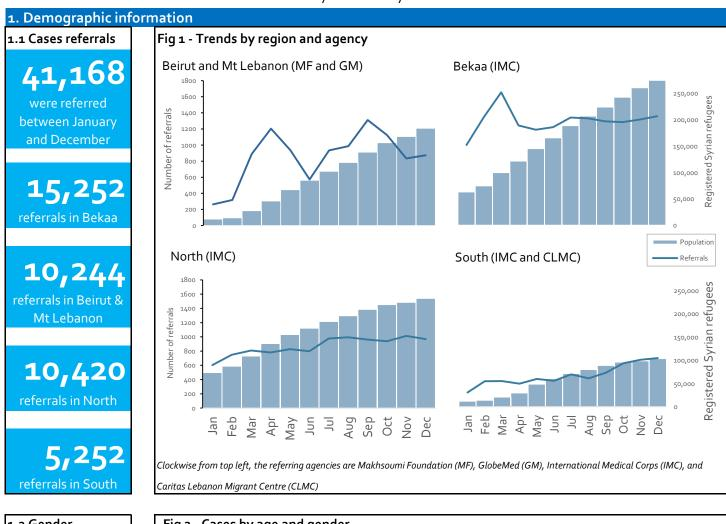


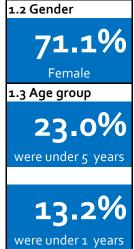


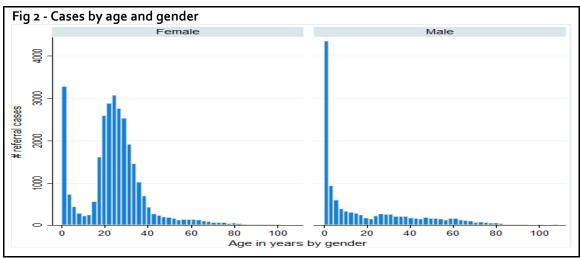


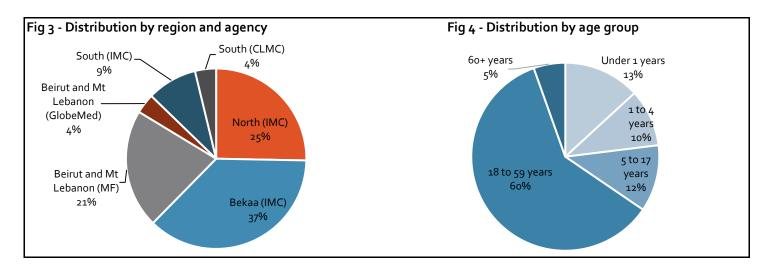














40.6%

were referred for Obstetric care

7.9%

were referred for Gastrointestinal condition

7.3%

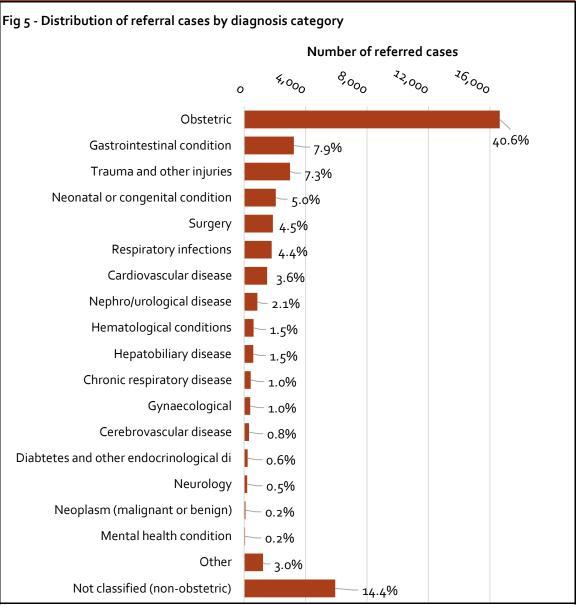
were referred for Trauma and other injuries

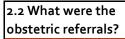
5.0%

were referred for Neonatal or congenital condition

4.5%

were referred for Surgery





62.4%

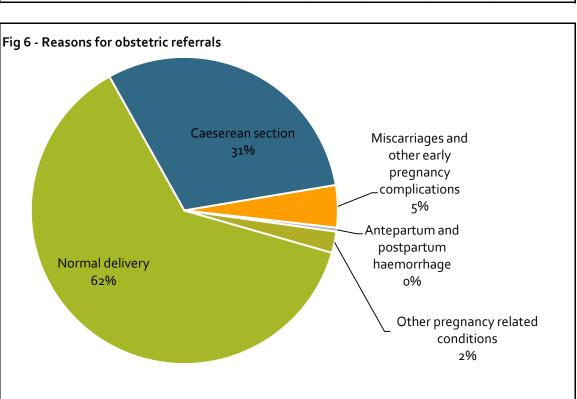
for Normal delivery

30.5%

for Caeserean section

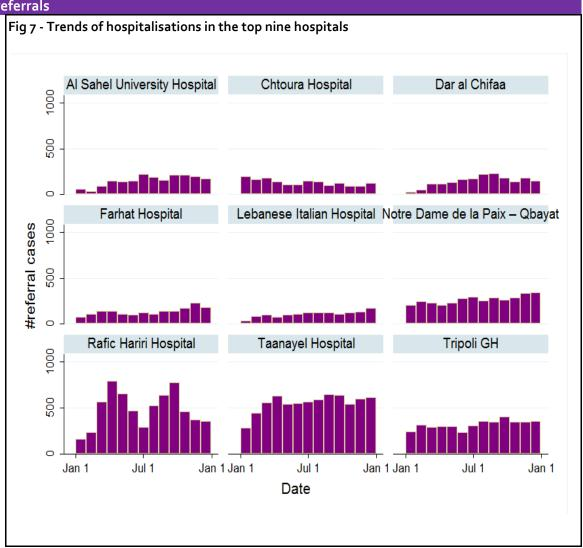
4.4%

for Miscarriages and other early pregnancy complications



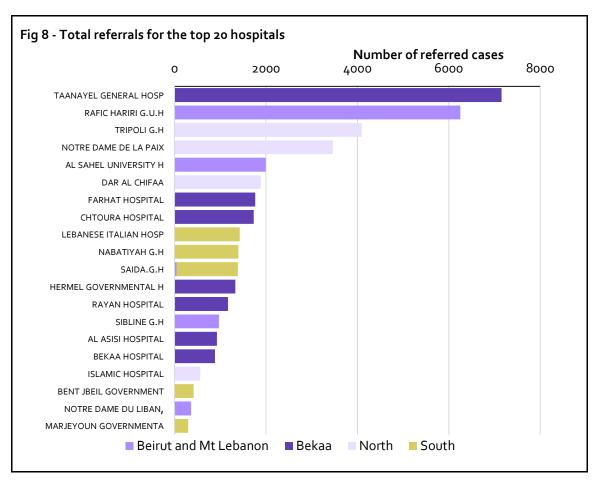
Secondary and tertiary health care







hospitals received



4.10verall

4. Estimated direct hospital costs of referrals

23,854,327

Estimated total hospital bill in USD

77.6%

Estimated proportion paid by UNHCR partners

35.1%

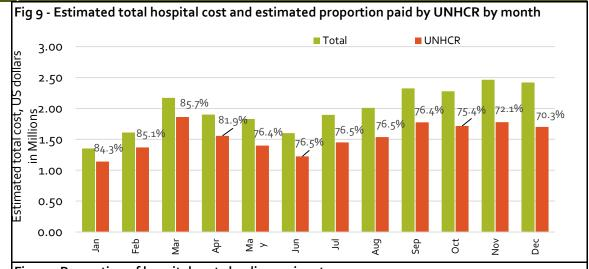
Estimated proportion paid for obstetric care

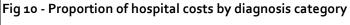
14.5%

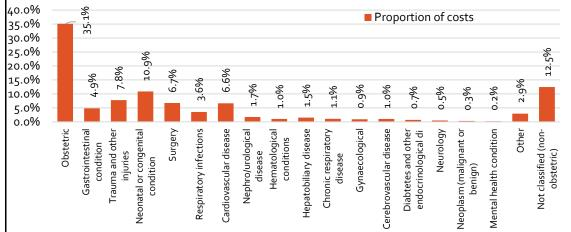
Estimated proportion paid for surgery including for trauma and other injuries

10.9%

Estimated proportion paid for neonatal and congenital conditions









580

Average cost in USD per referral

1258

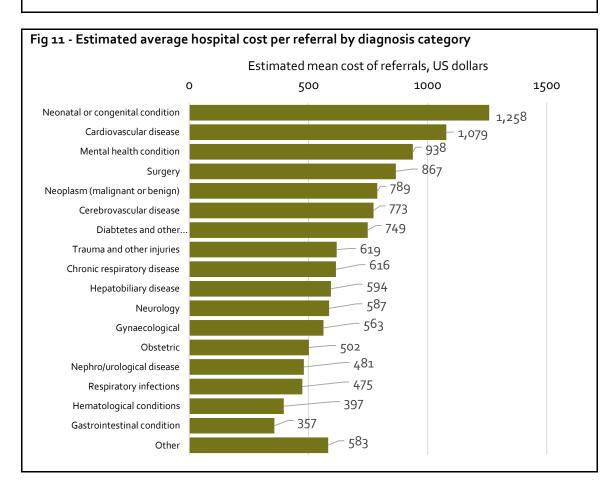
Highest average cost observed in cases with Neonatal or congenital condition

407

Average cost in USD for normal delivery

723

Average cost in USD for caeserian section



5.Costs and referrals per capita

5.1Overall

48 stimated annual per pita hospital cost in USD

41

estimated annual per capita hospital cost for Bekaa

68

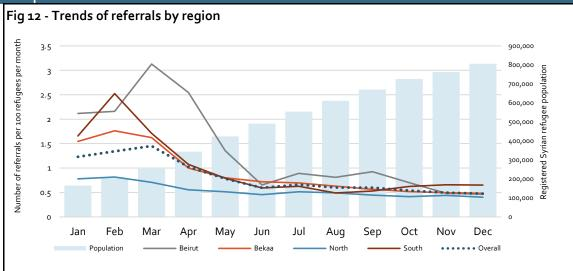
estimated annual per apita hospital cost for Beirut & Mt Lebanon

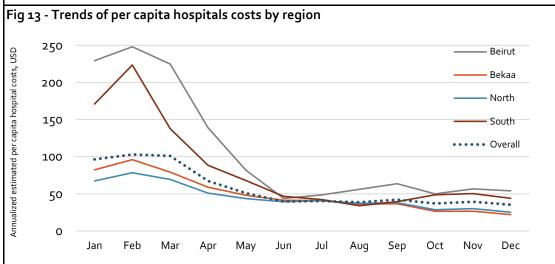
41

estimated annual per capita hospital cost for North

56

estimated annual per capita hospital cost for





4.2 Average costs

1357

Adjusted average cost estimate for Notre dame du Liban (Jounieh)

1294

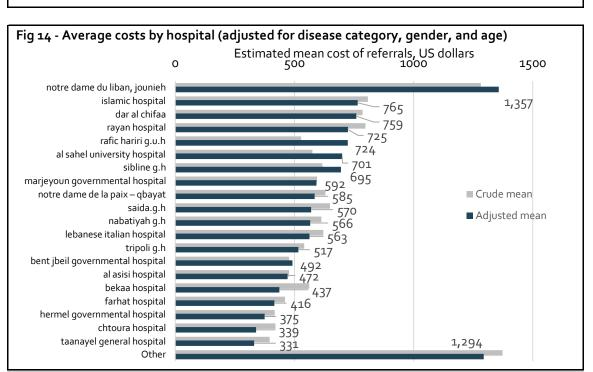
Adjusted average cost estimate for small providers

765

Adjusted average cost estimate for Islamic hospital

331

Adjusted average cost estimate for Taanayel hospital



Note: The information presented is based on the most recent and best available data. We are grateful to the Lebanese Ministry of Public Health, UNHCR Lebanon, the International Medical Corps, Makhzoumi Foundation, Caritas Lebanese Migrant Centre, GlobMed and other local and international actors for providing services and/or data. Analysis of data and preparation of information sheets was carried out by UNHCR Public Health Section, Geneva. UNHCR and its partners will continually update and, where necessary, modify the data and analysis provided, in order to ensure that the most current and accurate view is available to key stakeholders and the public.