

ACTED Jordan – WASH interventions update September 2014





ACTED Jordan WASH Update September 2014

- → HOST COMMUNITIES
- → AZRAQ
- → ZAATARI





ACTED Jordan – WASH interventions update September 2014





Host Communities Update

- School WASH Rehabilitations
- Household WASH Rehabs
- WASH Community Infrastructure Rehabilitations
- Hygiene promotion



School WASH Rehabs





- 18 school WASH rehabs in Mafraq, Irbid and Zarqa govs.
- Water storage tanks, toilets and toilet blocks, wash basins, tap stands, sewers, hygiene promotion sessions
- Challenges: long-term maintenance of facilities, blockages in sewers, no standards from WASH Sector, overlap with other agencies
- Achievements: 15 schools completed and handed over, good relationship with schools and education directorate, high quality of work, good project procedures developed





WASH in Households





- Water storage tanks, internal water pipes, sinks, taps, wash basins, showers, hot water heaters and WASH NFI vouchers
- Challenges: large number of rehabs in short timeframe, fewer households than anticipated require rehabs
- Achievements: Contract signed, Assessment tool developed, >350 eligible households identified







WASH in Households / 2





- 5 pilot sites in Mafraq Governorate
- Mobile toilets, water storage tanks,
 WASH NFI vouchers, WASH committees,
 hygiene promotion
- Challenges: numbers constantly changing, facilities need to be mobile with no permanent structures
- Achievements: 5 sites selected, toilet prototype approved, installations ongoing.



WASH in Community Infrastructure Rehabilitations





- 10 projects, 5 water and 5 wastewater
- Installation/maintenance of booster pumps, rehab of pump stations, sewer line replacements, sewer cleaning
- Challenges: difficulties getting data from water authorities, long selection process, overlaps with other agencies
- Achievements: Draft definitive design documents reviewed, construction phase prequalification tender assessed, roadmap to start implementation done



Hygiene Promotion





Hygiene promotion across five governorates in North Jordan in collaboration with schools, CBOs, INGOs, municipalities, vulnerable outreach communities

- •Sessions include personal hygiene, environmental hygiene, menstrual hygiene, pregnancy and newborn hygiene
- •Challenges: Managing relationships with community partners (financial incentives)
- •Achievements: Last month 21 Women's Events, 6 health clinic events, 15 children's events, 2 clean up days with a total of 3697 beneficiaries





Azraq Update



- Wastewater management
- Solid waste management & camp cleaning
- Hygiene promotion







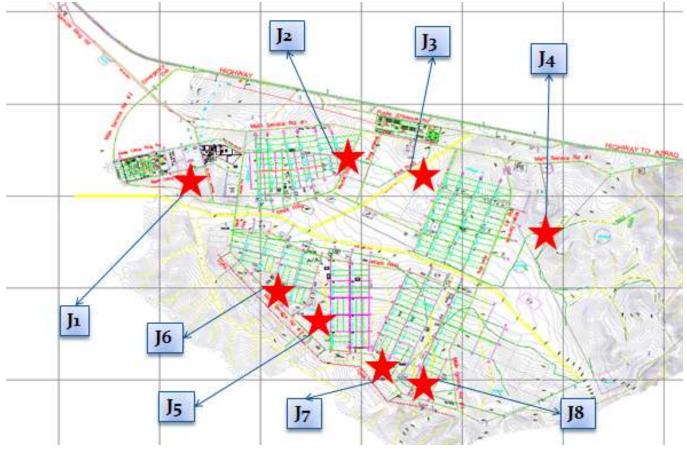


Water Supply



Azraq water supply overview







Water Supply





- 35L/p/d
- Three weeks of Sept: 8,178m³ of drinkable water supplied, 88% to water stations.
- Three weeks of Sept: 9 microbiological tests, >500 FRC tests.
- Challenges: uncertain population figures, boreholes 40Km from camp, relatively high TDS require RO at boreholes.
- Achievements: No complaints about water quantity; no coliform bacteria found since camp opening; FRC pilot seems successful.







Azraq wastewater overview

Village	Holding tanks/ village	Holding tank usable volume (m ³)	Wastewater / person / day (m³)	Wastewater / village / day (m³)
3	868	6.88	0.007*	57.4
6	808			25.8
TOTALS	1676			86.2

* 0.007m³ of wastewater generation per capita per day is based on a convenience survey .









Wastewater management





- August: 2,813m³ of WW collected and disposed
- Transfer site: 2 * 30m³ holding tanks
- Challenges: >70% of water supplied does not end up in WASH blocks' holding tanks (mainly due to spillover and disposal at the water points); WWTP is far from the camp; uncertainties on population
- Achievements: No wastewater overflow, except in some agencies compounds where holding tanks are faulty.



Solid waste management / camp cleaning



Azraq SWM overview

Village	No. of blocks	No. of plots	Shelters	Populatio n / village	Solid waste/ person /day (m³)	Solid waste/villa ge/day (m³)
3	20	223	2676	8600	0.0045*	38.7
6	15	203	2436	3200	0.0045*	14.4
TOTALS	35	426	5112	11800**		53.1

^{* 0.0045}m³/person/day according to field survey.

^{**} According to UNHCR official figures (early September)







Solid waste management / camp cleaning





- August: 2,359m³ of SW collected and disposed
- Transfer site: 1 * 12' closed container
- Challenges: (initially) construction debris from shelter suppliers; disposal of excess bread; difficulties in recruiting IBV cleaners; no clarity on school WASH infrastructure O&M
- Achievements: No or very little theft of waste bins; camp is clean; school cleaning successful; transfer site is kept clean

Planning to shift from m³ to tonnes



ACTED Jordan - WASH interventions update September 2014 Hygiene promotion



Azraq Hygiene promotion overview



- Key messages
 - Household, Group sessions (male/female etc)
 - Involvement of Syrian refugees
 - Water conservation, storage, stagnation, use and cleaning of toilets, food littering, etc
- Community Activities/children
- WASH Kits distribution









- WASH centres repair & maintenance
- Solid waste management
- Water network
- Water supply
- Hygiene promotion







ACTED Jordan - WASH interventions update September 2014 R&M



Zaatari R&M overview



Type of RMW activities	June	July	August	Total
Water tanks related repairs	21	17	24	62
Water pipes related repairs	64	102	100	266
Sewerage pipes related repairs	13	50	52	115
Sewerage pipe blockages	33	38	69	140
Septic tank related repairs	2	1	. 2	5
Sanitary fittings replacements	0	7	5	12
Welding works	15	32	157	204
Concrete works	1	22	23	46
Painting	0	0	5	5
Backfilling	0	0	19	19
Tier3 works	0	1	. 5	6
Total	149	270	461	880





ACTED Jordan – WASH interventions update September 2014 R&M



WASH center standards community expectation survey



Select max. 3 improvements that you like to see for your
WASH centers

	Lights	Floor tiling	Plastering of the walls	Painting of the wall inside	Artistic painting from outside	Transpare nt sheet for the roof
Number of answers	242	218	145	118	84	76
% of answers	86%	77%	51%	42%	30%	27%





ACTED Jordan – WASH interventions update September 2014 Solid waste management / camp cleaning





Coverage: whole camp (collection), ACTED districts (cleaning and provision of waste bins))

Quantity: average 600m³ / day (19 garbage trucks), 1m³ communal SW storage every 150 people; camp cleaning in ACTED districts through 475 Cash for Workers

Disinfection of the garbage bins once every two months

Challenges: theft, misuse and misplacement of waste bins by refugees

Achievements: the camp is kept clean; Planning to switch from m³ to tonnes







ACTED Jordan – WASH interventions update September 2014 Hygiene promotion



Zaatari Hygiene promotion overview


- Key Messages about Pest Control and Food safety, wastewater control
- Methodology & Approaches:
 Group & Group sessions, Campaigns & special activities to cover all sectors of the camp community
- Collaborating with other partners (Save, UN Women & Health Sector)
- August Figures:
 5580 Individual session- 2255 Group sessions
- Developing new HP tools (next slide)





ACTED Jordan - WASH interventions update September 2014 Hygiene promotion







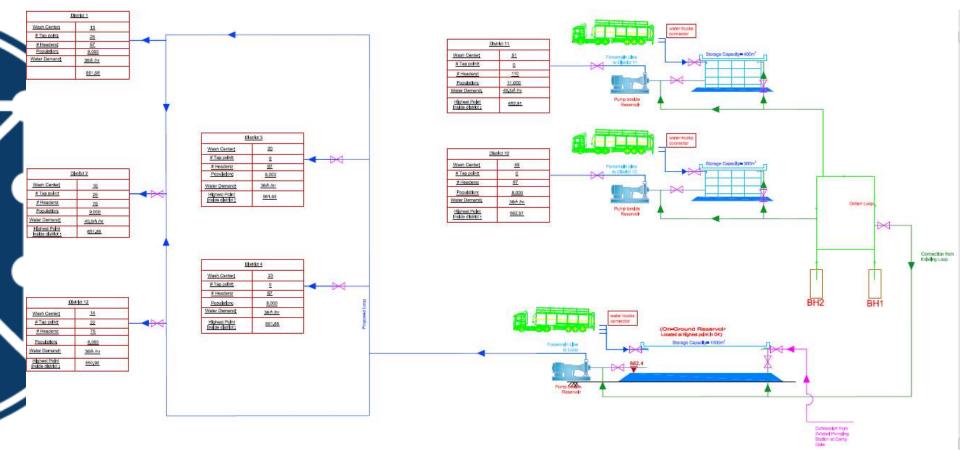




ACTED Jordan – WASH interventions update September 2014 Water network



Zaatari water network overview





ACTED Jordan – WASH interventions update September 2014 Water network



Where are we at?

- 'Communal Plus Plus' → agreed in ZWNET (May 2014)
- Executive design → done
- Call for expressions of interest and company shortlist -> done
- Tender docs → done
- Selection of company → planned (late October 2014)
- Implementation → planned (start in 2014)





ACTED Jordan – WASH interventions update September 2014 Water supply



Water Filler

gives

reports to the Field

Supervisor

and the Account

Monitor

Zaatari water supply overview

ACTED supervisor assists delivery whenever possible and runs spot checks.

ACTED Account Monitor dispatches the water truck according to the schedule

District Checkpoint: ACTED Representative and Community representative check the truck number, destination, volume.

Water Information Board, displayed at Community Centers: truck number, time, volume, street.

Informs ACTED Field Supervisor of the district & street (truck number + volume)

ACTED Field Supervisor advises Water Community Focal Point for reception

ACTED
Supervisor
controls
reports and
collects them
for data entry

Water Community Focal Point meets truck at reception point

Water Community Focal Point accompanies Water Filler and countersigns each water delivery

Water Filler and Community Focal Points fill in the delivery report









ACTED Jordan – WASH interventions update September 2014 Water supply



Highlights of new water distribution mechanism

<u>District level: District Checkpoints and Water Information</u> <u>Boards (fully operational in Districts 1,2,9,10,11,12)</u>

Water information Boards: truck number, destination, time, volume,

total volume of water received.

Approx. 90% of the trucks stop at checkpoints throughout the camp











ACTED Jordan – WASH interventions update September 2014





End of update

Thank you for your attention