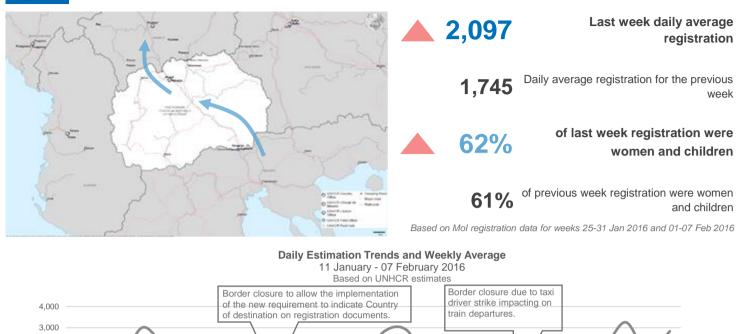
fYR of Macedonia: Weekly Refugee and Migrant Statistics

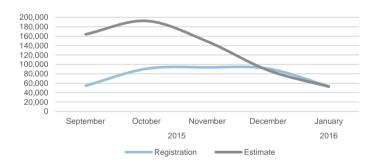
07 February 2016

UNHCR Skopje



2.000 1.276 1.000 1.837 1.744 2.091 0 1,110,120,16 1210112016 1310112016 14/01/2016 15/01/2016 16/01/2016 1710112016 18/01/2016 1910/12016 2210112016 23/01/2016 24/01/2016 2510112016 26/01/2016 28/01/2016 30/01/2016 31/01/2016 01/02/2016 0210212016 03/02/2016 0410212016 2010/12016 21/01/2016 27/01/2016 29/01/2016 0510212016 0610212016 0710212016 01 - 07 Feb 11 - 17 Jan 18 - 24 Jan 25 - 31 Jan

Monthly Estimated Arrivals Compared to Registration 1 September 2015 - 31 January 2016 Based on Mol registration data and UNHCR estimates



40%

Women Children Men

50%

01 - 07 Feb

22%

21%

22%

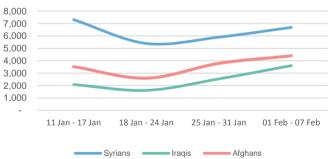
0%

25 Jan - 31 Jan

18 Jan - 24 Jan

11 Jan - 17 Jan

Weekly Evolution of Syrians, Afghans and Iraqis 11 January - 07 February 2016 Based on Mol registration data

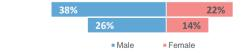




38%

39%





Last Week Registration: Women and Children per Nationality 01 - 07 February 2016 (Based on Mol registration data)

hi	Syrian Arab Republic	66%
	Iraq	65%
	Afghanistan	54%

Figures provided are based on the most reliable information available provided by the Macedonian Authorities. Daily figures cannot be considered final and might change based on consolidated figures provided by Authorities on a regular basis. Sources: fYR of Macedonia Ministry of Interior, UNHCR

100%

18 +

0-17

Contact : TORNIERI@unhcr.org