**Azraq** Jordan Refugee population 30,877 Total refugee population: Demographic breakdown: > 60 17% 21% 18 - 59 19% 18% 5 - 17 11% 10%

# Second Quarter 2016 02 April- 01 July 2016 **Key facts** Camp opened: May 2014

**Public Health Profile** 

Indicators at a glance		
1 Health utilisation rate	6.8	X
2 Number of consultations per clinician per day	53	X
3 Hospitalisation rate (/1000/year)	47.2	
4 Referral rate (/1000/month)	10.1	
5 Crude Mortality Rate (CMR) (/1000/month)	0.3	$\checkmark$
6 Under-five Mortality Rate (U5MR) (/1000/month)	0.7	$\sqrt{}$
7 Neonatal Mortality Rate (NNMR) (/1000 livebirths)	22.2	X

%

**Female** 

#### **Notes**

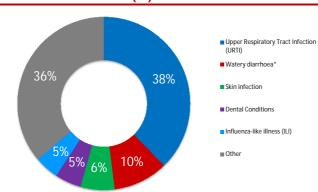
This public health profile for Azraq refugee camp is compiled from health facility data from the following partners:

IMC Clinics
IMC Hospital

Data is collected using standardised Health Information System (HIS) data collection and reporting tools and aims to be as accurate as possible.

# **Morbidity**

# Acute health conditions (%)



## Top 5 acute health conditions

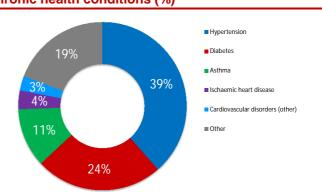
	% morbidity	# of cases
1 Upper Respiratory Tract Infection (URTI)	38%	15,169
2 Watery diarrhoea*	10%	4,109
3 Skin infection	6%	2,565
4 Dental Conditions	5%	1,984
5 Influenza-like illness (ILI)	5%	1,822
- Other	36%	14,536

# Breakdown of acute health conditions

by age by gender 0-4 ■ 18 to 59 **■** > 60

UNHCR gratefully acknowledges the support of the following partners:

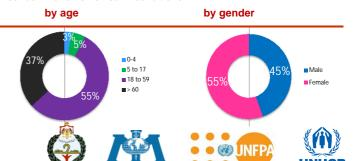
# **Chronic health conditions (%)**



## Top 5 chronic health conditions

	% morbidity	# of cases
1 Hypertension	39%	1,071
2 Diabetes	24%	680
3 Asthma	11%	315
4 Ischaemic heart disease	4%	100
5 Cardiovascular disorders (other)	3%	77
- Other	19%	534

## Breakdown of chronic health conditions











Public Health			
Health Impact	Indicator	Standard	
Crude Mortality Rate (CMR) (/1000/month)	0.3	< 0.51	
Under-five Mortality Rate (U5MR) (/1000/month)	0.7	< 1.5	
Neonatal Mortality Rate (NNMR) (/1000 livebirths)	22.2	< 14.9	X
Access and utilization			
No. of health facilities	1:7720	1:<10,000	
Total number of consultations	52,817		
Health utilisation rate	6.8	1 - 4	X
No. of consultations per trained clinician per day	53	< 50	X

100%

#### Breakdown of mental health conditions

By cause By gender By age ■ Epilepsy / seizures Severe emotional disorder, including moderate-severe 39% 0-4 10% depression Psychotic disorder 31% ■Male 46% ■5 to 17 (including mania) ■ 18 to 59 10% ■ Female ■ Intellecutal disability > 60 26% ■ Other

# Breakdown of injuries

By cause By age By gender ■Injury (burns) 25% **0**-4 ■Injury (war-related) ■ Male ■5 to 17 ■Bites (all causes) ■ 18 to 59 ■ Female **■** > 60 Assault (with weapon non-war related) Other

# In-patient and referral

In-patient department	Indicator	Standard	
Hospitalisation rate (/1000/year)	47.2	50 - 150	À
Bed occupancy rate	67%	> 75%	X
Mean length of stay for authorised discharges (days)	17		

	Indicator
Overall case fatality rate	0%
Proportion of deaths within 24 hours of admission	0%

Indicator	Standard	
29%	≥ 90%	X
16%	≥ 90%	X
99%	≥ 90%	$\sqrt{}$
100%	≥ 90%	$\sqrt{}$
18%	5 - 15%	X
3%	< 15%	
0		
0%	100%	
	29% 16% 99% 100% 18% 3%	29% ≥ 90% 16% ≥ 90% 99% ≥ 90% 100% ≥ 90% 18% 5 - 15% 3% < 15%

Postnatal care	Indicator	Standard	
Coverage of postnatal care	5%	≥ 90%	X

Sexual and Gender-based Violence			
Incidence of rape (reported cases/10,000/year)*		^	
% of rape survivors who received PEP** < 72 hours	100%	^	
% of rape survivors who received ECP*** < 120 hours	100%	^	
% of rape survivors who received STI**** prophylaxis < 2 wks	100%	^	

\*Only includes rapes reported at health facilities \*\*Post-exposure prophylaxis \*\*\*Emergency contraceptive pill \*\*\*\*Sexually transmitted infection



















