

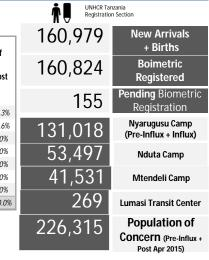
Refugee Situation in Tanzania - Statistical Report

Age and Gender Breakdown by Location (Biometric Registered)

Age	Gender		Location	**		
Cohort		Mtendeli	Nduta	Nyarugusu	TT	TT.
0-4	*	4,391	5,454	7,023	16,868	34,193
0-4	Ť	4,532	5,712	7,081	17,325	34,133
E 11	•	4,381	6,024	6,437	16,842	33,927
5-11	Ť	4,410	6,245	6,430	17,085	33,327
12-17	*	3,142	5,149	3,782	12,073	24,940
12-17	Ť	3,325	6,270	3,272	12,867	24,340
18-59	•	8,362	8,464	14,234	31,060	64.460
18-59	Ť	8,039	9,394	15,967	33,400	04,400
=>60	•	500	403	914	1,817	3,304
=>60	İ	424	382	681	1,487	5,304
	###	† 41,506	53,497	65,821		160,824
	₩.	11,983	17,658	22,194		

Population of Concern Distribution by Arrival Period

Origin	Pre-Influx Pop	Post April 2015 (Influx)									Population of		
Country	Nyarugusu	Nyarugusu		Nduta		Mtendeli		Transit Center	Total Post April 2015 (Influx)			Concern (Pre-Influx + Post	
		Arrivals	Births	Arrivals	Births	Arrivals	Births		Arrivals	Births		April 20	15)
Burundi	2,717	58,406	2,741	52,073	1,424	40,930	601	269	151,678	4,766	156,444	159,161	70.3%
Congo (DR)	62,446	4,364	144						4,364	144	4,508	66,954	29.6%
Rwanda	77	17							17		17	94	0.0%
Uganda	13	1							1		1	14	0.0%
Sudan	9											9	0.0%
Kenya	11											11	0.0%
Others	63	9							9		9	72	0.0%
	65,336	62,797	2,885	52,073	1,424	40,930	601	269	156,069	4,910	160,979	226,315	100.0%
		65,68	2	53,4	97	41,5	31						



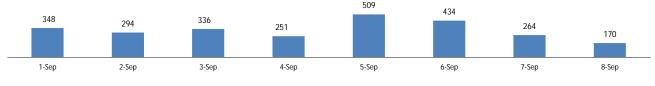
48.9%

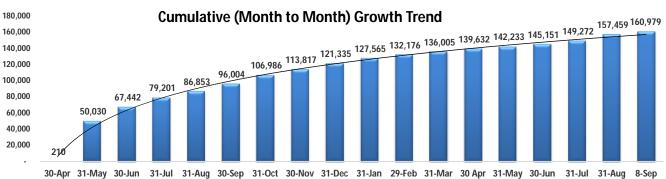


Areas of Origin (Biometric Registered)

Origin Country	Province	•	Ť	MAT	%
Burundi	Makamba		31,597	63,769	40%
	Ruyigi	11,107	11,937	23,044	14%
	Bururi	7,233	7,674	14,907	9%
	Rutana	5,094	5,580	10,674	7%
	Muyinga	5,507	5,476	10,983	7%
	Bujumbura Mairie	2,137	2,703	4,840	3%
	Cankuzo	3,210	3,318	6,528	4%
	Gitega	1,865	2,517	4,382	3%
	Kirundo	1,959	2,037	3,996	2%
	Karuzi	1,580	2,480	4,060	3%
	Bujumbura Rural	1,650	1,769	3,419	2%
	Ngozi	1,319	1,400	2,719	2%
	Kayanza	412	440	852	1%
	Cibitoke	360	408	768	0%
	Muramvya	264	406	670	0%
	Bubanza	290	343	633	0%
	Mwaro	92	138	230	0%
Congo DR	Sud Kivu (ADM1)	2,235	1,750	3,985	2%
	Nord Kivu	146	152	298	0%
	Katanga	13	24	37	0%
	Kinshasha	2	5	7	0%
	Kasai Oriental	0	3	3	0%
	Bas Congo	1	1	2	0%
Rwanda/Others	Butare	12	3	15	0%
	Kibungo	0	2	2	0%
Uganda	Others		1	1	0%
	Total	78,660	82,164	160,824	100%

Arrivals this Month (excluding Births)





The current Burundi refugee situation in Tanzania began late April 2015. The months that followed saw significantly high number of persons of concern arriving in Tanzania, mainly through Kagunga, a tiny border village along Lake Tanganyika and other entry points in Kigoma region. The population was relocated to Nyarugusu camp, which was already host to 65,000 persons of concern, mainly DR Congolese. The camp quickly ran out of capacity to host the new population, prompting the opening of a new camp, Nduta, in Kibondo district on 07-Oct-2015. Nduta's capacity has been put at 60,000. Another camp, Mtendeli in Kakonko district, also began officially receiving refugees from Burundi on 14-Jan-2016. The two new camps will host Burundian refugees, while other nationals fleeing the Burundi situation, mostly DR Congolese will continue to be hosted in Nyarugusu.