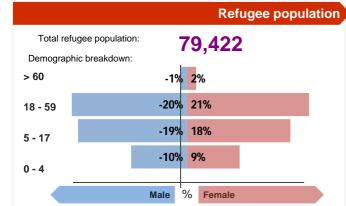
Za'atri | Jordan

Public Health Profile Second Quarter 2016

02 April - 01 July 2016



Key facts

Camp opened: July 2012

Indicators at a glance		
1 Health utilisation rate	6.8	Х
2 Number of consultations per clinician per day	27	\checkmark
3 Hospitalisation rate (/1000/year)	42.5	
4 Referral rate (/1000/month)	6.7	
5 % deliveries attended by skilled personnel	100.0%	\checkmark
6 Crude Mortality Rate (CMR) (/1000/month)	0.2	\checkmark
7 Under-five Mortality Rate (U5MR) (/1000/month)	0.2	\checkmark
8 Neonatal Mortality Rate (NNMR) (/1000 livebirths)	8.7	\checkmark

Notes

This public health profile for Za'atri refugee camp is compiled from health facility data from the following partners:

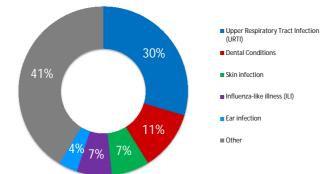
- IMC Clinic
 JHAS Clinic
 MdM Clinic
 Moroccan Field Hospital
 Saudi Clinic
- MSF Holland
 RAF Qatari Clinic
- .
- AMR Clinic 1 (Comprehensive Charitable Medical Center) AMR Clinic 2 (Maternity and Childhood Center)

Mafraq

Data is collected using standardised Health Information System (HIS) data collection and reporting tools and aims to be as accurate as possible.

Morbidity

Acute health conditions (%)

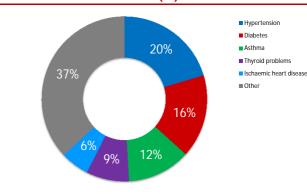


Top 5 acute health conditions

	% morbidity	# of cases
1 Upper Respiratory Tract Infection (URTI)	30%	21,570
2 Dental Conditions	11%	8,364
3 Skin infection	7%	5,253
4 Influenza-like illness (ILI)	7%	4,873
5 Ear infection	4%	2,629
- Other	41%	30,059

Breakdown of acute health conditions

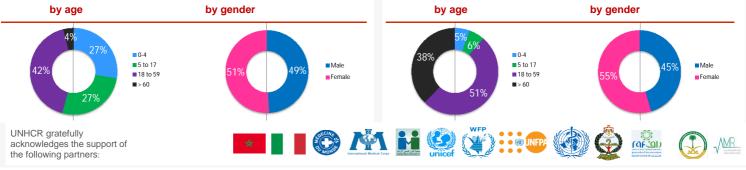
Chronic health conditions (%)



Top 5 chronic health conditions

	% morbidity	# of cases
1 Hypertension	20%	3,814
2 Diabetes	16%	3,057
3 Asthma	12%	2,317
4 Thyroid problems	8%	1,570
5 Ischaemic heart disease	6%	1,041
- Other	37%	6,915

Breakdown of chronic health conditions



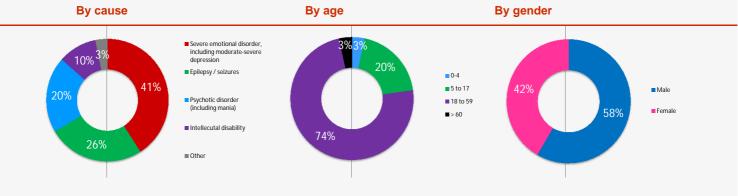
Public Health			
Health Impact	Indicator	Standard	
Crude Mortality Rate (CMR) (/1000/month)	0.2	< 0.51	\checkmark
Under-five Mortality Rate (U5MR) (/1000/month)	0.2	< 1.5	\checkmark
Neonatal Mortality Rate (NNMR) (/1000 livebirths)	8.7	< 14.9	\checkmark

%
)

Access and utilization

No. of health facilities	1:9923	1 : < 10,000	\checkmark
Total number of consultations	134,035		
Health utilisation rate	6.8	1 - 4	Х
No. of consultations per trained clinician per day	27	< 50	\checkmark

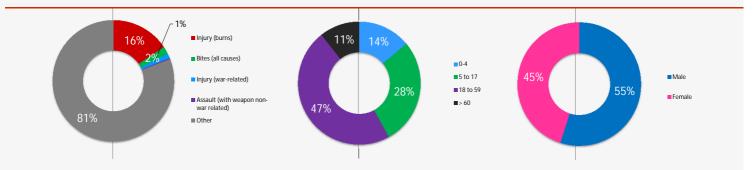
Breakdown of mental health conditions



Breakdown of injuries

By cause

By age



In-patient and referral

		l	
In-patient department	Indicator	Standard	
Hospitalisation rate (/1000/year)	42.5	50 - 150	1
Bed occupancy rate	35%	> 75%	Х
Mean length of stay for authorised discharges (days)	3.1		

Indicator Standard Overall case fatality rate 0% Proportion of deaths within 24 hours of admission 0%

By gender

Reproductive Health			
Antenatal care	Indicator	Standard	
Coverage of antenatal care (4 or more visits)	80%	≥ 90%	Х
Coverage of TT vaccination	66%	≥ 90%	Х
Coverage of anaemia screening in pregnancy	95%	≥ 90%	\checkmark
Delivery care			
Proportion of deliveries attended by skilled personnel	100.0%	≥ 90%	\checkmark
Proportion of deliveries performed by caesarean section	20%	5 - 15%	Х
Proportion of low birth weight deliveries (<2500g)	3%	< 15%	\checkmark
Maternal mortality			
Number of maternal deaths reported	0		
% of maternal deaths investigated within 48 hours	0%	100%	

Legend:

1

Postnatal care	Indicator	Standard	
Coverage of postnatal care	70%	≥ 90%	Х

Sexual and Gender-based Violence

Standard not met

Incidence of rape (reported cases/10,000/year)*	0.0	^	
% of rape survivors who received PEP** < 72 hours	10	0%	
% of rape survivors who received ECP*** < 120 hours	10	00% ^	1
% of rape survivors who received STI**** prophylaxis < 2 wks	10	0% ^	1
*Only includes rapes reported at health facilities **Post-exposure prop	nylaxis ***Emergency contracep	tive pill	



A St Standard met ndard bord ? Data missing erpret data with care

