CCCM CLUSTER

Style and Brand Guide

Guidelines for CCCM cluster communications, branding, formatting and templates







FEBRUARY 2016 | v0.4

Contents

01 Logos	03
Main cluster logos	04
Alternative logos	05
Using the logos in partnership	06
Country logos	07
What to avoid	08
02 Written communications	09
Principles	10
03 Typeface	11
Print and web typefaces	12
Typeface principles	13
04 Colours	14
Main colour palete	15
Tints	16

05 Photography	17
Photographic style	18
Ethical image use	19
Finding images	20
06 Templates and publications	21
Cluster templates	22
07 Graphics and visual elements	32
Graphs and data visualisation	33
Icons	35
08 Useful links	36
09 Appendices	37



Logos





Main cluster Logo

The main CCCM cluster logo is illustrated here. The logo can be downloaded from the Global Cluster Website (link) in .png, .pdf, .svg and .eps versions. The Logo can be used in horizontal or square form as outlined below



Horizontal Logo

The main horizontal cluster logo should be used on all publications with a light background. The website element should be retained unless absolutely necessary to remove for spacing reasons.



Square Logo

The square version of the logo can be used on documents where appropriate. This version should be sued without the tag-line.



Use of websites

If the global or a country cluster wishes to add a website to their logo, this should be done in Myriad Pro in the cluster colour palate (black for Blue logos, white for white logos). The global cluster can provide versions of the logo with country websites if required.



Alternative logos

The full colour logo should be used where possible. In certain situations, alternative versions of the logo can be used:





Black logo

Black versions of the logo can be used for black and white publications and where the full colour logo is illegible.





White logo

White versions of the logo can be used on dark backgrounds/photos and where the colour and black versions of the logo are illegible



Activated logo

An activated version of the square logo can be used for the header and footer of documents as a design element. Colour, black and white versions can be used as appropriate



Using the logo in partnership

Co-branding principles are important to signify the relationship of the cluster to other organisations that it may work with and/or produced products with. This is particularly important to illustrate the clusters' independence as an institution. The following illustrate examples of how other organisations' logos should be used in different relationship types.

Where the cluster is leading



Where the cluster is co-leading



Where there is no lead organisation:

Working together in partnership





Where co-lead agency logos are used



NB: Co-lead agencies logos should only be used where absolutely necessary and generally the cluster branding should not include lead agency visibility on a day-to-day basis to promote independence.



Country Logos

Usually, the standard logos should be used for country level CCCM cluster. Specific country versions of the horizontal logo can be used if necessary, however. The country name should be designed to fit within the grey box illustrated to the right, aligned to the bottom left corner. The country name should be in black Myraid Pro font as n the examples below.









Distort text to fit the logo Use fonts other than Myriad Pro Use fonts other than Myriad Pro Add additional elements Use fonts other than Myriad Pro Add additional elements Add Add additional elements Add add additional elements Add addit



What to avoid

To ensure consistency and integrity of the logo, the following should be avoided:



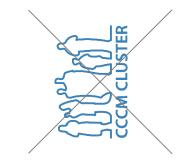
Recolouring the logo

Only the full colour, black and white version of the logo should be used.



Stretching the logo

The logo should not be stretched to fit in a publication



Rotating the logo

The logo should not be rotated to fit within design elements



Changing the text

The text of the logo should not be changed from the official versions



Making the logo illegible

The logo should not be placed on an element where it will make it illegible



Using low resolution versions

The logo should be sufficiently high resolution so that it does not appear distorted.



Written Communications





Principles

The following principles should be applied to all cluster written communications to ensure that messages are consistent and accessible to all audiences:

LANGUAGE	 English is the primary global cluster language for publications, but publications should be made accessible to audiences and translated into relevant languages where possible.
	 In line with UN conventions, British-English spellings of words should be used rather than American-English where communication is in English (colour not color, standardised not standardized, programme not program etc).
STYLE	 Simple, every-day language should be used that is accessible to all audiences and over-use of technical language and jargon should be avoided to ensure accessibility of publications
	 Written publications should use clear, concise sentences using the active rather than passive voice. Writing should generally be in the third person except where quoting directly.
ABBREVIATIONS	 Abbreviations should be avoided where possible as they can make publications inaccessible to audiences who are not familiar with them.
	 Where abbreviations are used, they must be spelled out in full the first time that they are used and then only the abbreviation used for the rest of the publication.
	 Where possible, a table of abbreviations should be included in publications to assist readers.



Typeface





Print & Web Typefaces

The cluster uses three primary typefaces in publications:

Primary design typeface

Myriad Pro is the primary design typeface for titles and graphic design elements. It should be used for logos, titles and external publications where possible

ABCDEFGHIJKLMNOPQRSTUVWXYZ abcdefghijklmnopqrstuvwxyz 1234567890@#£\$%^&*()[]{}<>?!

Primary standard typeface

Where Myriad Pro is not freely available, **Trebuchet MS** should be used in its place. This font should be available as standard on most Windows and Mac platforms and can be used for titles and text in standard office software packages.

System typeface

In situations where Myriad Pro and Trebuchet MS cannot be used due to system limitations, **Arial** can be used as a cross-platform typeface that is freely available on virtually all platforms. This should be used for standard text on websites. ABCDEFGHIJKLMNOPQRSTUVWXYZ abcdefghijklmnopqrstuvwxyz 1234567890@#£\$%^&*()[]{}<>?!

ABCDEFGHIJKLMNOPQRSTUVWXYZ abcdefghijklmnopqrstuvwxyz 1234567890@#£\$%^&*()[]{}<>?!



Typeface Principles

The following principles should be followed when using text in publications:

Distorting the typeface

The approved typefaces should not be stretched or distorted to fit in a space.

Word and letter spacing

Text should be at 100% word spacing and 0% tracking unless absolutely required.

Sizing

The absolute minimum sizing is 5pt. For body text, the standard is 11pt and the minimum is 9pt.

Title

Font usage Non-standard fonts should not be used for publications.



Simple text Overly stylised typeface manipulation should be avoided.



Non-standard colouring

Colours outside the approved colour palette should not be used for typography.



Illegible text

Text should not be placed where it will be illegible. Appropriate colour text should be used on images.



Colours





// 14

Main Colour Palette

The blue from the logo is the primary colour for the CCCM cluster. Text and items can also be used in black and white. In addition, the cluster has five secondary colours that can be used for design elements. Other colours should not be used for external publications.

Pantone: 2143 C	Pantone: 6 C	Pantone: 663 C	Pantone: 11 C
RGB: 42 135 200	RGB: 0 0 0	RGB: 255 255 255	RGB: 84 84 86
CMYK: 79 33 0 22	CMYK: 0 0 0 100	CMYK: 0 0 0 0	CMYK: 2 2 0 66
Web: #2A87C8	Web: #000000	Web: #ffffff	Web: #545456
Primary Colour	Black	White	Secondary Colour 1
Pantone: 7593 C	Pantone: 7515 C	Pantone: 7415 C	
RGB: 157 72 56	RGB: 212 140 116	RGB: 240 184 158	
CMYK: 0 54 64 38	CMYK: 0 34 45 17	CMYK: 0 23 34 6	
Web: #9d4838	Web: #d48c74	Web: #f0b89e	
Secondary Colour 2	Secondary Colour 3	Secondary Colour 4	



Tints

In addition to the primary and secondary colours, percentage tints can also be used for all the colours as outlined here.





Photography





// 17

Photographic Style

Images are vital in illustrating the work of the cluster and the reality of the operations that the cluster supports. All images used in cluster publications should be:

Respectful	Images should present affected populations in a respectful and dignified manner.
Active	Images should contain active scenes rather than passive scenes where possible.
High resolution	All images for print should be a minimum of 300 dots per inch (dpi).
On brand	Images should promote the cluster colour palette, emphasising blue if possible.
Limit agency profiling	For cluster communications, images should try to limit the visibility of one particular agency
Truthful	Images should be used to illustrate the true nature of situations and not distort them.
Non-stereotyping	Images should avoid stereotyping outdated ideas of affected or displaced populations.





Ethical image usage

Ethical capturing and use of images is essential to protect the rights, dignity and wishes of those within them. The following rules should be used in capturing and selecting images:

Protection is paramount



No image should be captured or disseminated which would risk the safety security, dignity, beliefs or wishes of those who are contained within in. Special attention should be paid to ensuring that photographs do not inadvertently reveal the faces, location, health status, activities etc of subjects where this would cause protection risks or where they may be survivors of assault or violence

Seek informed consent



Consent must be obtained from those who are the subject of images, clearly explaining to them why the picture is to be captured and how it may be used. Where possible, this should be documented in a written form. For children, consent of parents must be obtained.

Keep records



For images that are captured by cluster staff or partners, records should be kept which contain at least the date, place, names of subjects, ages, copyrights and any relevant notes or restrictions on the use of the image

Respect copyright laws



Virtually all images have some degree of copyright restrictions or considerations attached to them and it is essential that these are respected. This may involve seeking permission of the copyright holder, including attributions or refraining from editing.



Finding images

The following sources can be used to find images for cluster publications:

CCCM CLUSTER SUPPORTING DISPLACED COMMUNITIES	CCCM Cluster image library	<u>Link</u>	The Global CCCM Cluster maintains an archive of relevant images for the use in cluster publications. National cluster and partners are encouraged to submit images from field operations to the global cluster for inclusion in the library
UNHCR The UN Refugee Agency	UNHCR media library	media.unhcr.org	UNHCR maintains an image library of images from refugee and IDP operations around the world. Permission for usage of these images can be obtained through UNHCR
	IOM media library	<u>medialib.iom.int</u>	IOM maintains an image library of photographs from its field operations around the world. Permission for usage of these images can be obtained through IOM.
Photoshare	Photoshare images	www.photoshare.org	Photoshare contains a wide variety of development and humanitarian photographs which can be used for free as long as they are for non-profit purposes. Permission for use must be requested through the website and can take a few days.



Templates and publications





Cluster templates

The following is a list of primary templates for use in cluster communications at global and national cluster level. Requests for additional templates should be communicated to the Global CCCM Cluster for development. Additional operational CCCM tools, and guidance can be found on the Cluster DropBox (<u>link</u>), Cluster website (<u>link</u>), cluster GoogleDrive (<u>link</u>) and the Camp Managers Toolkit (<u>link</u>). An information Managers Toolkit is under development in early 2017 by the Global Cluster.

Presentation template	Link	Powerpoint presentation template for cluster presentations.	
Presentation library	[Under development]	Library of example slides and graphics for use in PowerPoint presentations.	
Report template	Link	Word and PowerPoint templates for internal and external cluster reports	
Meeting minutes	Link	Template document for recording meeting minutes and actions.	
Newsletter	[Under development]	Template for global and national cluster newsletters.	
Email Signature	Link	A template email signature for cluster staff to use	
Business cards	[Under development]	Template for CCCM cluster business cards for global and national cluster staff.	
Attendance sheet	Link	Template attendance sheet for recording attendance at meetings/events.	
Factsheets	Link	Template for quarterly factsheets of active CCCM cluster operations.	
Case studies	[Under development]	Template for capturing case studies from CCCM operations and clusters.	
Joint S/NFI Template	[Under development]	Template for joint S/NFI products	



Graphics and visual elements

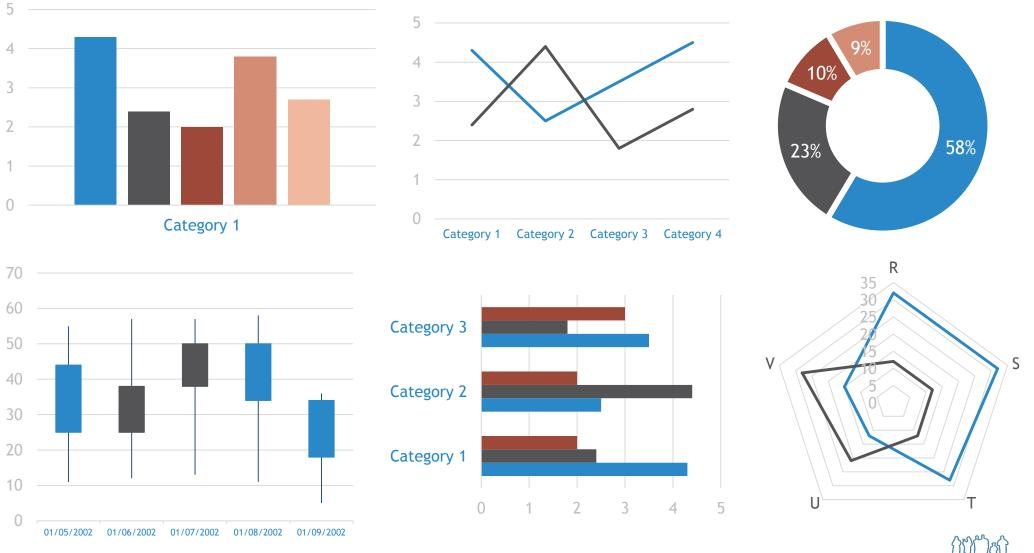




// 23

Graphs and data visualisation


Vislualisation of data should be used to illustrate and highlight isues for the reader. All graphics should be in a modern, minimalist style using the cluster colour pallete such as in the examples below. Data visualisation should always be used to illustrate a point and not to distort data.



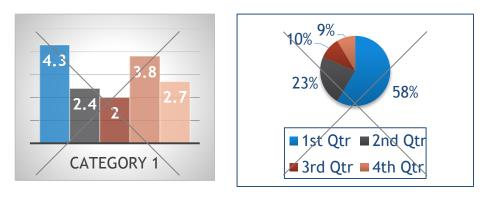
CCCM CLUSTE

Graphs and data visualisation

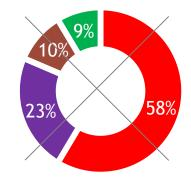
The following should all be avoided when designing graphs and data visulaisation:



Unnecessary shading and borders



Off-brand colours





Icons

Icons can be used to help draw readers attention to particular elements of a publication and to illustrate data visualisation. As a primary icon set, the Global CCCM Cluster uses the OCHA humanitarian set of icons which are available in boxed and unboxed versions. The full set of icons can be downloaded here.



Other icons can be used where the OCHA set does not have sufficient designs. Flat and minimalist style icons should be used and no 3D or overly stylised icons. A number of open source and royalty free websites can be used to source icons, including the Noun Project (<u>www.nounproject.com</u>) and OpenIconic (<u>www.useiconic.com</u>).

