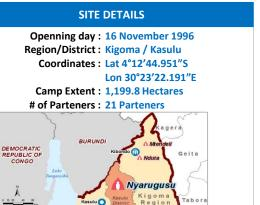
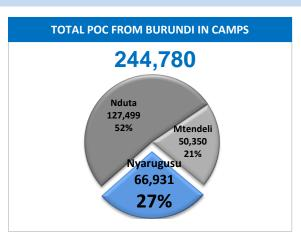
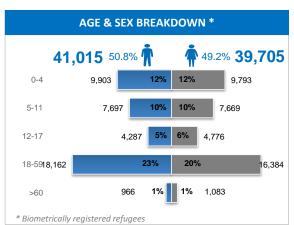
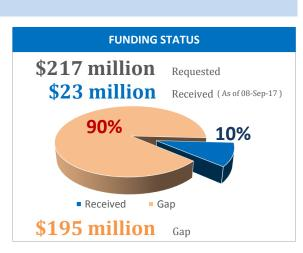


KEY FIGURES











PROTECTION

of individuals who received MSR support (PSS, legal, medical and safety)

1.050 Target:

Current: 696

34% Gap/Target:

EDUCATION

% of children aged 6-14 yrs

enrolled in primary education

75% Target:

88% Current:

Gap/Target: No gap

HEALTH

Crude Mortality Rate (CMR) - per 1,000 population/month

0.7 Target:

Current: 0.3

Gap/Target: No gap

WASH

litres of safe drinking water per persons per day

20 Target:

Current: 19.3

3.5% Gap/Target:

FOOD

% of refugees receiving timely monthly food assistance

100% Target:

Current: 99.9%

0.2% Gap/Target:

SHELTER

% of households living in adequate dwellings (Transitional Shelters)

51% Target:

42% Current:

18% Gap/Target:

% of at risk children identified screened and registered

100% Target:

100% Current:

Gap/Target: No gap Target reached or exceeded

% of children aged 15-18 enrolled in secondary education

50% Target:

Current:

Gap/Target: ① Target borderline (≥75% of the target) Under 5 Mortality Rate (U5MR) per 1,000 population/month

1.5 Target:

0.6 Current:

Gap/Target: No gap Target not met (<75% of the target)

% of households with family latrines

40% Target:

43% Current:

Gap/Target: No gap % of required food quantity distributed (2,100 kcal)

100% Target:

Current:

17% Gap/Target:

of educational facilities constructed or improved

2 Target:

Current:

50% Gap/Target:

UNHCR Tannzania gratefully acknowledges generous support from following donors

Government of Ireland
















NRC

NORWEGIAN REFUGEE COUNCII









Good Neighbors







