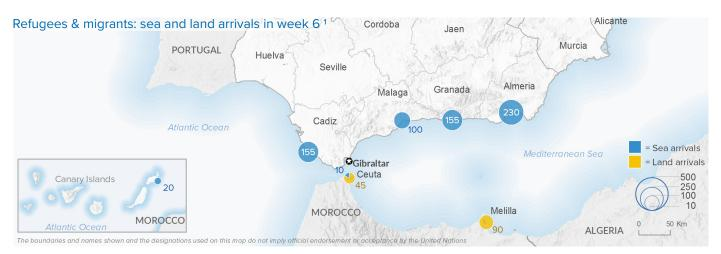


SPAIN Weekly snapshot - Week 6 (4 - 10 Feb 2019)

The charts below are based on figures from the Ministry of Interior and UNHCR estimates. All figures are provisional and subject to change



Total Sea and Land

5,463 Arrivals as of 10 Feb 2019²

+101% Dif. 2018

Arrivals Week 6 Dif. last week: +346% Dif. 2018: +111%

Avg. daily arrivals Week 61 Dif. 2018: +111%

596 Avg. weekly arrivals in Feb so far¹ Dif. 2018: +57%

Dif. 2018 669

Sea

Arrivals Week 61 Dif. last week: +1,116% Dif. 2018: +143%

Avg. daily arrivals Week 61 Dif. 2018: +143%

468 Avg. weekly arrivals in Feb so far1 Dif. 2018: +70%

Land (Ceuta & Melilla)

690 Arrivals as of 10 Feb 2019²

Dif. 2018

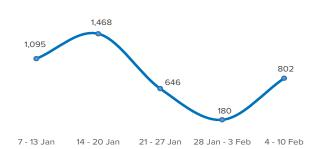
133 Arrivals Week 61 Dif. last week: +6%

Dif. 2018: +28%

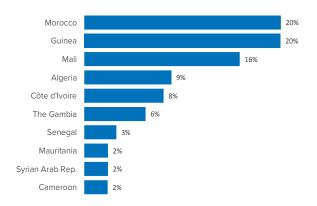
Avg. daily arrivals Week 61 Dif. 2018: +28%

Avg. weekly arrivals in Feb so far1 Dif. 2018: +23%

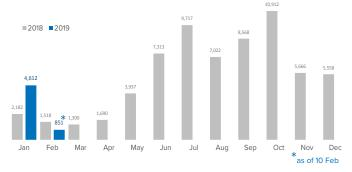
Sea and land arrivals during the last five weeks ¹



Most common nationalities, Jan-Dec 2018 ²



Arrivals per month ²



Demographic breakdown, Jan-Dec 2018 ²

