

Public Health Profile Fourth Quarter 2018 29 September - 28 December 2018 **Key facts** Camp opened: **July 2012**

Indicators at a glance X 6.9 1 Health utilisation rate $\sqrt{}$ 2 Number of consultations per clinician per day 41 4.1 3 Hospitalisation rate (/1000/month) 4 % deliveries attended by skilled personnel 99.6% 5 Crude Mortality Rate (CMR) (/1000/month) 0.1 6 Under-five Mortality Rate (U5MR) (/1000/month) 0.2 7 Neonatal Mortality Rate (NNMR) (/1000 livebirths) 8.9

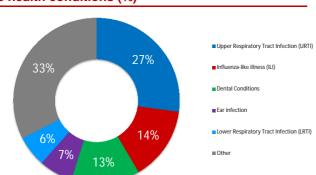
Notes

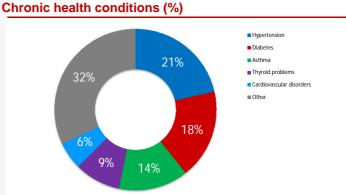
This public health profile for Za'atri refugee camp is compiled from health facility data from the following partners:

- IMC Clinic
 JHAS Maternity Clinic
- Moroccan Field Hospital Nidaa Al Khair Clinic
- Saudi Clinic
- IRC Clinic
 AMR Clinic 1 (Comprehensive Charitable Medical Center)
 AMR Clinic 2 (Maternity and Childhood center)

Morbidity

Acute health conditions (%)





Data is collected using standardised Health Information System (HIS) data collection and

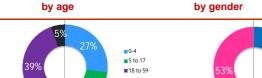
Top 5 acute health conditions

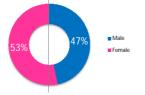
	% morbidity	# of cases
1 Upper Respiratory Tract Infection (URTI)	27%	19,191
2 Influenza-like illness (ILI)	14%	10,173
3 Dental Conditions	13%	9,426
4 Ear infection	7%	4,637
5 Lower Respiratory Tract Infection (LRTI)	6%	4,277
- Other	33%	22.974

Top 5 chronic health conditions

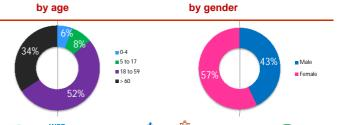
	% morbidity	# of cases
1 Hypertension	21%	5,096
2 Diabetes	18%	4,277
3 Asthma	14%	3,302
4 Thyroid problems	9%	2,207
5 Cardiovascular disorders	5%	1,296
- Other	32%	7,620

Breakdown of acute health conditions





Breakdown of chronic health conditions



UNHCR gratefully acknowledges the support of the following partners:























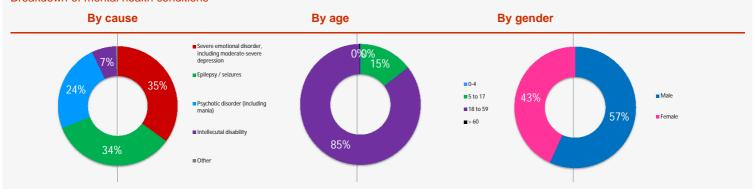




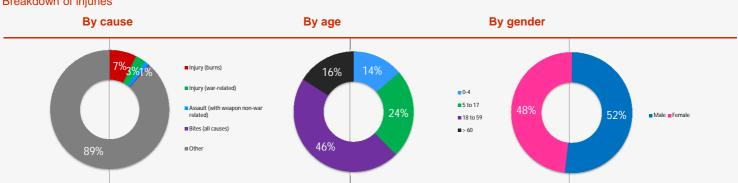
Public Health			
Health Impact	Indicator	Standard	
Crude Mortality Rate (CMR) (/1000/month)	0.1	< 0.51	V
Under-five Mortality Rate (U5MR) (/1000/month)	0.2	< 1.5	\checkmark
Neonatal Mortality Rate (NNMR) (/1000 livebirths)	8.9	< 14.9	\checkmark
Access and utilization			
No. of health facilities	1:9801	1:<10,000	\checkmark
Total number of consultations	135,937		
Health utilisation rate	6.9	1 - 4	X
No. of consultations per trained clinician per day	41	< 50	\checkmark

Indicator
0
100%
26,206

Breakdown of mental health conditions



Breakdown of injuries



In-patient and referral In-patient department Hospitalisation rate (/1000/year) 48.8 50 - 150 Bed occupancy rate 37% > 75%

Mean length of stay for authorised discharges (days)

	Indicator Standard
Overall case fatality rate	0.1%
Proportion of deaths within 24 hours of admission	100%

Reproductive Health			
Antenatal care	Indicator	Standard	
Coverage of antenatal care (4 or more visits)	86%	≥ 90%	X
Coverage of TT vaccination	86%	≥ 90%	X
Coverage of anaemia screening in pregnancy	89%	≥ 90%	X
Delivery care			
Proportion of deliveries attended by skilled personnel	99.6%	≥ 90%	\checkmark
Proportion of deliveries performed by caesarean section	37%	5 - 15%	X
Proportion of low birth weight deliveries (<2500g)	1%	< 15%	
Maternal mortality			
Number of maternal deaths reported	0		
% of maternal deaths investigated		100%	

Sexual and Gender-based Violence			
Incidence of rape (reported cases/10,000/year)*	1.0		^
% of rape survivors who received PEP** < 72 hours	100%	100%	^
% of rape survivors who received ECP*** < 120 hours	100%	100%	^

104%

100%

*Only includes rapes reported at health facilities **Post-exposure prophylaxis ***Emergency contraceptive pill ****Sexually transmitted infection

% of rape survivors who received STI**** prophylaxis < 2 wks





1.4





Postnatal care

Coverage of postnatal care



100%



≥ 90% √