

# **Public Health Profile** First Quarter 2018 30 December 2017 - 30 March 2018 **Key facts** Camp opened: July 2012

#### Indicators at a glance X 9.6 1 Health utilisation rate $\sqrt{}$ 2 Number of consultations per clinician per day 48 3 Hospitalisation rate (/1000/month) 3.9 4 % deliveries attended by skilled personnel 100% 5 Crude Mortality Rate (CMR) (/1000/month) 0.3 6 Under-five Mortality Rate (U5MR) (/1000/month) 0.4 7 Neonatal Mortality Rate (NNMR) (/1000 livebirths) 11.2

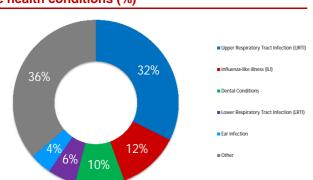
#### **Notes**

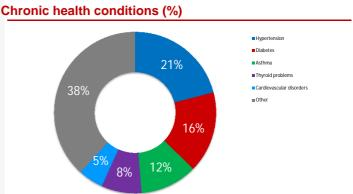
This public health profile for Za'atri refugee camp is compiled from health facility data from the following partners:

- IMC Clinic JHAS Clinic
- Moroccan Field Hospital RAF Qatari Clinic
- Saudi Clinic
- IRC Clinic
  AMR Clinic 1 (Comprehensive Charitable Medical Center)
- AMR Clinic 2 (Maternity and Childhood center)

**Morbidity** 

# Acute health conditions (%)





Data is collected using standardised Health Information System (HIS) data collection and

## Top 5 acute health conditions

	% morbidity	# of cases
1 Upper Respiratory Tract Infection (URTI)	32%	31,611
2 Influenza-like illness (ILI)	12%	11,688
3 Dental Conditions	10%	9,339
4 Lower Respiratory Tract Infection (LRTI)	6%	5,368
5 Ear infection	4%	4,152
- Other	36%	35,333

Top 5 chronic health conditions

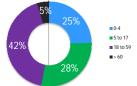
Breakdown of chronic health conditions

by age

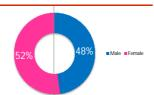
	% morbidity	# of cases
1 Hypertension	21%	5,736
2 Diabetes	16%	4,460
3 Asthma	11%	3,131
4 Thyroid problems	8%	2,204
5 Cardiovascular disorders	5%	1,362
- Other	38%	10,465

### Breakdown of acute health conditions





UNHCR gratefully acknowledges the support of the following partners:











■5 to 17

■18 to 59







by gender



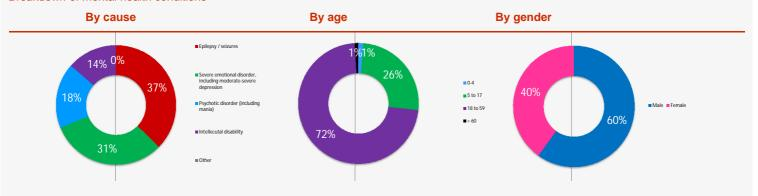




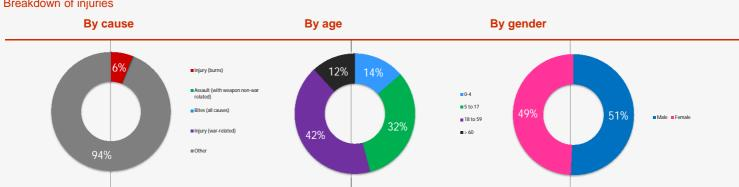
Public Health			
Health Impact	Indicator	Standard	
Crude Mortality Rate (CMR) (/1000/month)	0.3	< 0.51	<b>V</b>
Under-five Mortality Rate (U5MR) (/1000/month)	0.4	< 1.5	$\checkmark$
Neonatal Mortality Rate (NNMR) (/1000 livebirths)	11.2	< 14.9	$\checkmark$
Access and utilization			
No. of health facilities	1:9505	1:<10,000	$\checkmark$
Total number of consultations	181,762		
Health utilisation rate	9.6	1 - 4	X
No. of consultations per trained clinician per day	48	< 50	$\checkmark$

Outbreak Alert and Response	Indicator
Number of outbreaks reported	0
% of outbreaks investigated within 48 hours	100%
Laboratory	
Number of laboratory samples	39,045

#### Breakdown of mental health conditions



#### Breakdown of injuries



#### In-patient and referral In-patient department Hospitalisation rate (/1000/year) 46.4 50 - 150 Bed occupancy rate 22% > 75% Mean length of stay for authorised discharges (days) 0.9

	Indicator	
Overall case fatality rate	0%	
Proportion of deaths within 24 hours of admission	0%	

Reproductive Health			
Antenatal care	Indicator	Standard	
Coverage of antenatal care (4 or more visits)	73%	≥ 90%	X
Coverage of TT vaccination	71%	≥ 90%	X
Coverage of anaemia screening in pregnancy	94%	≥ 90%	$\checkmark$
Delivery care			
Proportion of deliveries attended by skilled personnel	100%	≥ 90%	$\checkmark$
Proportion of deliveries performed by caesarean section	42%	5 - 15%	X
Proportion of low birth weight deliveries (<2500g)	0%	< 15%	$\sqrt{}$
Maternal mortality			
Number of maternal deaths reported	1		
% of maternal deaths investigated	100%	100%	

Sexual and Gender-based Violence				
Incidence of rape (reported cases/10,000/year)*	0.0		^	1
% of rape survivors who received PEP** < 72 hours		100%	^	M
% of rape survivors who received ECP*** < 120 hours		100%	^	-
% of rape survivors who received STI**** prophylaxis < 2 wks		100%	^	

70%

\*Only includes rapes reported at health facilities \*\*Post-exposure prophylaxis \*\*\*Emergency contraceptive pill 
\*\*\*\*Sexually transmitted infection









Postnatal care Coverage of postnatal care





≥ 90% X