

ActivityInfo report covering January - December 2019

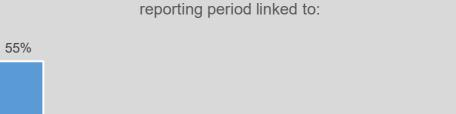
COLLECTIVE?	Yes	< Select 'yes' to only display collective evictions
YEAR	2019	< Use this filter (* means ALL)

KEY FIGURES		
No. of actual evictions during reporting period	84	
Individuals affected by actual evictions	4,409	(based on actual evictions enacted during reporting period)
Families affected by actual evictions	957	(based on actual evictions enacted during reporting period)
Individuals remaining at risk of eviction	8,649	(based on eviction notices issued during preceding 12 months (1 Jan 19 - 31 Dec 19)
No. of new eviction notices during reporting period	170	
Individuals affected by new eviction notices	25,016	(based on new eviction notices issued during reporting period)

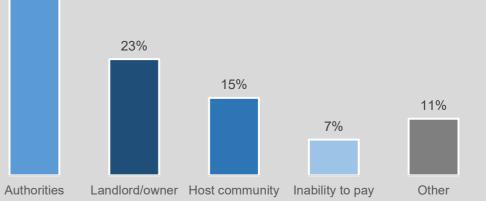
Alleged reason of new eviction notices issued during reporting period

N.B. Some eviction notices have multiple alleged reasons; hence, the sum total of the breakdowns below is more than 100%.

Authorities	
Authority's order based on security reasons	7.6%
Authority's order based on environmental reasons	42.9%
Municipal Development Plan	2.4%
MoIM Directive	0.6%
Not abiding by municipality curfew	0.0%
Presence of illegal and/or hard structures	9.4%
Landlord/owner	
Tension with landlord	7.1%
Non-compliance with landlord's exploitative conditions	0.0%
Owner reappropriating property for alternative/personal use	15.3%
Other breach of contract by landlord(s)	0.6%
Host community	
Tension with host community	11.8%
Complaints from neighbours	6.5%
Not abiding by political group's curfew	0.0%
Syrian refugee committed a crime in area	2.4%
Inability to pay	
Inability to pay rent	7.1%
Inability to pay for regularization of residency	0.0%
Inability to pay unlawful taxes	0.0%
<u>Other</u>	
Contract expired	2.9%
Other breach of contract by tenant(s)	1.2%
Discrimination (nationality/religion)	1.8%
Structural reasons related to safety	1.2%
Lack of legal residency and/or requirement for sponsorship	4.1%
Unknown	0.0%



Alleged reason of new eviction notices issued during



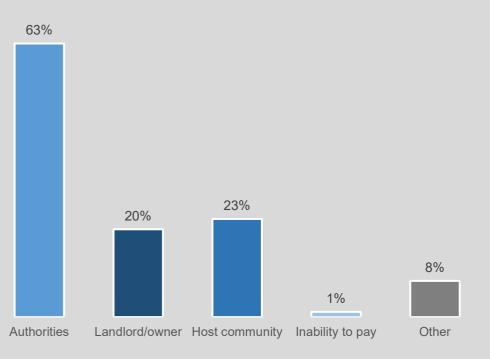
N.B. An eviction notice can be related to reasons falling into more than one category (e.g. both Authorities and Landlord).

Alleged reason of actual evictions ocurred during reporting period

N.B. Some evictions have multiple alleged reasons; hence, the sum total of the breakdowns below is more than 100%. Authorities

Authority's order based on security reasons	6.0%
Authority's order based on environmental reasons	51.2%
Municipal Development Plan	3.6%
MoIM Directive	1.2%
Not abiding by municipality curfew	0.0%
Presence of illegal and/or hard structures	11.9%
Landlord/owner	
Tension with landlord	3.6%
Non-compliance with landlord's exploitative conditions	0.0%
Owner reappropriating property for alternative/personal use	16.7%
Other breach of contract by landlord(s)	0.0%
Host community	
Tension with host community	15.5%
Complaints from neighbours	10.7%
Not abiding by political group's curfew	0.0%
Syrian refugee committed a crime in area	3.6%
Inability to pay	
Inability to pay rent	1.2%
Inability to pay for regularization of residency	0.0%
Inability to pay unlawful taxes	0.0%
<u>Other</u>	
Contract expired	1.2%
Other breach of contract by tenant(s)	1.2%
Discrimination (nationality/religion)	1.2%
Structural reasons related to safety	2.4%
Lack of legal residency and/or requirement for sponsorship	2.4%
Unknown	0.0%

Alleged reason of actual evictions ocurring in reporting period linked to:



N.B. An eviction can be related to reasons falling into more than one category (e.g. both Authorities and Landlord).

ActivityInfo report covering January - December 2019

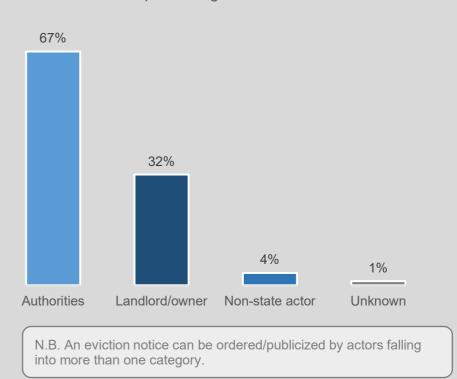


Main actors involved in ordering new eviction and/or publicizing eviction notice

N.B. Some evictions have multiple actors involved in ordering/publicizing; hence, the sum total of the breakdowns below is more than 100%.

Autionities	
Lebanese Armed Forces (LAF)	1.8%
Internal Security Forces (ISF)	11.8%
Litani River Authority (LRA)	24.7%
Municipality officials	35.9%
Military Intelligence	2.9%
General Security Office	0.0%
District Commissioner	0.0%
Governor	8.2%
Mokhtar	0.0%
Other state agent	4.7%
Landlord/owner	
Landlord	31.8%
Non-state actor	
Political party/entity	0.0%
Religious authority	0.0%
Family member	1.2%
Other non-state agent	2.4%
Unknown	
Unknown	1.2%

Main actors involved in ordering new eviction and/or publicizing eviction notice

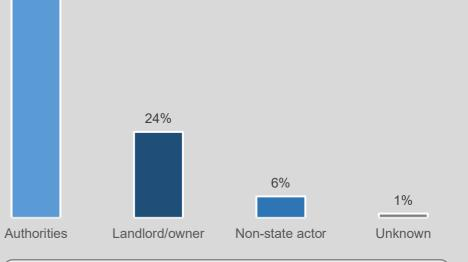


Main actors involved in implementing actual eviction during reporting period (multi-select)

N.B. Some evictions have multiple implementing actors; hence, the sum total of	the breakdowns below can be more than 100%.		
Authorities			
Lebanese Armed Forces (LAF)	6.0%		
Litani River Authority (LRA)	34.5%		
Internal Security Forces (ISF)	28.6%		
Municipality officials	27.4%		
Military Intelligence	6.0%		
General Security Office	0.0%		
District Commissioner	0.0%		
Governor	4.8%		
Mokhtar	0.0%		
Other state agent	4.8%		
Landlord/owner			
Landlord	23.8%		
Non-state actor			
Political party/entity	0.0%		
Religious authority	0.0%		
Family member	0.0%		
Other non-state agent	2.4%		
<u>Unknown</u>			
Unknown	1.2%		

Main actors involved in implementing actual eviction during reporting period

73%



N.B. An eviction can be implemented by actors falling into more than one category.

Type of housing (at time of actual eviction) (multi-select)

N.B. Some evictions concern multiple types of housing; hence, the sum total of the following % breakdowns is more than 100%.

Residential

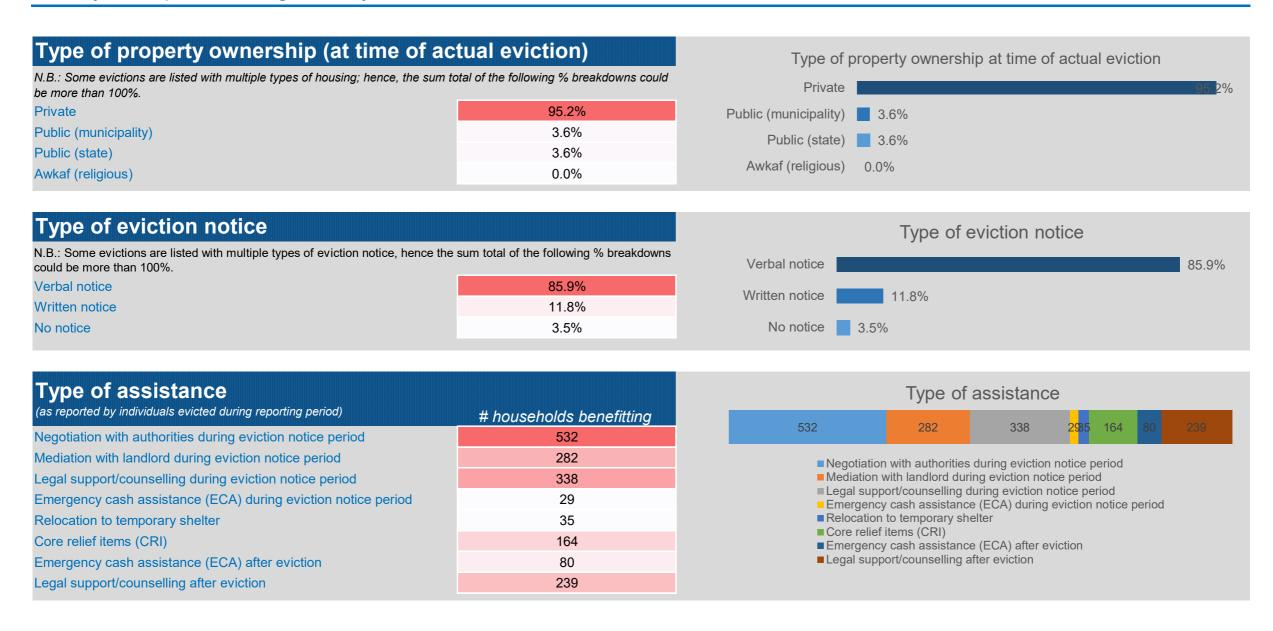
Apartment/house	22.6%
Concierge's room in residential building	1.2%
Non-residential	
Garage	1.2%
Active construction site	1.2%
Agricultural/engine/pump room	8.3%
Factory	0.0%
Farm	1.2%
Hotel room	0.0%
School	1.2%
Shop	3.6%
Warehouse	3.6%
Workshop	2.4%
<u>Non-permanent</u>	
Tent	71.4%
Prefab unit	6.0%



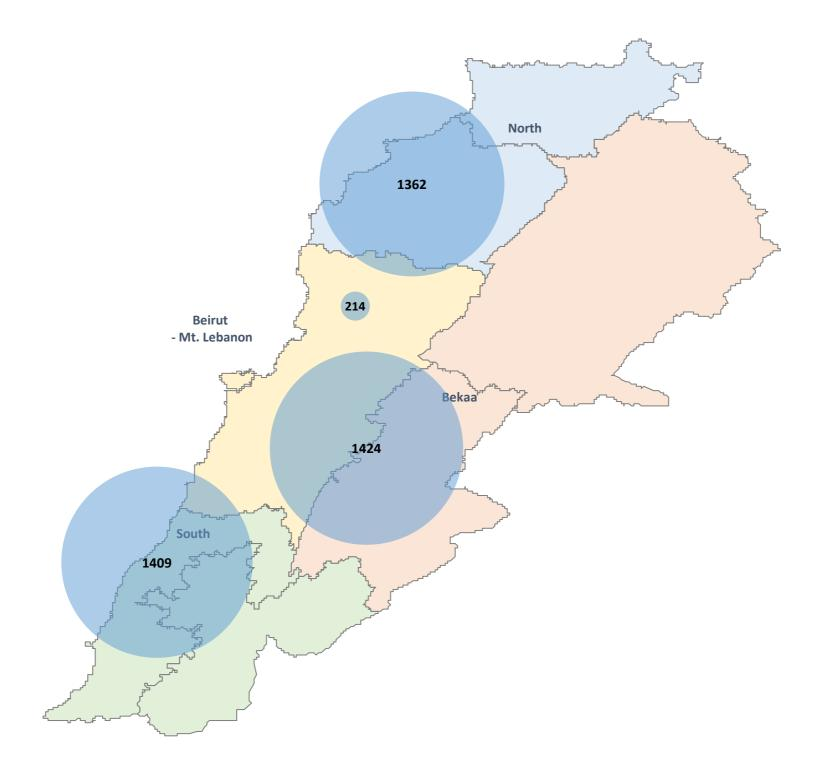
Type of housing at time of actual eviction

ActivityInfo report covering January - December 2019





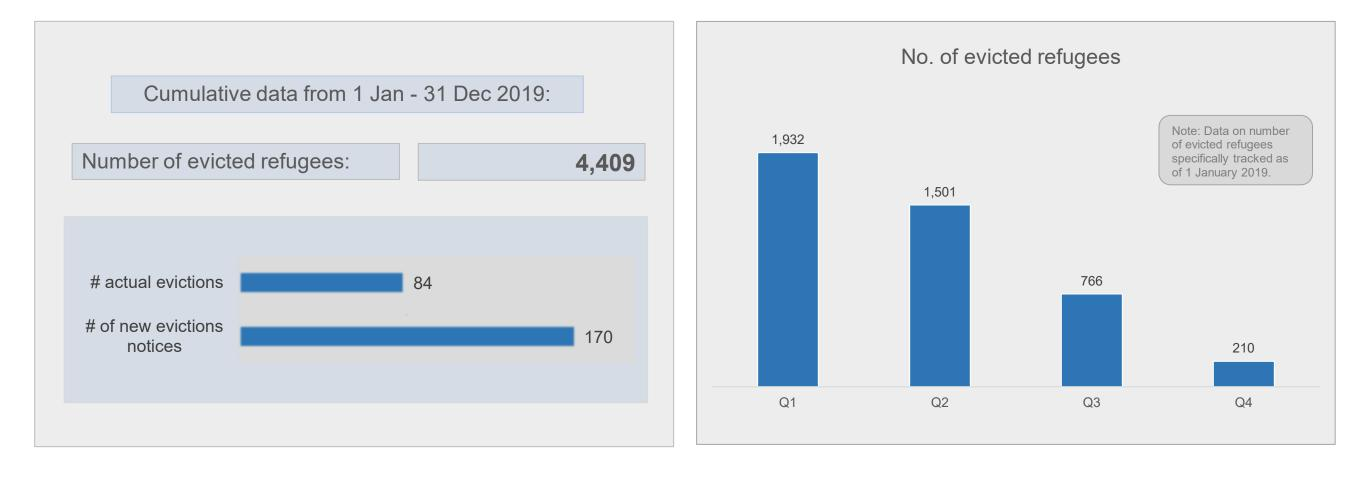
No. of evicted individuals per field area Jan - Dec 2019

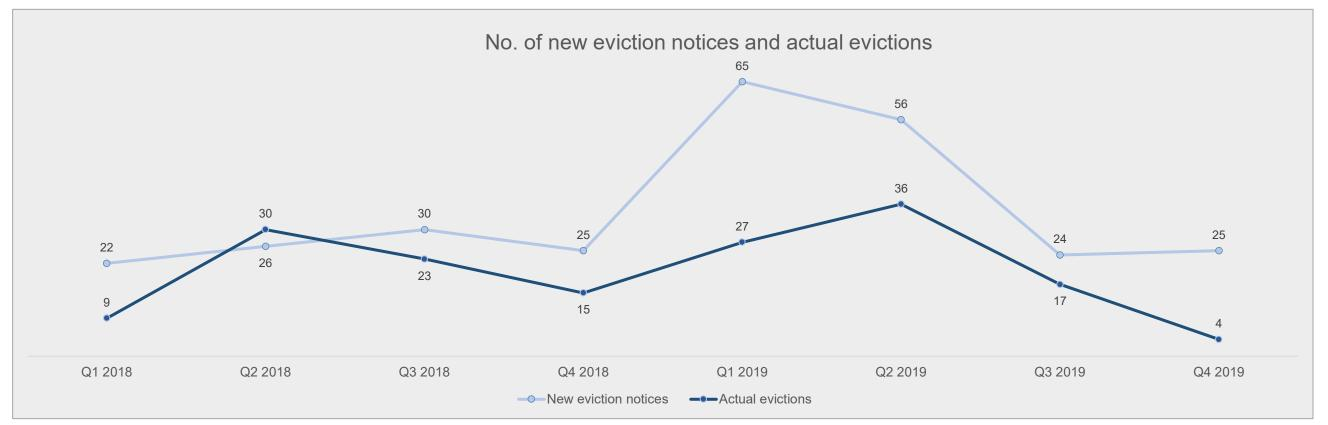


ActivityInfo report covering January - December 2019



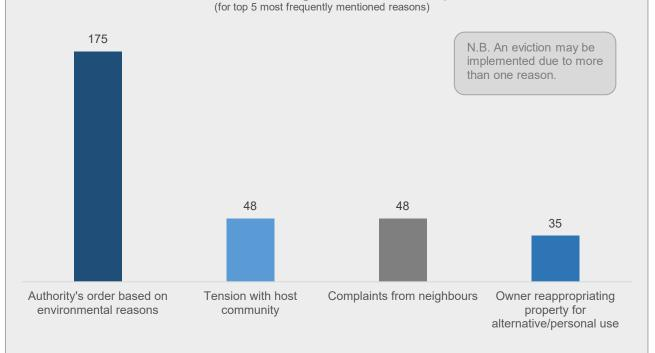
Trends Charts on Collective Evictions

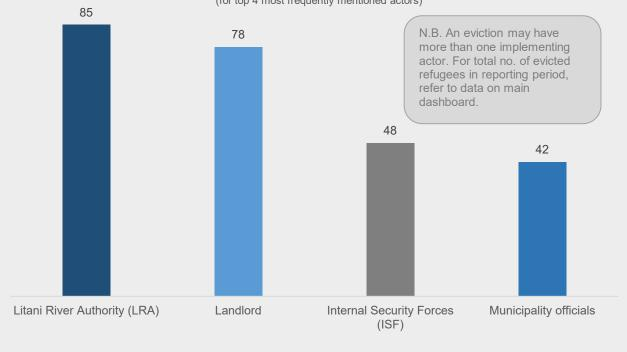


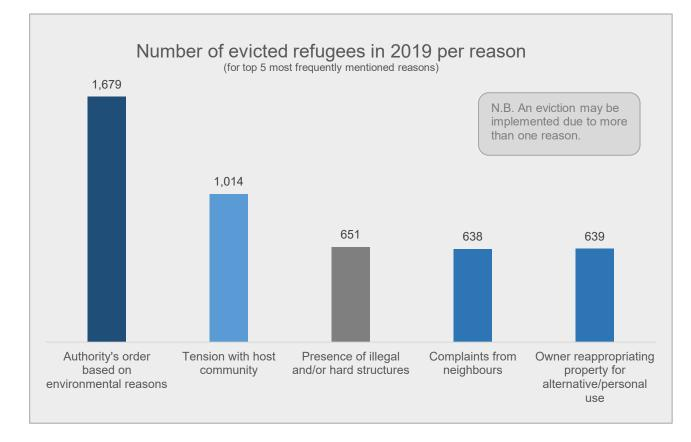


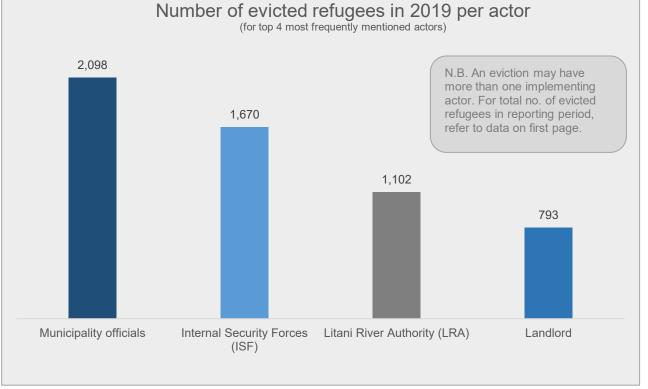
Number of evicted refugees in Q4 2019 per reason

Number of evicted refugees in Q4 2019 per actor





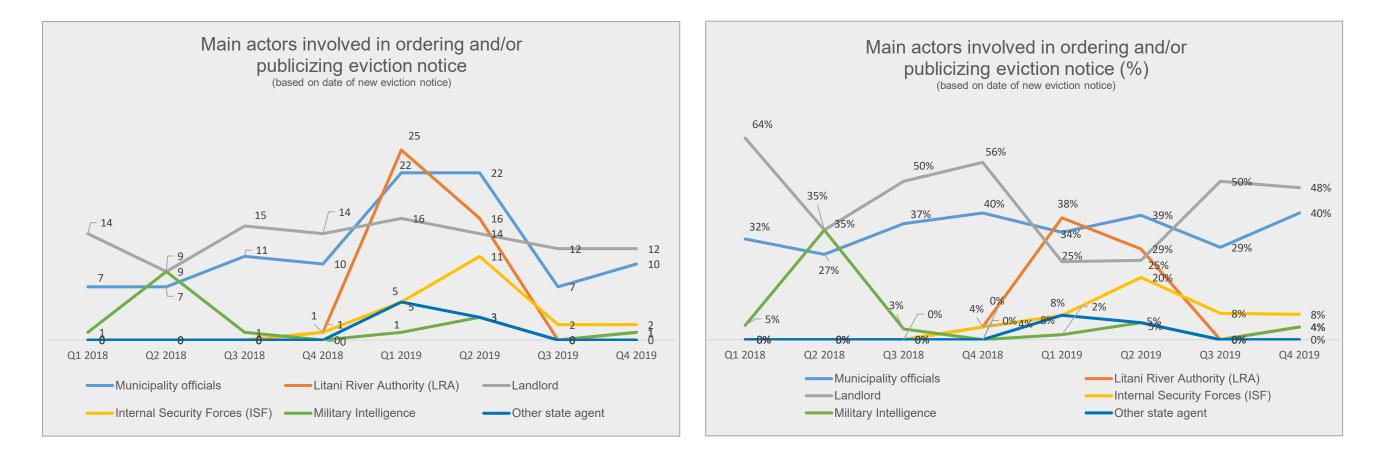


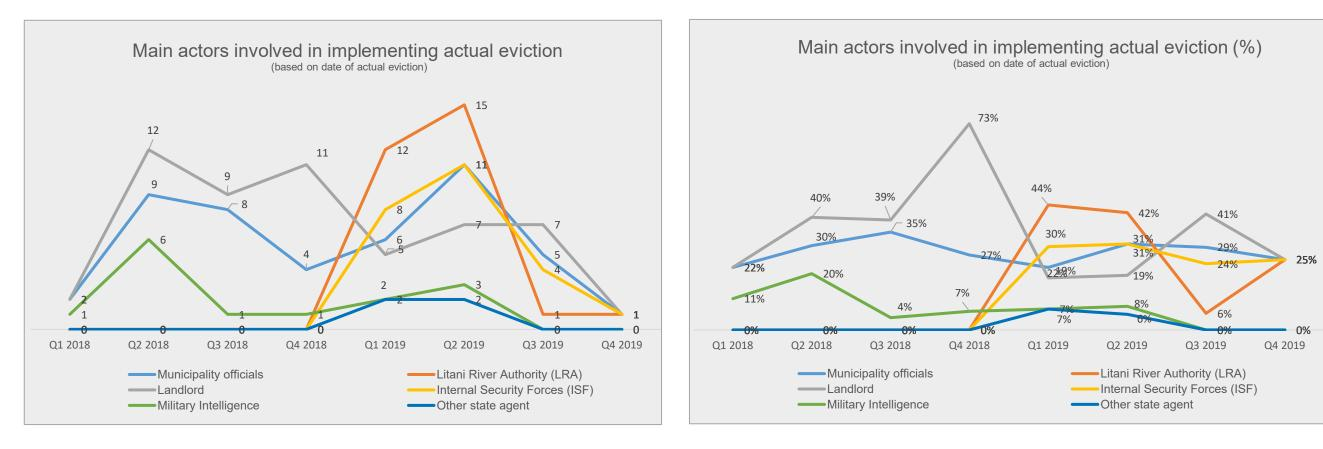


ActivityInfo report covering January - December 2019



Trends Charts on Collective Evictions





Main reasons for new eviction notices (based on date of new eviction notice) Main reasons for new eviction notices (%) (based on date of new eviction notice)

