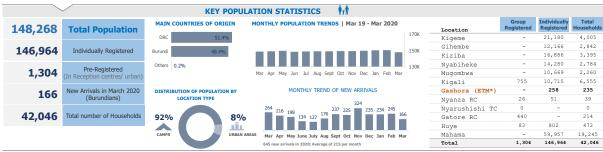
UNHCR Rwanda - Monthly Population Statistics

as of 31st March 2020







DEMOGRAPHICS



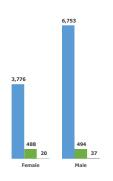


Age (yea:	0-4	5-11	12-17	18-59	60+	Total	Percentage
Female	12,099	13,953	10,644	34,810	3,162	74,668	51%
Male	12,262	14,416	10,831	32,400	2,387	72,296	49%
Total	24,361	28,369	21,475	67,210	5,549	146,964	
	16.6%	19.3%	14.6%	45.78	3.8%	Average f 3.5	amily size

COUNTRIES OF ORIGIN

	0 - 4	years	5 - 11	years	12 - 1	7 years	18 - 5	9 years	60+ y	ears	Total
intry of Origin	F	М	F	М	F	М	F	М	F	М	Total
Afghanistan	0	0	0	0	0	0	1	1	0	0	2
Angola	1	0	1	0	0	0	4	1	1	0	8
Burundi**	6,322	6,385	6,233	6,694	4,200	4,339	15,187	19,036	1,114	880	70,390
Chad	0	0	0	0	0	1	1	3	0	0	5
Central Africa	0	0	0	0	0	0	0	1	0	0	1
Cameroon	0	0	1	0	1	1	1	3	0	0	7
DR Congo	5,770	5,871	7,711	7,719	6,422	6,384	19,580	13,243	2,047	1,505	76,252
Eritrea*	2	4	2	0	20	87	23	76	0	0	214
Ethiopia*	0	0	0	0	1	2	3	3	0	1	10
Guinea	0	0	0	0	0	0	0	1	0	0	1
Haiti	0	0	0	1	0	0	0	0	0	0	1
Kenya	0	0	0	0	0	0	0	1	0	0	1
Somalia*	3	1	2	1	0	14	8	11	0	1	41
South Sudan	0	1	1	0	0	0	1	8	0	0	11
Sudan*	0	0	0	1	0	3	1	12	0	0	17
Tanzania	1	0	1	0	0	0	0	0	0	0	2
Uganda	0	0	1	0	0	0	0	0	0	0	1
Total	12,099	12,262	13,953	14,416	10,644	10,831	34,810	32,400	3,162	2,387	146,96

URBAN POPULATION (GENDER AND NATIONALITY)



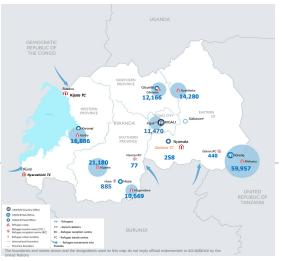
PFFUGEES* FROM DEMOCRATIC REP. OF THE CONGO

Areas of orig	in	
North Kivu	67,453	88.5%
South Kivu	6,601	8.7%
Haut-Katang	1,279	1.7%
Ituri	144	0.2%
Maniema	127	0.2%
Kasai Orien	22	0.0%
Mai-Ndombe	11	0.0%
Equateur	7	0.0%
Kongo Centr	7	0.0%
Other	601	0.8%
Total	76.252	

REFUGEES*	FROM	BURUNDI

Areas of origin		
Kirundo	41,240	58.6%
Bujumbura Mairi	11,439	16.3%
Muyinga	8,493	12.1%
Ngozi	2,841	4.0%
Karuzi	1,243	1.8%
Cibitoke	749	1.1%
Kayanza I	830	1.2%
Ruyigi	529	0.8%
Gitega	482	0.7%
Bubanza	302	0.4%
Other	2,242	3.2%
Total	70,390	

POPULATION DISTRIBUTION BY LOCATION IN RWANDA



	SPECIEIC	PROTECTION	NEED
_			
	Includes	asyrum-seeke	110

ecific Need		
Child at risk	571	2.4%
Disability	4,941	20.4%
Family unity	511	2.1%
Older person at risk	2,019	8.3%
Serious medical condi	7,674	31.7%
SGBV	1,064	4.4%
Single parent	2,512	10.4%
LPPN	694	2.9%
Torture	628	2.6%
UASC	1,605	6.6%
Woman at risk	2,006	8.3%
Total	24,225	

FAMILY SIZE BREAKDOWN 1 2 9% 3 **10%** 4 11% 5 9% 6 8%

	070
8	4%
9	3%
10	1%
>10	1%

ETM BREAKDOWN BY COO AND GENDER

ountry of Origin (ETM)	Female	Male	Total
Eritrea	45	158	203
Somalia	10	22	32
Sudan	1	14	15
South Sudan	0	1	1
Ethiopia	4	3	7
Total	60	198	258

An individual may have more than one specific need