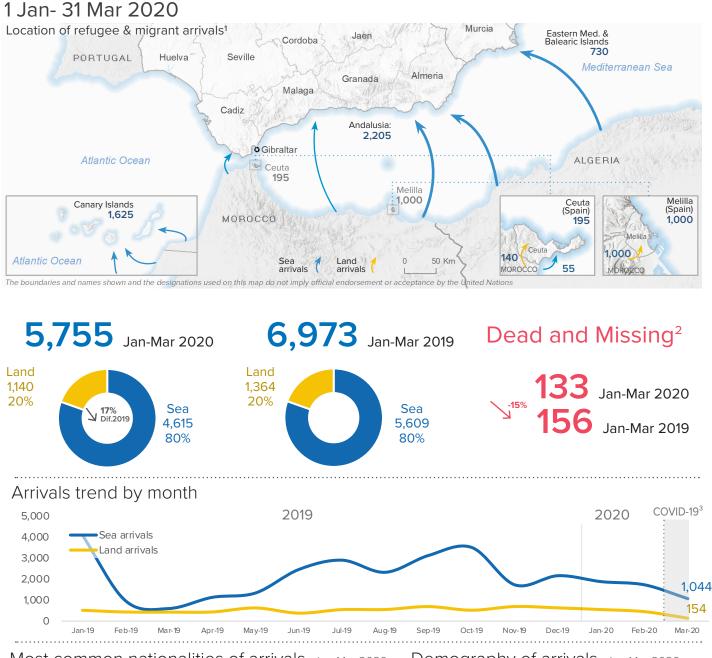
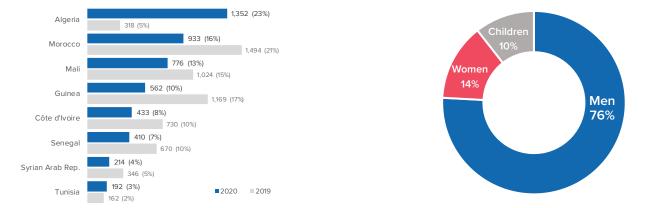


SPAIN SEA AND LAND ARRIVALS



Most common nationalities of arrivals, Jan-Mar 2020 Demography of arrivals, Jan-Mar 2020



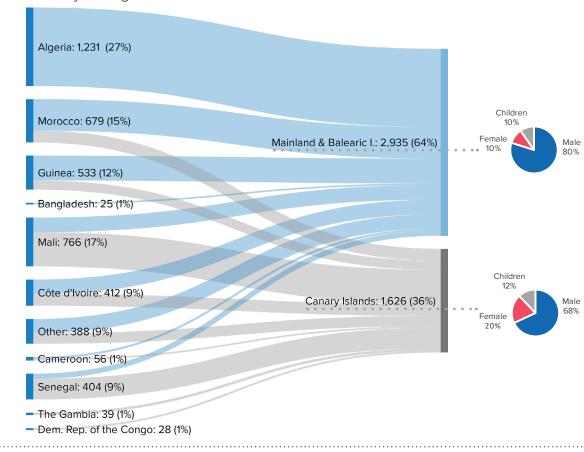
The charts in this document are based on figures from the Ministry of Interior and UNHCR estimates. All figures are provisional and subject to change. The figures depicted here do not include arrivals to Spain by air.

¹Arrivals in the Andalusian Coast (Strait of Gibraltar, Malaga, Motril and Almeria) are based on UNHCR estimates.

²Includes events that took place on the Western Mediterranean route as well as the Western African route to the Canary Islands. ³Due to COVID-19 situation border restrictions were applied.



ARRIVALS to Andalusia, Eastern Med.⁴ & Canary Islands: 4,561 Jan-Mar 2020



Country of origin and arrival location

ARRIVALS to Ceuta & Melilla⁵: 1,194 Jan-Mar 2020

Ceuta: country of origin

Morocco: 141 (73%)	Ceuta: 194
Algeria: 46 (24%)	00.6
— Guinea: 5 (3%) — Senegal: 2 (1%)	
Melilla: country of origin	
Syrian Arab Rep.: 205 (21%)	
Tunisia: 191 (19%)	
Morocco: 113 (11%)	Children 13%
Egypt: 103 (10%)	Melilla: 1,000 12% Male 75%
Algeria: 68 (7%)	
Yemen: 64 (6%)	
St. of Palestine: 52 (5%)	
– Guinea: 24 (2%)	
Other: 180 (19%)	

⁴Eastern Med. includes Catalonia, Valencian Community and Murcia.

⁵Ceuta & Melilla sea and land arrivals. Includes only accompanied children data. Unaccompanied separated children data unavailable.