



Camp profile focused for the effective and efficient coordination at camp level; continuity of service monitoring as per the minimum or sectors' standard; care and maintenance of the service provisions; and immediate future planning for bridging the gaps.

In collaboration with



brac actionaid (2) ACTED





Index of camp profiles

Camp name	SMS agency	Page no.
Camp 1E	ACTED	■ 1-3
■ Camp 1W	ACTED	■ 4-6
Camp 2E	BRAC	■ 7-9
Camp 2W	BRAC	■ 10-12
Camp 3	ACTED	13-15
Camp 4	ACTED	16-18
Camp 4 Extension	ACTED	■ 19-21
Camp 5	BRAC	22-24
Camp 6	■ BRAC	■ 25-27
Camp 7	■ BRAC	28-30
Camp 17	■ BRAC	■ 31-33
Camp 21	Action Aid Bangladesh	■ 34-36
Camp 26	Action Aid Bangladesh	■ 37-39
Camp 27	Action Aid Bangladesh	■ 40-42
Kutupalong RC	■ BRAC	43-45
Nayapara RC	 Action Aid Bangladesh 	■ 46-48

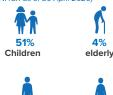
April 2020

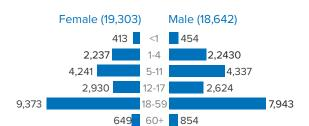
Refugees (individuals) by age and gender breakdown

52%

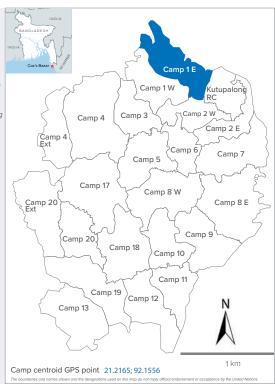
48%

Male

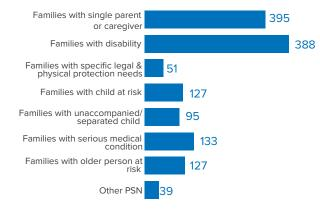




Camp in Charge RRRC Mr. Md. Mahfuzar Rahman camp1e@rrrc.gov.bd +880 18 4746 6816 **SMS** Agency **ACTED** Kya Mong Ching Marma coxbazar.siteofficer-camp1e@acted.org +880 18 4002 6949 Camp area 633,583 sq.m Total households 8,518 Total individuals 37,945 Population density 15 (useable sq.m per person) 18,259 Children under 18 yrs. Fire points 60 Information points 4 Distribution centers (all type) 0 Police posts **TBC** Refugees (individuals) relocated from the camp



Refugees (HHs) with specific needs (Source: RRRC/UNHCR)



Site Management (SM) (Source: UNHCR/ACTED)

Camp coordination meeting	Monthly
Feedback / complaint mechanism functioning	Yes
Safety Unit Volunteer (SUVs) functioning	Yes
No. of partners reached by CCCM trainings	8
No. of camp committee in place	2

No. of partners' presence by sector (41)

Environment

Assessment

A	Site Management	ACTED, MDMR
1	Protection	TAI, MOWCA, IRC
4	СВР	TAI, IRC
	GBV	IBRAC, RI, TAI, COAST, HI, MUKTI, MOWCA, IRC, PLAN, CARITAS, GK, GUK
1	Child Protection	Rights Jessore, TAI, HI, BRAC, CODEC, RI, SCI, DSS, PLAN
	Shelter/NFIs	BRAC, BDRCS
=	WASH	BRAC, ACF, CCDB, COAST
	Nutrition	ACF, BRAC, GK
***************************************	Health	BRAC, LH, RI, PULSE-MDM, PHD, IRC, RTMI, BANDHU SOCIAL WELFARE SOCIETY, GLOBAL ONE
	Education	CODEC, YPSA, MUKTI, COTE, DAM, PLAN, ASEAB, RISDA, COAST, BASMA, FRIENDSHIP
	Food Security	YPSA, SCI, WVI, WFP

CNRS, IUCN, BRAC, COAST

TAI, NPM/IOM



No. of child friendly spaces	19
No. of counselling centres	1
No. of mental health service centres (MHSC)	1
No. of health facility with GBV CM/PSS	0
No. of integrated community centres	1
# of individuals benefiting from structured PSS services	164
that meet minimum standards	
# of adolescents receiving services including life skills,	652
pre-vocational skills and resilience activities and	
peacebuilding skills	
No. of safe space for women and girls (SSWG)	3
No. of women led community centre (WLCC)	0

April 2020

	Shelter/Site Infrastructure/NFI (Source: Shelter Sector, UNHCR, ACTED)		***************************************	Health (Source: ACTED)	
•	No. of HHs received shelter materials for maintenance or repair	205	•	No. of health facilities	5
	No. of HHs received LPG assistance (Stove+Cylinder)	6,615	•	No. of outpatients for medical consultations from the existing total health facility	4,189
	Drains (meter) *	8,682		No. of Community Health Workers (CHWs)	65
	Bamboo bridges (meter) *	218			
	Stairs (meter) *	1,243			
			\bigcap	Education (Source: Education Sector, ACTED)	
4	WASH (Source: UNHCR, ACTED)				
•				No. of learning facilities established	344
	No. of water points	673		% of children aged 3-5 enrolled in	27
	No. of functional water points	510		learning spaces	
	No. of latrines	1,438		% of children aged 6-14 enrolled in	62
	No. of functional latrines (chambers)	1,237	_	learning spaces	
				% of children aged 15-17 enrolled in learning spaces	4
	Nutrition (Source: ACTED)		•	No. of learning facilitators trained	423
	No. of nutritional facilities	2			
	No. of children treated with severe acute malnutrition	655		Energy & Environment (Source: ACTED)	
	Food Security (Source: WFP)		•	No. of street lights installed No. of functional street lights	540 423
	No. of HHs received general food distribution/e-vouchers	8,455	•	Elephant watch towers	2

Site management service monitoring

Secto	r	Indicator	Sector standard	April, 2020 achievement
PART	Site Management	Presence of camp manager/administrator	Yes/No	Yes
	Protection	Number persons reached by community-led messaging on key protection risks	N/A	20,222
	Shelter	Usable area per person (sq.m)	20	15
-	WASH	No. of persons per water point	250	74
		No. of persons per latrine	20	31
See	Health	No. of persons per health facility	6,000	7,589
	Education	% of children access to teaching & learning centre	100%	>100%
	Food Security	% of HHs received general food distribution/e-vouchers	100%	99%



Less than 50%/minimum standard



50-80%/minimum standard

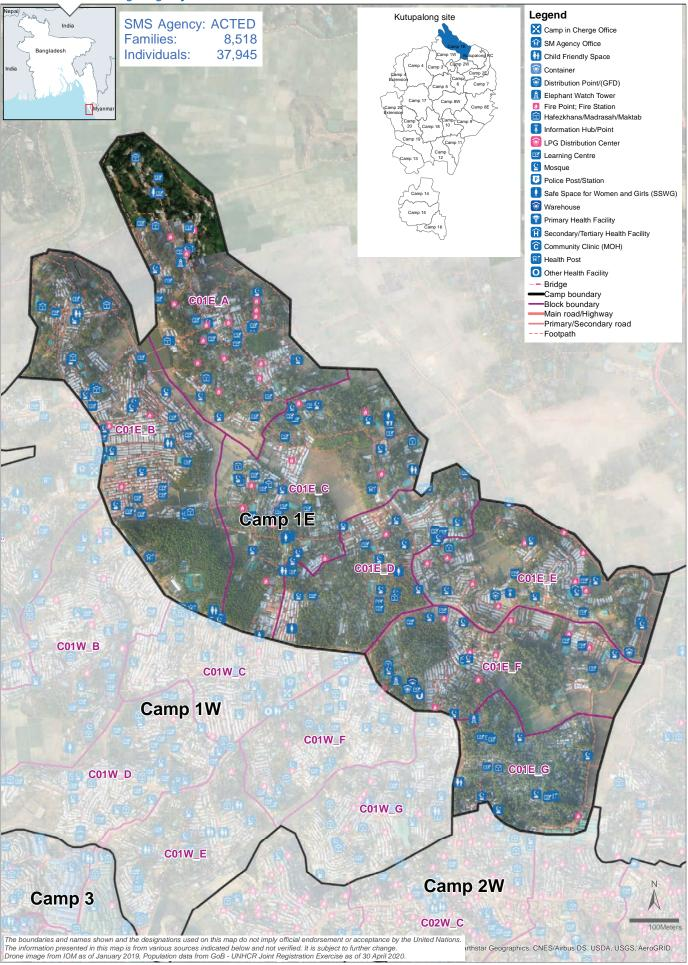


>80%/minimum standard reached

Note: ■ TBC (To Be Confirmed)

■ Cumulative data as of April 2020 unless specified

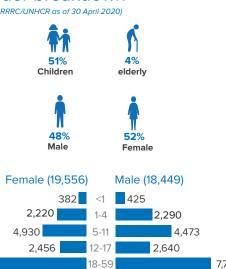




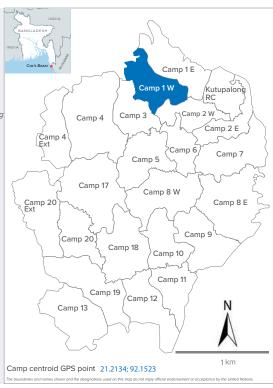
April 2020

Refugees (individuals) by age and gender breakdown

9,398

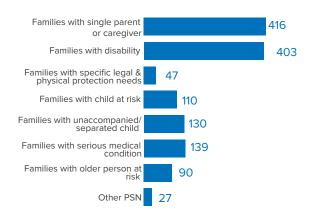


Camp in Charge RRRC Mr. Md. Mahfuzar Rahman camp1e@rrrc.gov.bd +880 18 4746 6816 **SMS** Agency **ACTED** Muntasir Mamun Munna coxbazar.siteofficer2-camp1w@acted.org +880 18 1668 9010 534,394 sq.m Camp area Total households 8,382 Total individuals 38,005 Population density 11 (useable sq.m per person) Children under 18 yrs. Fire points 60 0 Information points Distribution centers (all type) 2 0 Police posts **TBC** Refugees (individuals) relocated from the camp



Refugees (HHs) with specific needs (Source: RRRC/UNHCR)

710 60+



Site Management (SM) (Source: UNHCR/ACTED)

Camp coordination meeting	Monthly
Feedback / complaint mechanism functioning	Yes
Safety Unit Volunteer (SUVs) functioning	Yes
No. of partners reached by CCCM trainings	0
No. of camp committee in place	4

No. of partners' presence by sector (31)

(Source: Sector/Sub-sec	tor 4Ws, ACTED)	
Site Manage	ement ACTED, MDMR	
Protection Protection	TAI, MOWCA, MUKTI, RTMI, PLAN, SHED,	HI
S ↑ CBP	TAI, IRC, RI, SHED, HI	
GBV GBV	RI, RTMI, TAI, MOWCA, CPI, IRC, MUKTI, PLAN, BRAC, SHED, HI	
Child Protect	SHED HI	
Shelter/NFIs	BRAC, BDRCS	
* WASH	BRAC, CCDB, ACF	
Nutrition	ACF	
Health	GK, LH, RI, RTMI, HI, HAEFA, MUKTI, IRC, BASTOB	
Education	CODEC, PHALS, PLAN, NRC, COAST, ASEAB, BRAC	
Food Securi	ty WFP	
Environmen	t CNRS, IUCN, SSG	

TAI, NPM/IOM

Assessment



No. of child friendly spaces	17
No. of counselling centres	1
No. of mental health service centres (MHSC)	2
No. of health facility with GBV CM/PSS	4
No. of integrated community centres	1
# of individuals benefiting from structured PSS services	1,655
that meet minimum standards	
# of adolescents receiving services including life skills,	403
pre-vocational skills and resilience activities and	
peacebuilding skills	
No. of safe space for women and girls (SSWG)	1
No. of women led community centre (WLCC)	0

April 2020

	Shelter/Site Infrastructure/NFI (Source: Shelter Sector, UNHCR, ACTED)			Health (Source: ACTED)	
	No. of HHs received shelter materials for	241		No. of health facilities	4
	maintenance or repair			No. of outpatients for medical consultations	4,321
	No. of HHs received LPG assistance (Stove+Cylinder)	6,899	_	from the existing total health facility	64
	Drains (meter) *	8,322		No. of Community Health Workers (CHWs)	04
	Bamboo bridges (meter) *	355			
	Stairs (meter) *	2,457			
				Education (Source: Education Sector, ACTED)	
-	WASH (Source: UNHCR)		•	No. of learning facilities established	309
	No. of water points	703	•	% of children aged 3-5 enrolled in	19
	No. of functional water points	492		learning spaces	
	No. of latrines	987	•	% of children aged 6-14 enrolled in learning spaces	43
•	No. of functional latrines (chambers)	891	•	% of children aged 15-17 enrolled in learning spaces	2
0	Nutrition (Source: Nutrition Sector, ACTED)		•	No. of learning facilitators trained	327
	No. of nutritional facilities	2			
	No. of children treated with severe acute	257			
	malnutrition			Energy & Environment (Source: ACTED)	
	Food Security (Source: WFP)			No. of street lights installed	624
	•	0.000	•	No. of functional street lights	522
	No. of HHs received general food distribution/e-vouchers	8,360	•	Elephant watch towers	10
	-				

Site management service monitoring

Sector	Indicator	Sector standard	April, 2020 achievement	
Site Management	Presence of camp manager/administrator	Yes/No	Yes	
Protection	Number persons reached by community-le messaging on key protection risks	d N/A	14,631	
Shelter	Usable area per person (sq.m)	20	11	
WASH	No. of persons per water point	250	77	
-	No. of persons per latrine	20	43	
Health	No. of persons per health facility	6,000	9,501	
Education	% of children access to teaching & learning centre	100%	83%	
Food Security	% of HHs received general food distribution/e-vouchers	100%	80%	



Less than 50%/minimum standard



50-80%/minimum standard



>80%/minimum standard reached

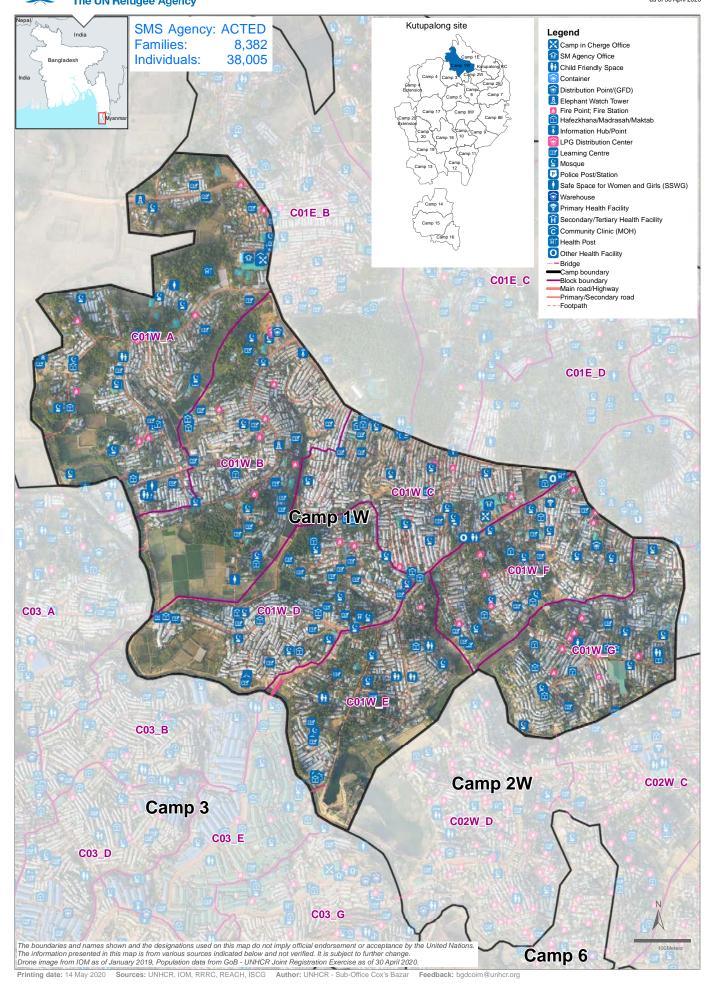
Note: ■ TBC (To Be Confirmed)

■ Cumulative data as of April 2020 unless specified

★ All infrastructure reported are cumulative from previous year and beneficiaries reached for services are from January-April 2020

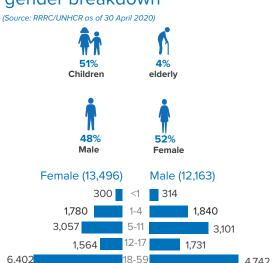






April 2020

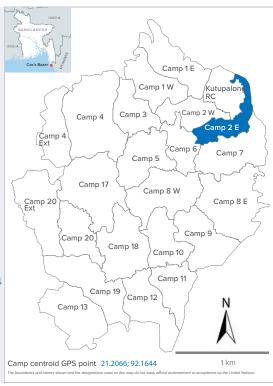
Refugees (individuals) by age and gender breakdown



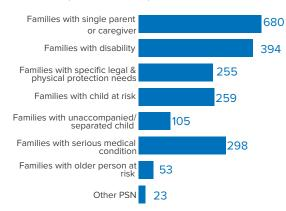
60+ 435

Camp in Charge RRRC Md. Khalilur Rahman Khan camp2e@rrrc.gov.bd +880 18 1935 9953 **SMS** Agency BRAC Pankaj Kumar Paul Pankaj Kumar Paul +880 18 4745 5817 390,853 sq.m Camp area 6,082 Total households Total individuals 25,659 Population density 12 (useable sq.m per person) 13,073 Children under 18 yrs. Fire points 284 Information points Distribution centers (all type) 2 0 Police posts **TBC** Refugees (individuals) relocated from the camp

4,742



Refugees (HHs) with specific needs (Source: RRRC/UNHCR)



Site Management (SM) (Source: UNHCR/BRAC)

Camp coordination meeting	Monthly
Feedback / complaint mechanism functioning	Yes
Safety Unit Volunteer (SUVs) functioning	Yes
No. of partners reached by CCCM trainings	0
No. of camp committee in place	6

Assessment

(Source: Sector/Sub-sector 4Ws, BRAC)				
Site Managemen	t BRAC, MDMR			
Protection	TAI, SHUSHILAN			
S † CBP	TAI			
₩ Î GBV	BRAC, TAI, MUKTI, GUK, DSS			
Child Protection	TAI, SHUSHILAN, BRAC, CODEC, PLAN			
Shelter/NFIs	DRC, BDRCS			
₩ASH	BRAC, ACF, DPHE			
Nutrition	SHED			
Health	BRAC, GK, LH, PHD, IRC, MSF, MOWCA, MUKTI, TAI, ANTOR SOCIETY FOR DEV.			
Education Education	CODEC, NRC, BRAC, COAST, IRC, MUKTI			
Food Security	SCI, YPSA, RI, WFP			
Environment	IUCN, BRAC			

TAI. NPM/IOM



No. of child friendly spaces	3
No. of counselling centres	1
No. of mental health service centres (MHSC)	1
No. of health facility with GBV CM/PSS	0
No. of integrated community centres	1
# of individuals benefiting from structured PSS services	1,010
that meet minimum standards	
# of adolescents receiving services including life skills,	580
pre-vocational skills and resilience activities and	
peacebuilding skills	
No. of safe space for women and girls (SSWG)	1
No. of women led community centre (WLCC)	0

April 2020

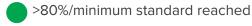
	Shelter/Site Infrastructure/NFI (Source: Shelter Sector, UNHCR, BRAC)			Health (Source: BRAC)	
•	No. of HHs received shelter materials for maintenance or repair	745		No. of health facilities	1
	No. of HHs received LPG assistance (Stove+Cylinder)	5,939	•	No. of outpatients for medical consultations from the existing total health facility	TBC
	Drains (meter) *	1,871	•	No. of Community Health Workers (CHWs)	52
	Bamboo bridges (meter) *	47			
	Stairs (meter) *	238			
				Education (Source: Education Sector)	
	WASH (Source: UNHCR, BRAC)			No. of learning facilities established	136
	No. of water points	170		% of children aged 3-5 enrolled in	20
	No. of functional water points	105		learning spaces	
	No. of latrines	701		% of children aged 6-14 enrolled in learning spaces	41
•	No. of functional latrines	330		% of children aged 15-17 enrolled in learning spaces	1
©	Nutrition (Source: BRAC)		•	No. of learning facilitators trained	186
	No. of nutritional facilities	1			
	No. of children treated with severe acute malnutrition	109	N. S.	Energy & Environment (Source: BRAC)	
	Food Security (Source: WFP)			No. of street lights installed No. of functional street lights	81 8
•	No. of HHs received general food distribution/e-vouchers	5,887	•	Elephant watch towers	0

Site management service monitoring

Secto	r	Indicator	Sector standard	April, 2020 achievement	
AND	Site Management	Presence of camp manager/administrator	Yes/No	Yes	
	Protection	Number persons reached by community-led messaging on key protection risks	N/A	11,496	
	Shelter	Usable area per person (sq.m)	20	13	
-	WASH	No. of persons per water point	250	244	
		No. of persons per latrine	20	78	
	Health	No. of persons per health facility	6,000	30,168	
	Education	% of children access to teaching & learning centre	100%	97%	
	Food Security	% of HHs received general food distribution/e-vouchers	100%	97%	







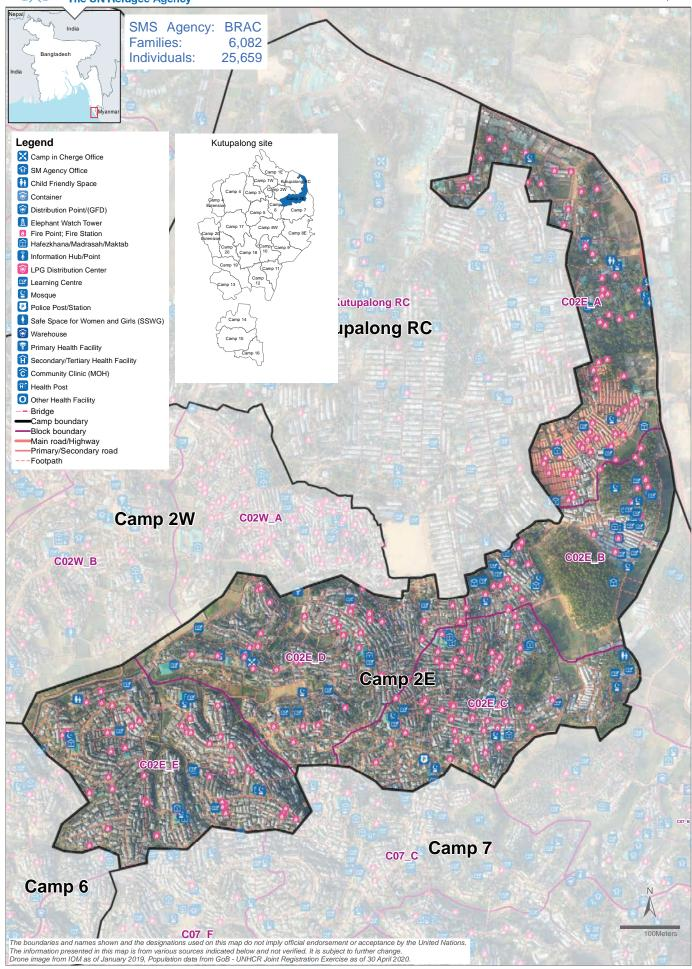
Note: ■ TBC (To Be Confirmed)

■ Cumulative data as of April 2020 unless specified

[★] All infrastructure reported are cumulative from previous year and beneficiaries reached for services are from January-April 2020



as of 30 April 2020

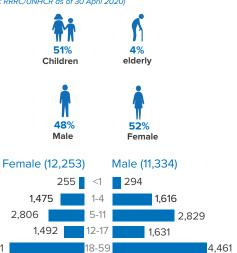


April 2020

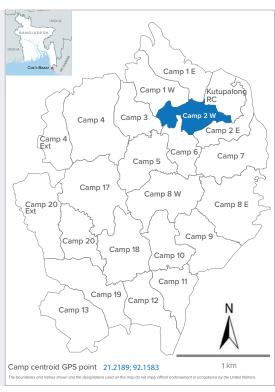
Refugees (individuals) by age and gender breakdown

e: RRRC/UNHCR as of 30 April 2020)

5,861

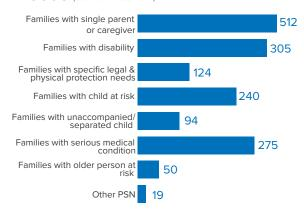


Camp in Charge RRRC Md. Khalilur Rahman Khan camp2w@rrrc.gov.bd +880 18 1935 9953 **SMS** Agency BRAC Zakir Hossain Sourav zakir.sourav@brac.net +880 18 4745 6250 391,861 sq.m Camp area Total households 5,441 Total individuals 23,587 Population density 11 (useable sq.m per person) 11,849 Children under 18 yrs. Fire points 278 Information points Distribution centers (all type) 7 0 Police posts Refugees (individuals) **TBC** relocated from the camp



Refugees (HHs) with specific needs (Source: RRRC/UNHCR)

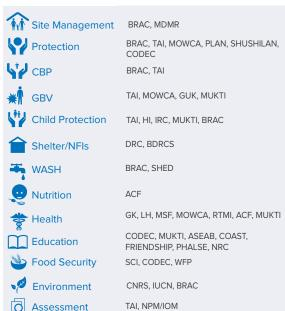
364 60+ 503



Site Management (SM) (Source: UNHCR/BRAC)

Camp coordination meeting	Monthly
Feedback / complaint mechanism functioning	Yes
Safety Unit Volunteer (SUVs) functioning	Yes
No. of partners reached by CCCM trainings	23
No. of refugees committees	3

No. of partners' presence by sector (26) Protection (Source: Protection Sector, BRAC)





No. of child friendly spaces	4
No. of counselling centres	1
No. of mental health service centres (MHSC)	1
No. of health facility with GBV CM/PSS	1
 No. of integrated community centres 	2
# of individuals benefiting from structured PSS services	1,396
that meet minimum standards	
 # of adolescents receiving services including life skills, pre-vocational skills and resilience activities and peacebuilding skills 	384
 No. of safe space for women and girls (SSWG) 	0
No. of women led community centre (WLCC)	1

April 2020

	Shelter/Site Infrastructure/NFI (Source: Shelter Sector, UNHCR, BRAC)			Health (Source: BRAC)	
	No. of HHs received shelter materials for maintenance or repair	634	•	No. of health facilities	2
	No. of HHs received LPG assistance (Stove+Cylinder)	5,435	•	No. of outpatients for medical consultations from the existing total health facility	15,588
	Drains (meter) *	2,443	•	No. of Community Health Workers (CHWs)	42
	Bamboo bridges (meter) *	30			
	Stairs (meter) *	1,149			
				Education (Source: Education Sector, BRAC)	
7	WASH (Source: BRAC)			No. of learning facilities established	108
	No. of water points	414		% of children aged 3-5 enrolled in learning spaces	11
	No. of functional water points	299	_		40
	No. of latrines	697	•	% of children aged 6-14 enrolled in learning spaces	43
	No. of functional latrines (chambers)	697	•	% of children aged 15-17 enrolled in learning spaces	2
0	Nutrition (Source: BRAC)		•	No. of learning facilitators trained	144
	No. of nutritional facilities	1			
•	No. of children treated with severe acute malnutrition	45			
			N. C.	Energy & Environment (Source: BRAC)	
	Food Security (Source: WFP)			No. of street lights installed No. of functional street lights	310 219
	No. of HHs received general food distribution/e-vouchers	5,391	•	Elephant watch towers	0

Site management service monitoring

Sector	Indicator	Sector standard	April, 2020 achievement	
Site Managemer	nt Presence of camp manager/administra	tor Yes/No	Yes	
Protection	Number persons reached by communit messaging on key protection risks	cy-led N/A	8,998	
Shelter	Usable area per person (sq.m)	20	11	
WASH	No. of persons per water point	250	79	
	No. of persons per latrine	20	34	
Health	No. of persons per health facility	6,000	11,794	
Education	% of children access to teaching & learning centre	100%	79%	
Food Security	% of HHs received general food distribution/e-vouchers	100%	99%	







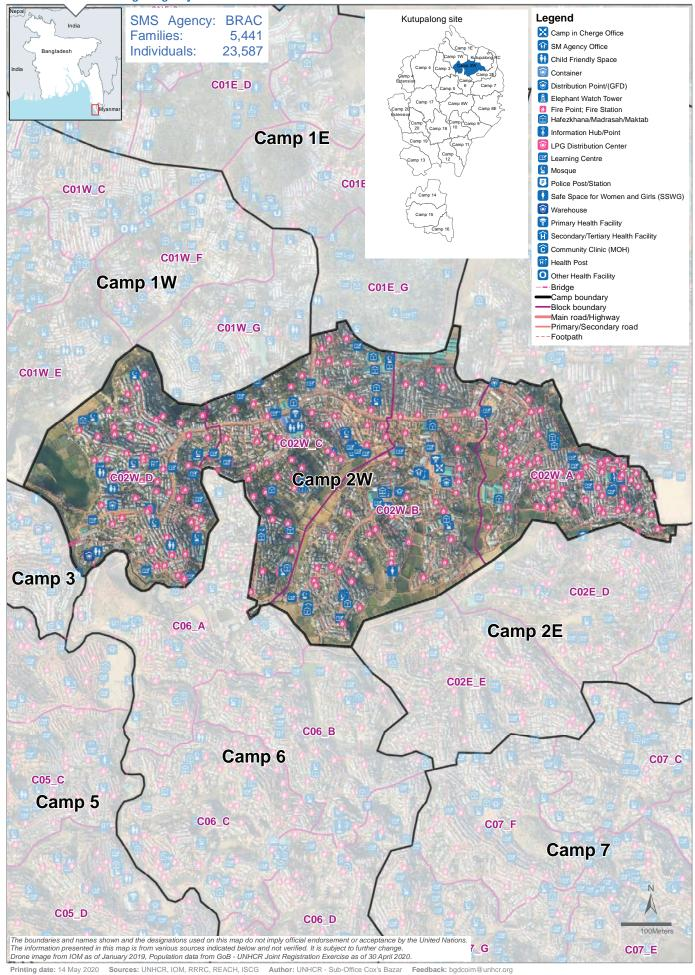
>80%/minimum standard reached

Note: ■ TBC (To Be Confirmed)

■ Cumulative data as of April 2020 unless specified

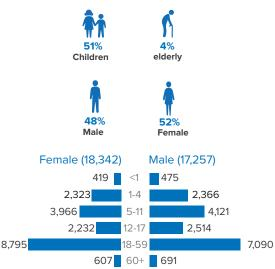
ROHINGYA REFUGEE RESPONSE - BANGLADESH Reference map - Camp 2W

as of 30 April 2020

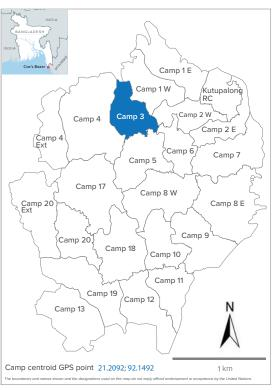


April 2020

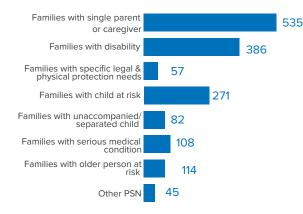
Refugees (individuals) by age and gender breakdown



Camp in Charge RRRC Mr. Md. Mahfuzar Rahman camp3@rrrc.gov.bd +880 18 4746 6816 **SMS** Agency **ACTED** Said Md. Riduan Hossain coxsbazar.siteofficer-camo3@acted.org +880 18 3543 5237 453,561 sq.m Camp area Total households 8,055 Total individuals 35,599 Population density 10 (useable sq.m per person) 17.522 Children under 18 yrs. Fire points 38 Information points Distribution centers (all type) Police posts **TBC** Refugees (individuals) relocated from the camp



Refugees (HHs) with specific needs (Source: RRRC/UNHCR)



Site Management (SM) (Source: UNHCR/ACTED)

Camp coordination meeting	weekly
Feedback / complaint mechanism functioning	Yes
Safety Unit Volunteer (SUVs) functioning	Yes
No. of partners reached by CCCM trainings	8
No. of camp committee in place	3

No. of partners' presence by sector (34) Protection (Source: Protection Sector, UNHCR/ACTED)

Assessment

Source	: Sector/Sub-sector 4WS, A	CTED)
AN	Site Management	HELVETAS/ACTED, MDMR
	Protection	BRAC, BLAST, HI, MOWCA, SCI
44	CBP	BRAC, BLAST, GUK
*	GBV	BRAC, RI, RTMI, BLAST, GUK, MOWCA
L **	Child Protection	BLAST, BRAC, Rights Jessore, GUK, SCI
	Shelter/NFIs	BRAC, BDRCS, CARITAS, CHRISTIAN AID, DPHE
-	WASH	OXFAM, ACF, DPHE
	Nutrition	ACF, SCI
*	Health	LH, RI, RTMI, DALIT, FRIENDSHIP, PHD, MSF
	Education	CODEC, SCI, JCF, DAM, CARITAS, ALLAMA FF, RISDA, FRIENDSHIP
	Food Security	WFP, SCI, YPSA, WVI, CODEC
- 4	Environment	CNRS, IUCN, BRAC, MUKTI

TAI, NPM/IOM



No. of child friendly spaces	24
No. of counselling centres	3
No. of mental health service centres (MHSC)	3
No. of health facility with GBV CM/PSS	3
No. of integrated community centres	1
# of individuals benefiting from structured PSS services	771
that meet minimum standards	
# of adolescents receiving services including life skills,	198
pre-vocational skills and resilience activities and	
peacebuilding skills	
No. of safe space for women and girls (SSWG)	3
No. of women led community centre (WLCC)	3



April 2020

	Shelter/Site Infrastructure/NFI (Source: Shelter Sector, UNHCR, ACTED)			Health (Source: ACTED)	
	No. of HHs received shelter materials for maintenance or repair	267	•	No. of health facilities	7
	No. of HHs received LPG assistance (Stove+Cylinder)	8,057		No. of outpatients for medical consultations from the existing total health facility	19,118
	Drains (meter) *	9,635		No. of Community Health Workers (CHWs)	52
	Bamboo bridges (meter) *	515			
	Stairs (meter) *	2,907			
				Education (Source: Education Sector, ACTED)	
-	WASH (Source: UNHCR, ACTED)			No. of learning facilities established	389
	No. of water points	850		% of children aged 3-5 enrolled in	24
	No. of functional water points	614		learning spaces	
	No. of latrines	1,580		% of children aged 6-14 enrolled in learning spaces	56
•	No. of functional latrines (chambers)	1,471	•	% of children aged 15-17 enrolled in learning spaces	0
6	Nutrition (Source: Nutrition Sector, ACTED)		•	No. of learning facilitators trained	444
	No. of nutritional facilities	2			
	No. of children treated with severe acute malnutrition	45	N. S.	Energy & Environment (Source: ACTED)	
	Food Security (Source: WFP)			No. of street lights installed No. of functional street lights	594 561
•	No. of HHs received general food distribution/e-vouchers	7,956	•	Elephant watch towers	1

Site management service monitoring

Secto	r	Indicator	Sector standard	April, 2020 achievement
AND	Site Management	Presence of camp manager/administrator	Yes/No	Yes
	Protection	Number of persons reached by community- led messaging on key protection risks	N/A	10,794
	Shelter	Usable area per person (sq.m)	20	10
-	WASH	No. of persons per water point	250	58
		No. of persons per latrine	20	24
De	Health	No. of persons per health facility	6,000	5,086
	Education	% of children access to teaching & learning centre	100%	70%
	Food Security	% of HHs received general food distribution/e-vouchers	100%	99%



Less than 50%/minimum standard



50-80%/minimum standard



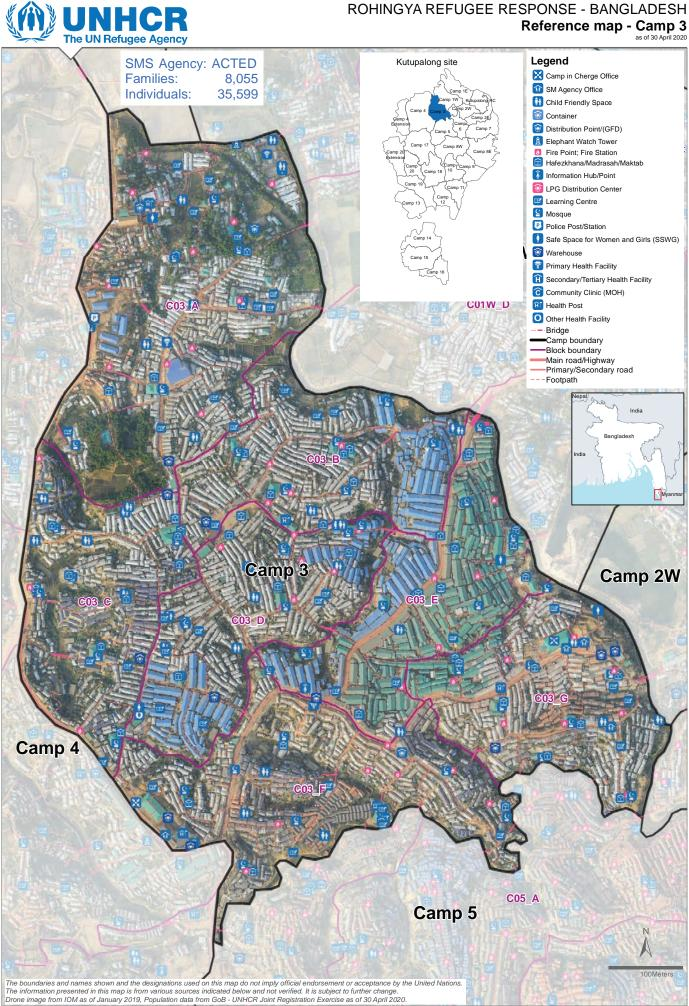
>80%/minimum standard reached

Note: ■ TBC (To Be Confirmed)

■ Cumulative data as of April 2020 unless specified

★ All infrastructure reported are cumulative from previous year and beneficiaries reached for services are from January-April 2020



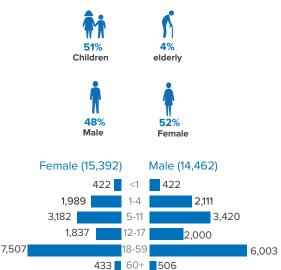


Printing date: 14 May 2020 Sources: UNHCR, IOM, RRRC, REACH, ISCG Author: UNHCR - Sub-Office Cox's Bazar Feedback: bgdcoim@unhcr.org

April 2020

Refugees (individuals) by age and gender breakdown

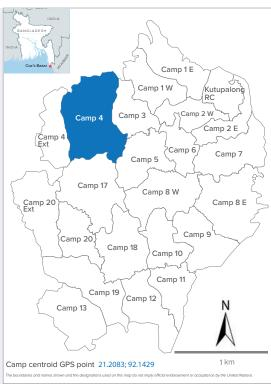
ce: RRRC/UNHCR as of 30 April 2020)



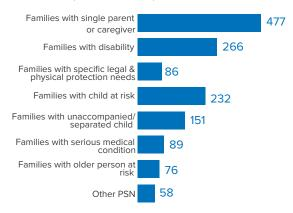
Mr. Md. Mahfuzar Rahman camp4@rrrc.gov.bd +880 18 4746 6816 **SMS** Agency **ACTED** Tasnimul Haque Shawon coxbazar.siteofficer-camp4@acted.org +880 18 5757 3969 1,155,140 sq.m Camp area Total households 7,018 Total individuals 29,854 Population density 29 (useable sq.m per person) Children under 18 yrs. 14.539 Fire points 60 4 Information points 8 Distribution centers (all type) 0 Police posts **TBC** Refugees (individuals) relocated from the camp

RRRC

Camp in Charge



Refugees (HHs) with specific needs (Source: RRRC/UNHCR)



Site Management (SM) (Source: UNHCR/ACTED)

Camp coordination meeting	Ві-жеекіу
Feedback / complaint mechanism functioning	Yes
Safety Unit Volunteer (SUVs) functioning	Yes
No. of partners reached by CCCM trainings	0
No. of camp committee in place	4

No. of partners' presence by sector (37) Protection (Source: Protection Sector, UNHCR/ACTED)

Assessment

(Source: Sector/Sub-sector 4Ws, ACTED)					
A	Site Management	HELVETAS/ACTED, MDMR			
*	Protection	BRAC, BITA, ACTION AID, BLAST, CODEC, DSS, SCI, TDH, UTSA, HI, GK			
ST.	CBP	BRAC, WORLD CONCERN, BLAST			
*1	GBV	BRAC, RI, RTMI, WORLD CONCERN, ACTION AID, BLAST			
	Child Protection	BLAST, BRAC, WORLD CONCERN, CODEC, TDH			
	Shelter/NFIs	BRAC, CARITAS, SSTS, AFF, BDRCS, OXFAM			
7	WASH	OXFAM, ACF, CARITAS, DPHE			
©	Nutrition	SARPV, SCI			
***	Health	GK, LH, RI, RTMI, HI, PHD, SCI, PRANTIC, HOPE			
	Education	CODEC, SCI, PLAN, PRANTIC, CARITAS, YPSA, DAM, UTSA			
die o	Food Security	SHUSHILON, WFP, SCI, YPSA, WVI			
· 19	Environment	CNRS, IUCN			

TAI, NPM/IOM

No. of child friendly spaces	24
No. of counselling centres	1
No. of mental health service centres (MHSC)	1
No. of health facility with GBV CM/PSS	1
No. of integrated community centres	4
# of individuals benefiting from structured PSS services	1,971
that meet minimum standards	
# of adolescents receiving services including life skills,	3,179
pre-vocational skills and resilience activities and	
peacebuilding skills	
No. of safe space for women and girls (SSWG)	5
No. of women led community centre (WLCC)	1
	No. of counselling centres No. of mental health service centres (MHSC) No. of health facility with GBV CM/PSS No. of integrated community centres # of individuals benefiting from structured PSS services that meet minimum standards # of adolescents receiving services including life skills, pre-vocational skills and resilience activities and peacebuilding skills No. of safe space for women and girls (SSWG)



April 2020

	Shelter/Site Infrastructure/NFI (Source: Shelter Sector, UNHCR, ACTED)		***************************************	Health (Source: ACTED)	
	No. of HHs received shelter materials for maintenance or repair	214	•	No. of health facilities	7
	No. of HHs received LPG assistance (Stove+Cylinder)	7,014		No. of outpatients for medical consultations from the existing total health facility	66,870
	Drains (meter) *	5,049		No. of Community Health Workers (CHWs)	TBC
	Bamboo bridges (meter) *	TBC			
	Stairs (meter) *	2,060			
				Education (Source: Education Sector, ACTED)	
3	WASH (Source: UNHCR)				
•				No. of learning facilities established	334
	No. of water points	919		% of children aged 3-5 enrolled in	28
	No. of functional water points	677		learning spaces	
	No. of latrines	2,447		% of children aged 6-14 enrolled in	58
	No. of functional latrines (chambers)	1,991		learning spaces	
	, ,		•	% of children aged 15-17 enrolled in learning spaces	5
9	Nutrition (Source: Nutrition Sector, ACTED)		•	No. of learning facilitators trained	440
	No. of nutritional facilities	3			
	No. of children treated with severe acute malnutrition	260			
	mainumuon			Energy & Environment (Source: ACTED)	
	Food Security (Source: WFP)			No. of street lights installed	899
	. CCC. Cooking position may			No. of functional street lights	730
	No. of HHs received general food distribution/e-vouchers	6,939	•	Elephant watch towers	6

Site management service monitoring

Sector	r	Indicator	Sector standard	April, 2020 achievement	
	Site Management	Presence of camp manager/administrator	Yes/No	Yes	
	Protection	Number of persons reached by community- led messaging on key protection risks	N/A	5,859	
	Shelter	Usable area per person (sq.m)	20	29	
=	WASH	No. of persons per water point	250	44	
		No. of persons per latrine	20	15	
	Health	No. of persons per health facility	6,000	4,265	
	Education	% of children access to teaching & learning centre	100%	54%)
	Food Security	% of HHs received general food distribution/e-vouchers	100%	99%)



Less than 50%/minimum standard



50-80%/minimum standard



>80%/minimum standard reached

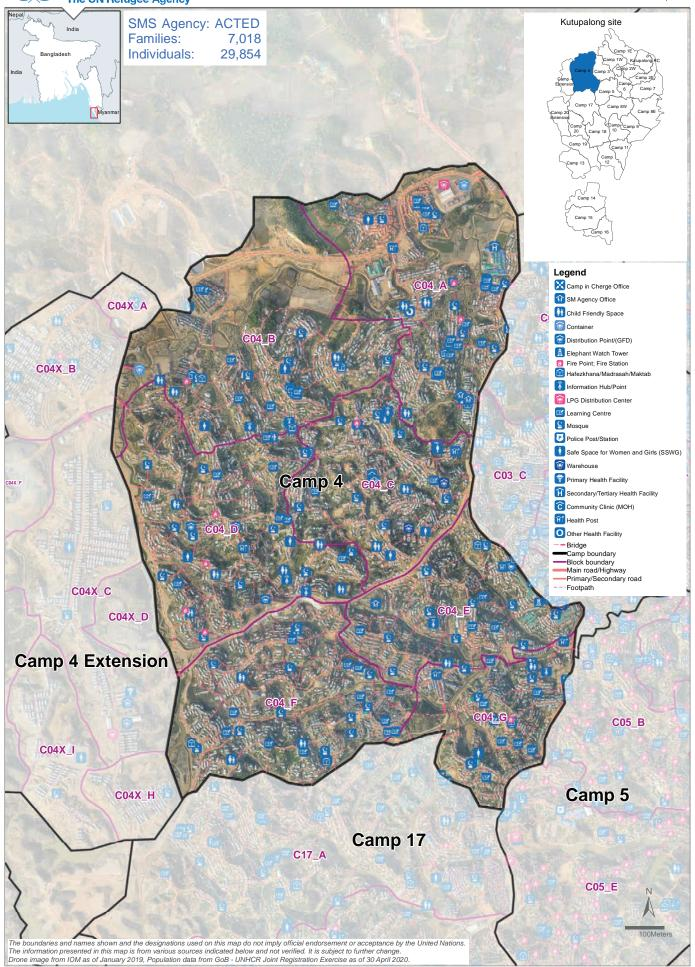
Note: ■ TBC (To Be Confirmed)

■ Cumulative data as of April 2020 unless specified

★ All infrastructure reported are cumulative from previous year and beneficiaries reached for services are from January-April 2020



erence map - Camp 4



Printing date: 14 May 2020 Sources: UNHCR, IOM, RRRC, REACH, ISCG Author: UNHCR - Sub-Office Cox's Bazar Feedback: bgdcoim@unhcr.org

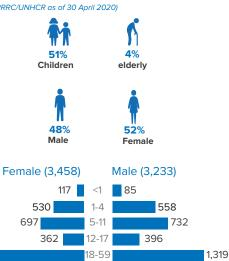
Camp profile: Camp 4 Extension

April 2020

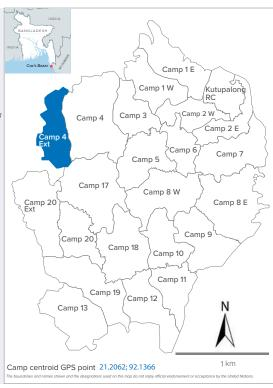
Refugees (individuals) by age and gender breakdown

(Source: RRRC/UNHCR as of 30 April 2020)

1,668

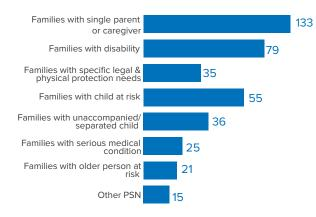






Refugees (HHs) with specific needs (Source: RRRC/UNHCR)

84 60+ 143



Site Management (SM) (Source: UNHCR/ACTED)

Camp coordination meeting	Monthly
Feedback / complaint mechanism functioning	Yes
Safety Unit Volunteer (SUVs) functioning	Yes
No. of partners reached by CCCM trainings	4
No. of camp committee in place	4

No. of partners' presence by sector (26) Protection (Source: Protection Sector, UNHCR/ACTED)

(Source: Sector/Sub-sector 4Ws_ACTED)

1	Site Management	HELVETAS/ACTED, MDMR
1	Protection	BRAC, CARITAS, ACTION AID, WVI
4	CBP	BRAC
1	Child Protection	BRAC, CARITAS, WVI
*1	GBV	BRAC, CARITAS, ACTION AID
	Shelter/NFIs	BRAC, CARITAS, BDRCS
=	WASH	BRAC, IFRC, DPHE
©	Nutrition	ACF
***	Health	BRAC, GK, RTMI, MSF
\square	Education	BRAC, WVI, CODEC
b	Food Security	WFP, SCI, YPSA, CODEC, WVI
•	Environment	CNRS, IUCN, ARRANNAYAK FOUNDATION BAT, BRAC, SSG/ADB, UCC/ADB, B-TRAC ENGINEERING
O	Assessment	TAI, NPM/IOM

No. of child friendly spaces	9
No. of counselling centres	3
No. of mental health service centres (MHSC)	1
No. of health facility with GBV CM/PSS	2
No. of integrated community centres	2
# of individuals benefiting from structured PSS services	91
that meet minimum standards	
# of adolescents receiving services including life skills,	579
pre-vocational skills and resilience activities and	
peacebuilding skills	
No. of safe space for women and girls (SSWG)	1
No. of women led community centre (WLCC)	1



Camp profile: Camp 4 Extension

April 2020

	Shelter/Site Infrastructure/NFI (Source: Shelter Sector, UNHCR, ACTED)			Health (Source: ACTED)	
•	No. of HHs received shelter materials for maintenance or repair	44	•	No. of health facilities	1
	No. of HHs received LPG assistance (Stove+Cylinder)	1,448	•	No. of outpatients for medical consultations from the existing total health facility	8,093
	Drains (meter) *	12,576	•	No. of Community Health Workers (CHWs)	8
	Bamboo bridges (meter) *	45			
	Stairs (meter) *	8		Education (Source: Education Sector, ACTED)	
-	WASH (Source: UNHCR)		•	No. of learning facilities established	27
	No. of water points	150		% of children aged 3-5 enrolled in	17
	No. of functional water points	148		learning spaces	
	No. of latrines	461	•	% of children aged 6-14 enrolled in learning spaces	58
	No. of functional latrines (chambers)	433		% of children aged 15-17 enrolled in learning spaces	2
0	Nutrition (Source: Nutrition Sector, ACTED)			No. of learning facilitators trained	52
	No. of nutritional facilities	1			
	No. of children treated with severe acute malnutrition	54	N. Lee	Energy & Environment (Source: ACTED)	
	Food Security (Source: WFP)			No. of street lights installed No. of functional street lights	165 139
•	No. of HHs received general food distribution/e-vouchers	1,447	•	Elephant watch towers	8

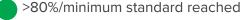
Site management service monitoring

Sector	Indicator	Sector standard	April, 2020 achievement
Site Management	Presence of camp manager/administrator	Yes/No	Yes
Protection	Number of persons reached by community- led messaging on key protection risks	N/A	4,837
Shelter	Usable area per person (sq.m)	20	80
WASH	No. of persons per water point	250	45
	No. of persons per latrine	20	15
Health	No. of persons per health facility	6,000	6,691
Education	% of children access to teaching & learning centre	100%	>100%
Food Security	% of HHs received general food distribution/e-vouchers	100%	91%



Less than 50%/minimum standard

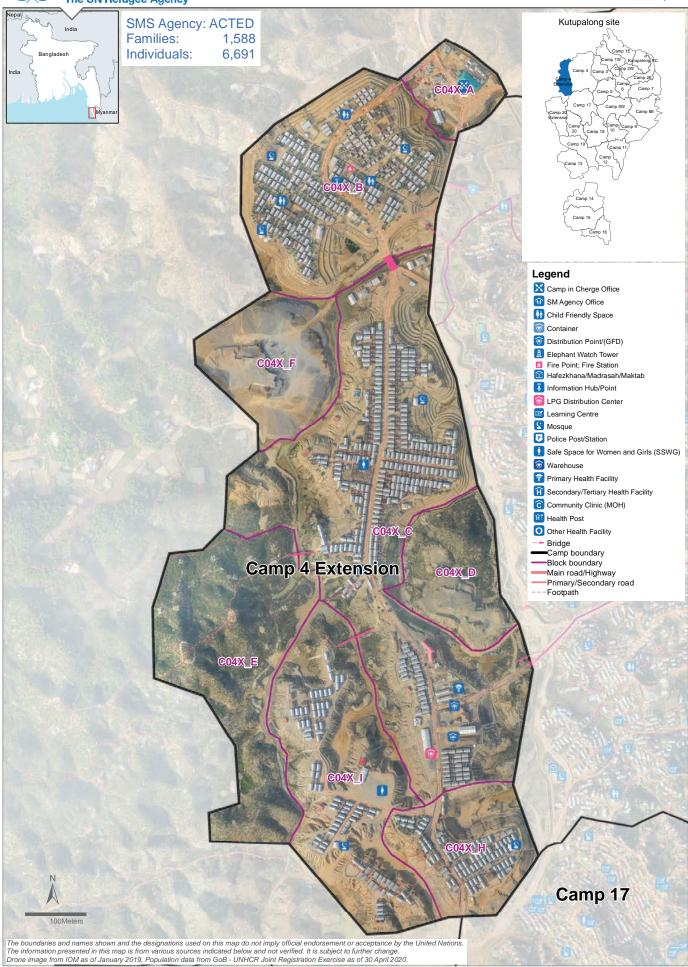




Note: ■ TBC (To Be Confirmed)

■ Cumulative data as of April 2020 unless specified



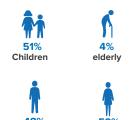


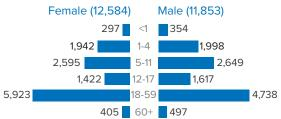
Printing date: 14 May 2020 Sources: UNHCR, IOM, RRRC, REACH, ISCG Author: UNHCR - Sub-Office Cox's Bazar

Feedback: bgdcoim@unhcr.org

April 2020

Refugees (individuals) by age and gender breakdown

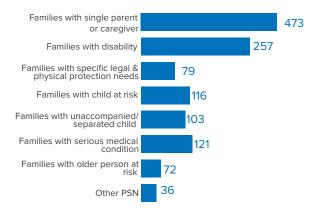




Total individuals Population density (useable sq.m per person) Children under 18 yrs. Fire points Information points Distribution centers (all type)

Camp in Charge RRRC Abu Saleh Md. Obaidullah camp5@rrrc.gov.bd +880 18 4746 6824 **SMS** Agency **BRAC** Kutupalon Golam Rabbani rabbani.bakul@gmail.com Camp 4 +880 18 5744 8753 Camp 4 Ext Camp area 615,297 sq.m Total households 5,483 24,437 Camp 8 E 14 Camp 18 Camp 10 12,223 Camp 11 284 Camp 19 Camp 12 2 2 Police posts **TBC** Refugees (individuals) Camp centroid GPS point 21.2022; 92.1508 relocated from the camp

Refugees (HHs) with specific needs (Source: RRRC/UNHCR)



Site Management (SM) (Source: UNHCR/BRAC)

Camp coordination meeting	Monthly
Feedback / complaint mechanism functioning	Yes
Safety Unit Volunteer (SUVs) functioning	Yes
No. of partners reached by CCCM trainings	2
No. of camp committee in place	0

No. of partners' presence by sector (46) Protection (Source: Protection Sector, UNHCR/BRAC)

(Source: Sector/Sub-sector 4Ws, E	BRAC)
Site Management	BRAC, MDMR
Protection	HI, TAI, IRC, BRAC, SHUSHILAN
CBP	HI, TAI, BRAC
₩ GBV	BRAC, RI, TAI, IRC
Child Protection	Rights Jessore, TAI, TDH, BRAC
Shelter/NFIs	DRC, AFAD, BDRCS
WASH	NGOF, ACF, HYSAWA, SMKK, DPHE
• Nutrition	SARPV
Health	BRAC, FH, GK, LH, RI, MOWCA, RTMI, SMKK, FRIENDSHIP, BDRCS, HI, MSF, TURKISH RED C RESCENT, HUMANITY AND INCLUSION
Education	CODEC, FRIENDSHIP, MUKTI, JCF, BRAC, RISDA, PHALS, PRANTIC, DIYANET, DHAKA AHSANIA MISSION, SHISHUMELA
Food Security	SCI, YPSA, WVI, WFP
Environment	CNRS, IUCN, CARITAS

TAI. NPM/IOM

Assessment



	No. of child friendly spaces	10
	No. of counselling centres	5
	No. of mental health service centres (MHSC)	3
	No. of health facility with GBV CM/PSS	2
	No. of integrated community centres	0
	# of individuals benefiting from structured PSS services that meet minimum standards	736
•	# of adolescents receiving services including life skills, pre-vocational skills and resilience activities and peacebuilding skills	111
	No. of safe space for women and girls (SSWG)	2
	No. of women led community centre (WLCC)	0

Camp Profile focused on the effective & efficient rolling out coordination and good governance at camp level, continuity and measuring of services & its minimum standard as being agreed by the respective sectors.

The data used in the camp profile have been extracted from secondary and tertiary sources such as ISCG/Sector/WGs, UN Agencies, SMS Agencies and regular or periodic assessment and subject to change



April 2020

	Shelter/Site Infrastructure/NFI (Source: Shelter Sector, UNHCR, BRAC)			Health (Source: BRAC, ISCG 4W)	
	No. of HHs received shelter materials for maintenance or repair	4,426	•	No. of health facilities	7
	No. of HHs received LPG assistance (Stove+Cylinder)	5,481		No. of outpatients for medical consultations from the existing total health facility	12,917
	Drains (meter) *	4,877		No. of Community Health Workers (CHWs)	60
	Bamboo bridges (meter) *	213			
	Stairs (meter) *	3,898			
-	WASH (Source: UNHCR, BRAC)			Education (Source: Education Sector, BRAC)	
	No. of water points	669		No. of learning facilities established	118
	No. of functional water points	451		% of children aged 3-5 enrolled in learning spaces	11
	No. of latrines	1,869	_		F0
	No. of functional latrines (chambers)	1,444		% of children aged 6-14 enrolled in learning spaces	58
	CNL 1702		•	% of children aged 15-17 enrolled in learning spaces	0
A CO	Nutrition (Source: Nutrition Sector, BRAC)		•	No. of learning facilitators trained	204
	No. of nutritional facilities	1			
•	No. of children treated with severe acute malnutrition	42	N. L. W.	Energy & Environment (Source: BRAC)	
	Food Security (Source: WFP)			No. of street lights installed	368
	 		•	No. of functional street lights	341
	No. of HHs received general food distribution/e-vouchers	5,400		Elephant watch towers	0

Site management service monitoring

Secto	r	Indicator	Sector standard	April, 2020 achievement
A	Site Management	Presence of camp manager/administrator	Yes/No	Yes
	Protection	Number of persons reached by community- led messaging on key protection risks	N/A	30,299
	Shelter	Usable area per person (sq.m)	20	14
-	WASH	No. of persons per water point	250	54
		No. of persons per latrine	20	17
	Health	No. of persons per health facility	6,000	3,491
	Education	% of children access to teaching & learning centre	100%	>100%
	Food Security	% of HHs received general food distribution/e-vouchers	100%	98%



Less than 50%/minimum standard



50-80%/minimum standard



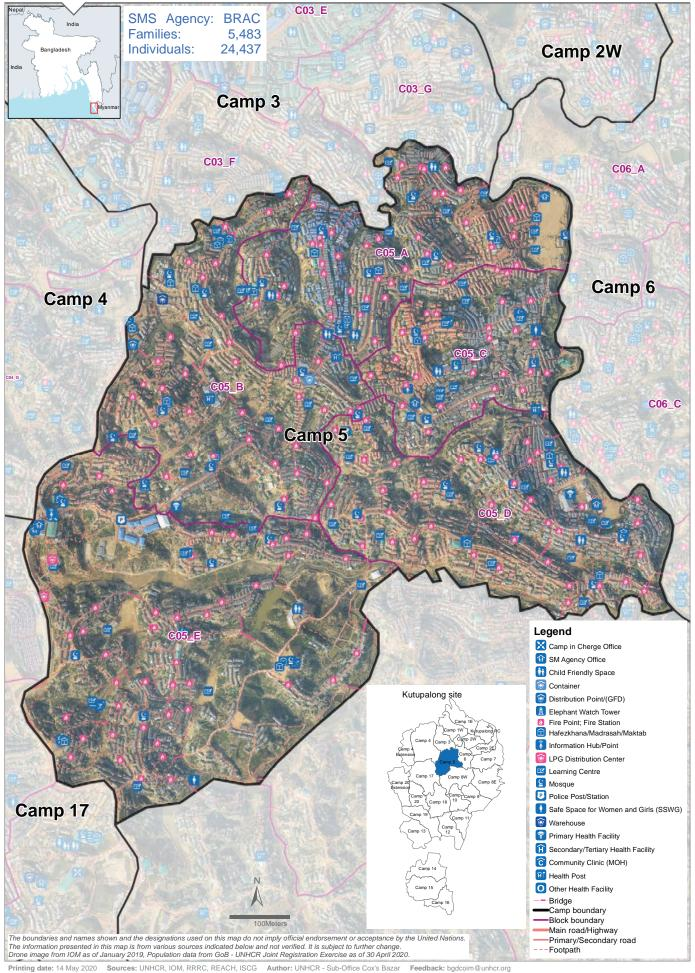
>80%/minimum standard reached

Note: ■ TBC (To Be Confirmed)

■ Cumulative data as of April 2019 unless specified





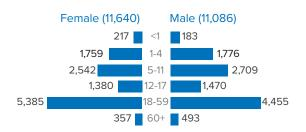


April 2020

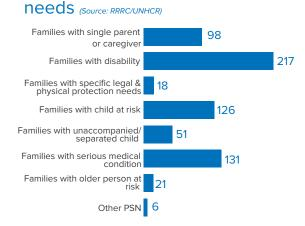
Refugees (individuals) by age and gender breakdown

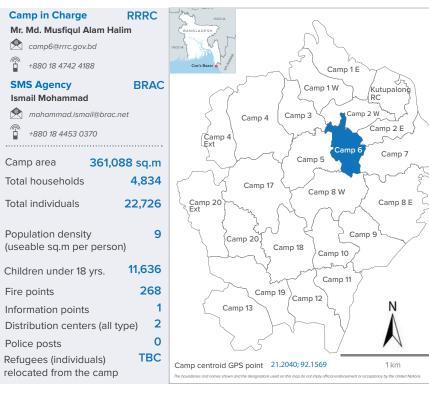
(Source: RRRC/UNHCR as of 30 April 2020)





Refugees (HHs) with specific





Site Management (SM) (Source: UNHCR/BRAC)

Camp coordination meeting	Monthly
Feedback / complaint mechanism functioning	Yes
Safety Unit Volunteer (SUVs) functioning	Yes
No. of partners reached by CCCM trainings	0
No. of camp committee in place	11

No. of partners' presence by sector (22) Protection (Source: Protection Sector, UNHCR/BRAC)

Assessment

(Source: Sector/Sub-Sector 4WS, BINAC)			
Site Management	BRAC, MDMR		
Protection	BLAST, TAI, MOWCA, BRAC, HI		
S CBP	HI, TAI, MOWCA, BRAC		
₩ GBV	BRAC, TAI, MOWCA, PLAN, HI		
Child Protection	CODEC, MOWCA, PLAN, BRAC, HI		
Shelter/NFIs	BRAC, MDMR, DRC, BDRCS		
WASH	ACF, NGOF, FRIENDSHIP		
Nutrition	GK, RTMI, Friendship, BRAC, MOWCA, HI, IRC, MSF		
Health	BRAC, GK, LH, JCF, CODEC, PLAN		
Education	CODEC, BLAST, DSS, BRAC, HI		
Food Security	WFP, SCI, YPSA		
Environment	CNRS, IUCN, ACF, NGOF, FRIENDSHIP		

TAI, NPM/IOM

	No. of child friendly spaces	3
	No. of counselling centres	0
	No. of mental health service centres (MHSC)	1
	No. of health facility with GBV CM/PSS	0
	No. of integrated community centres	0
	# of individuals benefiting from structured PSS services that meet minimum standards	581
•	# of adolescents receiving services including life skills, pre-vocational skills and resilience activities and peacebuilding skills	251
	No. of safe space for women and girls (SSWG)	1
	No. of women led community centre (WLCC)	0



April 2020

	Shelter/Site Infrastructure/NFI (Source: Shelter Sector, UNHCR, BRAC)			Health (Source: BRAC, ISCG 4W)	
	No. of HHs received shelter materials for maintenance or repair	511	•	No. of health facilities	3
	No. of HHs received LPG assistance (Stove+Cylinder)	4,836	•	No. of outpatients for medical consultations from the existing total health facility	4,621
	Drains (meter) *	2,330	•	No. of Community Health Workers (CHWs)	57
	Bamboo bridges (meter) *	123			
	Stairs (meter) *	999			
=	WASH (Source: REACH-9, BRAC)			Education (Source: Education Sector, BRAC)	
_	No. of water points	117		No. of learning facilities established	334
	No. of functional water points	105	•	% of children aged 3-5 enrolled in learning spaces	33
	No. of latrines	1,125		% of children aged 6-14 enrolled in	65
	No. of functional latrines (chambers)	979		learning spaces	
				% of children aged 15-17 enrolled in learning spaces	1
6	Nutrition (Source: Nutrition Sector, BRAC)			No. of learning facilitators trained	357
	No. of nutritional facilities	1			
	No. of children treated with severe acute malnutrition	36			
			N. W.	Energy & Environment (Source: BRAC)	
	Food Security (Source: WFP)		` •	No. of street lights installed	184
	No. of HHs received	4,831		No. of functional street lights	168
_	general food distribution/e-vouchers			Elephant watch towers	0

Site management service monitoring

Sector	Indicator	Sector standard	April, 2020 achievement	
Site Management	Presence of camp manager/administrator	Yes/No	Yes	
Protection	Number of persons reached by community-led messaging on key protection risks	N/A	1,963	
Shelter	Usable area per person (sq.m)	20	9	
WASH	No. of persons per water point	250	216	
	No. of persons per latrine	20	23	
Health	No. of persons per health facility	6,000	7,575	
Education	% of children access to teaching & learning centre	100%	25%	
Food Security	% of HHs received general food distribution/e-vouchers	100%	100%	







>80%/minimum standard reached

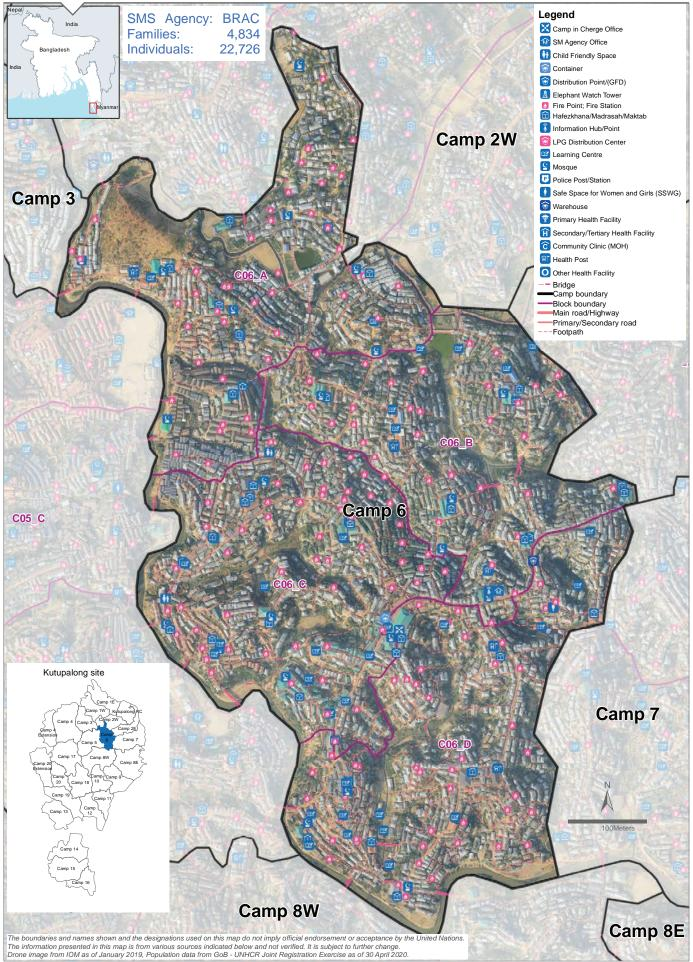
Note: ■ TBC (To Be Confirmed)

■ Cumulative data as of April 2020 unless specified

Next update: June 2020 Sources: UNHCR, ISCG/4Ws, Govt./UNHCR joint registration exercise, WFP, BRAC Feedback: bgdcoim@unhcr.org



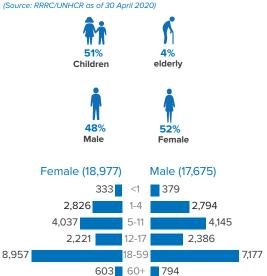
ROHINGYA REFUGEE RESPONSE - BANGLADESH Reference map - Camp 6



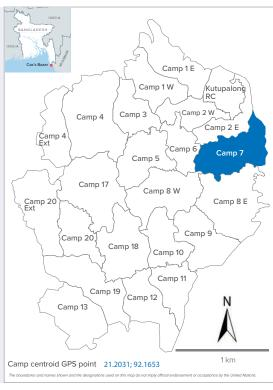
April 2020

Refugees (individuals) by age and gender breakdown

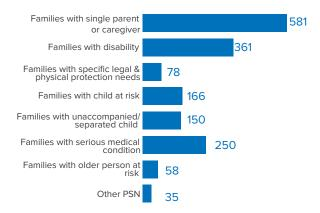
rce: RRRC/UNHCR as of 30 April 2020)







Refugees (HHs) with specific needs (Source: RRRC/UNHCR)



Site Management (SM) (Source: UNHCR/BRAC)

Camp coordination meeting	Bi-weekly
Feedback / complaint mechanism functioning	Yes
Safety Unit Volunteer (SUVs) functioning	Yes
No. of partners reached by CCCM trainings	0
No. of camp committee in place	4

No. of partners' presence by sector (29) Protection (Source: Protection Sector, UNHCR/BRAC)

(Source	: Sector/Sub-sector 4WS, E	RAC)
	Site Management	BRAC, MDMR
*	Protection	BLAST, TAI, CODEC, PULSE, MOWCA, MUKTI
4	СВР	TAI, BLAST, CODEC, DSS
*1	GBV	BRAC, TAI, BLAST, CODEC, MUKTI
S il	Child Protection	CODEC, BLAST, MOWCA, MUKTI
	Shelter/NFIs	BRAC, BDRCS
=	WASH	NGOF, PA, WVI, DARJA MELA, ACF
	Nutrition	SHED
*	Health	BRAC, FH, LH, PHD, MSF, BDRCS, IRC, FRIENDSHIP, SKUS
	Education	CODEC, BRAC, DAM, MUKTI, PLAN, JCF, FRIENDSHIP, EDAS
	Food Security	WFP, SCI, YPSA, RI
	Environment	CNRS, IUCN, BRAC
	Assessment	TAI, NPM/IOM

No. of child friendly spaces	13
No. of counselling centres	4
No. of mental health service centres (MHSC)	1
No. of health facility with GBV CM/PSS	1
No. of integrated community centres	1
# of individuals benefiting from structured PSS services	2,484
that meet minimum standards	
# of adolescents receiving services including life skills,	764
pre-vocational skills and resilience activities and	
peacebuilding skills	
No. of safe space for women and girls (SSWG)	2
No. of women led community centre (WLCC)	1

Camp Profile focused on the effective & efficient rolling out coordination and good governance at camp level, continuity and measuring of services & its minimum standard as being agreed by the respective sectors.

The data used in the camp profile have been extracted from secondary and tertiary sources such as ISCG/Sector/WGs,

UN Agencies, SMS Agencies and regular or periodic assessment and subject to change



April 2020

	Shelter/Site Infrastructure/NFI (Source: Shelter Sector, UNHCR, BRAC)			Health (Source: BRAC)	
•	No. of HHs received shelter materials for maintenance or repair	231		No. of health facilities No. of outpatients for medical consultations	8 51,649
	No. of HHs received LPG assistance (Stove+Cylinder)	7,286	_	from the existing total health facility	•
	Drains (meter) *	11,398	•	No. of Community Health Workers (CHWs)	57
	Bamboo bridges (meter) *	1,247			
=	Stairs (meter) * WASH (Source: UNHCR)	4,974		Education (Source: Education Sector, BRAC)	
	The Court (courted with only			No. of learning facilities established	496
	No. of water points	436		% of children aged 3-5 enrolled in	44
	No. of functional water points	435		learning spaces	
	No. of latrines	1,153		% of children aged 6-14 enrolled in learning spaces	70
	No. of functional latrines (chambers)	1,034	•	% of children aged 15-17 enrolled in learning spaces	3
(i)	Nutrition (Source: BRAC)		•	No. of learning facilitators trained	587
	No. of nutritional facilities	2			
	No. of children treated with severe acute malnutrition	383		5 05 .	
				Energy & Environment (Source: BRAC)	
	Food Security (Source: WFP)			No. of street lights installed No. of functional street lights	570 450
	No. of HHs received general food distribution/e-vouchers	8,143	•	Elephant watch towers	2

Site management service monitoring

Sector	r	Indicator	Sector standard	April, 2020 achievement	
A	Site Management	Presence of camp manager/administrator	Yes/No	Yes	
	Protection	Number of persons reached by community- led messaging on key protection risks	N/A	16)
	Shelter	Usable area per person (sq.m)	20	13	
-	WASH	No. of persons per water point	250	84)
		No. of persons per latrine	20	35)
	Health	No. of persons per health facility	6,000	4,582)
	Education	% of children access to teaching & learning centre	100%	6%)
	Food Security	% of HHs received general food distribution/e-vouchers	100%	100%	



Less than 50%/minimum standard



50-80%/minimum standard



>80%/minimum standard reached

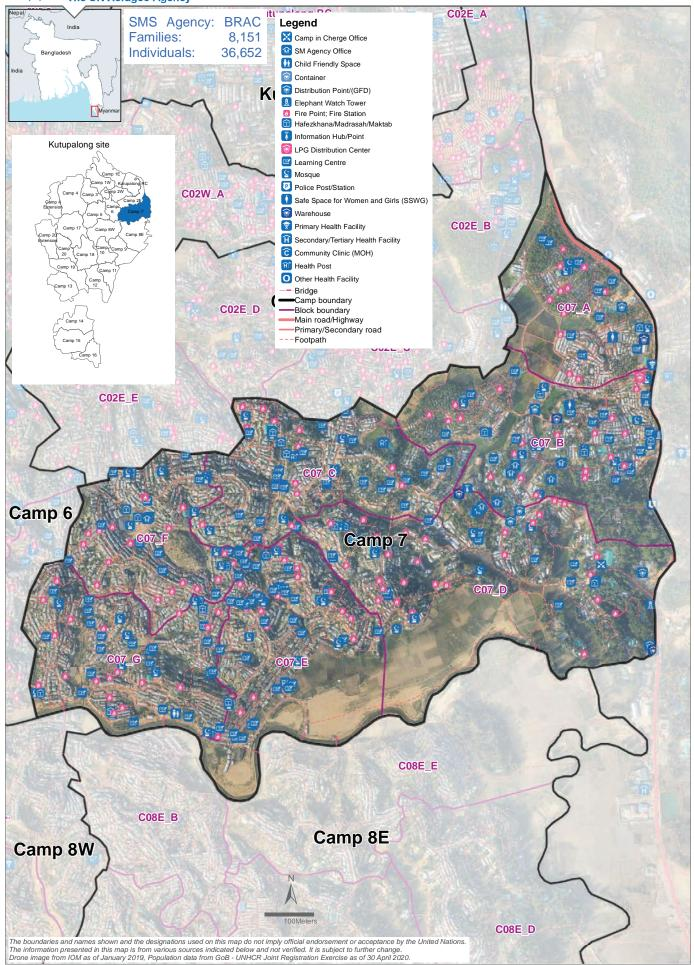
Note: ■ TBC (To Be Confirmed)

■ Cumulative data as of April 2020 unless specified

★ All infrastructure reported are cumulative from previous year and beneficiaries reached for services are from January-April 2020



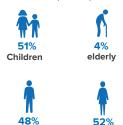
as of 30 April 20

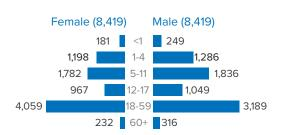


April 2020

Refugees (individuals) by age and gender breakdown

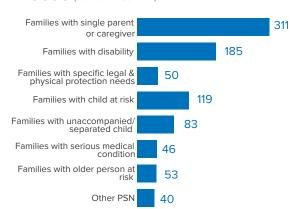
Male

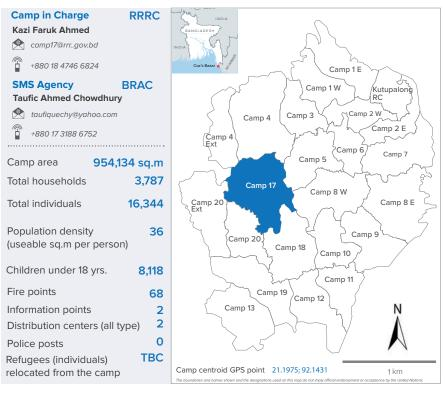




Female

Refugees (HHs) with specific needs (Source: RRRC/UNHCR)





Site Management (SM) (Source: UNHCR/BRAC)

Camp coordination meeting	Monthly
Feedback / complaint mechanism functioning	Yes
Safety Unit Volunteer (SUVs) functioning	Yes
No. of partners reached by CCCM trainings	0
No. of camp committee in place	0

No. of partners' presence by sector (40)

Assessment



TAI. NPM/IOM



No. of child friendly spaces	11
No. of counselling centres	1
No. of mental health service centres (MHSC)	1
No. of health facility with GBV CM/PSS	0
No. of integrated community centres	1
# of individuals benefiting from structured PSS services	1,957
that meet minimum standards	
# of adolescents receiving services including life skills,	719
pre-vocational skills and resilience activities and	
peacebuilding skills	
No. of safe space for women and girls (SSWG)	3
No. of women led community centre (WLCC)	2



April 2020

	Shelter/Site Infrastructure/NFI (Source: Shelter Sector, UNHCR, BRAC)			Health (Source: BRAC)	
•	No. of HHs received shelter materials for maintenance or repair	196	•	No. of health facilities	5
•	No. of HHs received LPG assistance (Stove+Cylinder)	3,784		No. of outpatients for medical consultations from the existing total health facility	1,760
	Drains (meter) *	3,057	•	No. of Community Health Workers (CHWs)	41
	Bamboo bridges (meter) *	496			
	Stairs (meter) *	4,984			
				Education (Source: Education Sector, BRAC)	
-	WASH (Source: UNHCR, BRAC)				
•			•	No. of learning facilities established	97
	No. of water points	634		% of children aged 3-5 enrolled in	26
	No. of functional water points	452		learning spaces	
	No. of latrines	1,541		% of children aged 6-14 enrolled in	71
	No. of functional latrines (chambers)	1,441		learning spaces	
	,		•	% of children aged 15-17 enrolled in learning spaces	4
	Nutrition (Source: BRAC)		•	No. of learning facilitators trained	3,776
	No. of nutritional facilities	1			
	No. of children treated with severe acute malnutrition	28			
W				Energy & Environment (Source: BRA	4C)
	Food Security (Source: WFP)				677
	•			No. of street lights installed	677 591
	No. of HHs received general food distribution/e-vouchers	3,776		No. of functional street lights Elephant watch towers	0
	general 1000 distribution/e-vouchers		_	Liephant wdtch towers	3

Site management service monitoring

Secto	r	Indicator	Sector standard	April, 2020 achievement
	Site Management	Presence of camp manager/administrator	Yes/No	Yes
	Protection	Number of persons reached by community- led messaging on key protection risks	N/A	10,553
	Shelter	Usable area per person (sq.m)	20	36
-	WASH	No. of persons per water point	250	36
		No. of persons per latrine	20	11
	Health	No. of persons per health facility	6,000	3,269
	Education	% of children access to teaching & learning centre	100%	>100%
	Food Security	% of HHs received general food distribution/e-vouchers	100%	100%



Less than 50%/minimum standard



50-80%/minimum standard



>80%/minimum standard reached

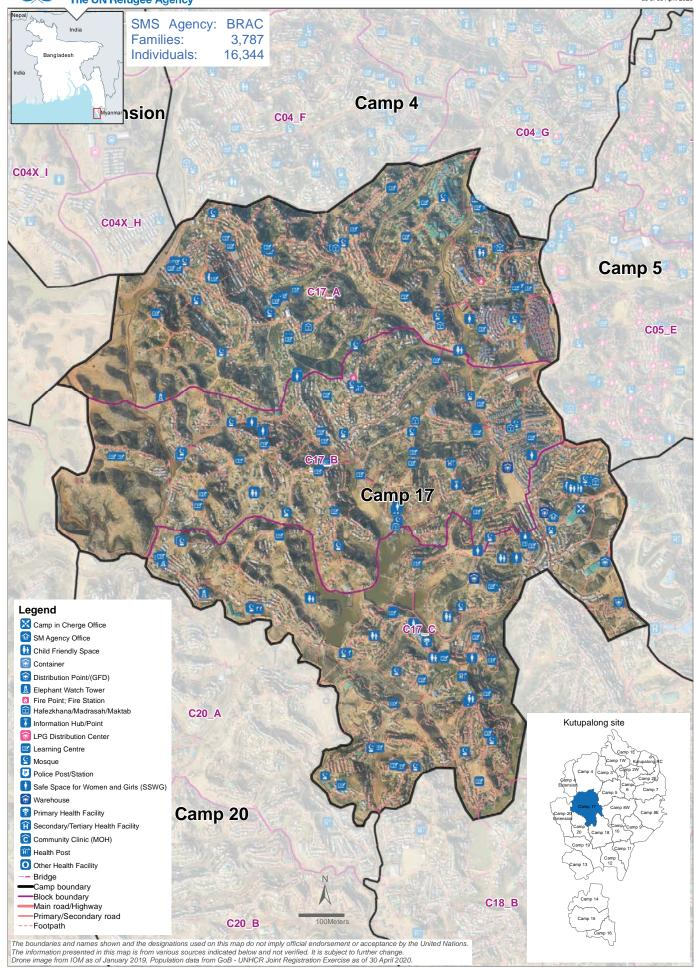
Note: ■ TBC (To Be Confirmed)

■ Cumulative data as of April 2020 unless specified

★ All infrastructure reported are cumulative from previous year and beneficiaries reached for services are from January-April 2020



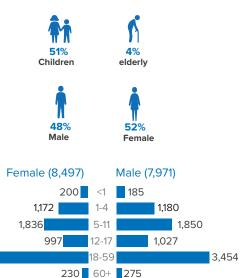
as of 30 April 2020



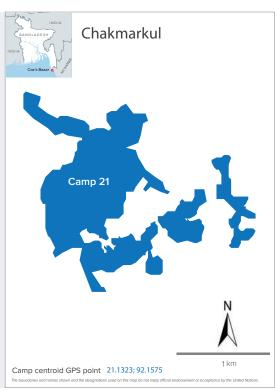
April 2020

Refugees (individuals) by age and gender breakdown

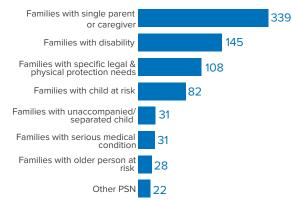
4,062



Camp in Charge RRRC Mr. Shabbir Iqbal camp21@rrrc.gov.bd +880 17 1087 6156 **SMS** Agency AAB Uttam Christofar Rozario Uttam.Rozario@actionaid.org +880 18 3367 6681 404,122 sq.m Camp area Total households 3,837 Total individuals 16,468 16 Population density (useable sq.m per person) 8.062 Children under 18 yrs. Fire points 44 1 Information points 2 Distribution centers (all type) 0 Police posts **TBC** Refugees (individuals) relocated from the camp



Refugees (HHs) with specific needs (Source: RRRC/UNHCR)



Site Management (SM) (Source: UNHCR/BRAC)

Camp coordination meeting	Monthly
Feedback / complaint mechanism functioning	Yes
Safety Unit Volunteer (SUVs) functioning	Yes
No. of participants in CCCM training conducted	0
No. of camp committee in place	0

No. of partners' presence by sector (28)

Assessment

ľ	oource.	Sector/Sub Sector 4443, B	nac,
	A	Site Management	Action Aid Bangladesh (SMS), MDMR
		Protection	SCI, APARAJEYO BANGLADESH
	4	СВР	SCI
	*1	GBV	SCI, COAST, APARAJEYO BANGLADESH
	S iy	Child Protection	SCI, APARAJEYO BANGLADESH
		Shelter/NFIs	BDRCS, BRAC
	7	WASH	BRAC, MSF, QATAR CHAIRUTY, SI
	6	Nutrition	ACF
	***	Health	QATAR CHARITY, BRAC, FIVBD
		Education	DAM, FRIENDSHIP, BRAC, MUKTI, JCF, RISDA, FIVDB, PLAN, DCA, CODEC
	3	Food Security	ICRC
	-14	Environment	IUCN

TAI NPM/IOM



No. of child friendly spaces	9
No. of counselling centres	4
No. of mental health service centres (MHSC)	5
No. of health facility with GBV CM/PSS	17
No. of integrated community centres	1
# of individuals benefiting from structured PSS services that meet minimum standards	479
# of adolescents receiving services including life skills, pre-vocational skills and resilience activities and peacebuilding skills	83
No. of safe space for women and girls (SSWG)	4
No. of women led community centre (WLCC)	1

Camp profile: Camp 21

April 2020

	Shelter/Site Infrastructure/NFI (Source: Shelter Sector, UNHCR, BRAC)			Health (Source: Health Sector, UNHCR, BRAC)	
•	No. of HHs received shelter materials for maintenance or repair	596	•	No. of health facilities No. of outpatients for medical consultations	5 6.443
	No. of HHs received LPG assistance (Stove+Cylinder)	3,810	•	from the existing total health facility	0,443
	Drains (meter) *	1,674		No. of Community Health Workers (CHWs)	30
	Bamboo bridges (meter) *	121			
	Stairs (meter) *	5,733			
3	WASH (Source: UNHCR, BRAC)			Education (Source: Education Sector, BRAC)	
_ `	No. of water points	251		No. of learning facilities established	155
	No. of functional water points	170	•	% of children aged 3-5 enrolled in learning spaces	26
	No. of latrines	680		% of children aged 6-14 enrolled in	75
	No. of functional latrines (chambers)	606		learning spaces	
				% of children aged 15-17 enrolled in learning spaces	6
E	Nutrition (Source: BRAC)			No. of learning facilitators trained	235
	No. of nutritional facilities	5			
•	No. of children treated with severe acute malnutrition	TBC			
			N. C.	Energy & Environment (Source: BRAC)	
	Food Security (Source: WFP)		•	No. of street lights installed	289
	No. of HHs received	3,792	•	No. of functional street lights	197 9
_	general food distribution/e-vouchers	•	•	Elephant watch towers	9

Site management service monitoring

Sector	Indicator	Sector standard	April, 2020 achievement	
Site Management	Presence of camp manager/administrator	Yes/No	Yes	
Protection	Number persons reached by community-limessaging on key protection risks	ed N/A	11,484	
Shelter	Usable area per person (sq.m)	20	16	
WASH	No. of persons per water point	250	97	
	No. of persons per latrine	20	27	
Health	No. of persons per health facility	6,000	3,294	
Education	% of children access to teaching & learning centre	100%	>100%	
Food Security	% of HHs received general food distribution/e-vouchers	100%	99%	



Less than 50%/minimum standard



50-80%/minimum standard



>80%/minimum standard reached

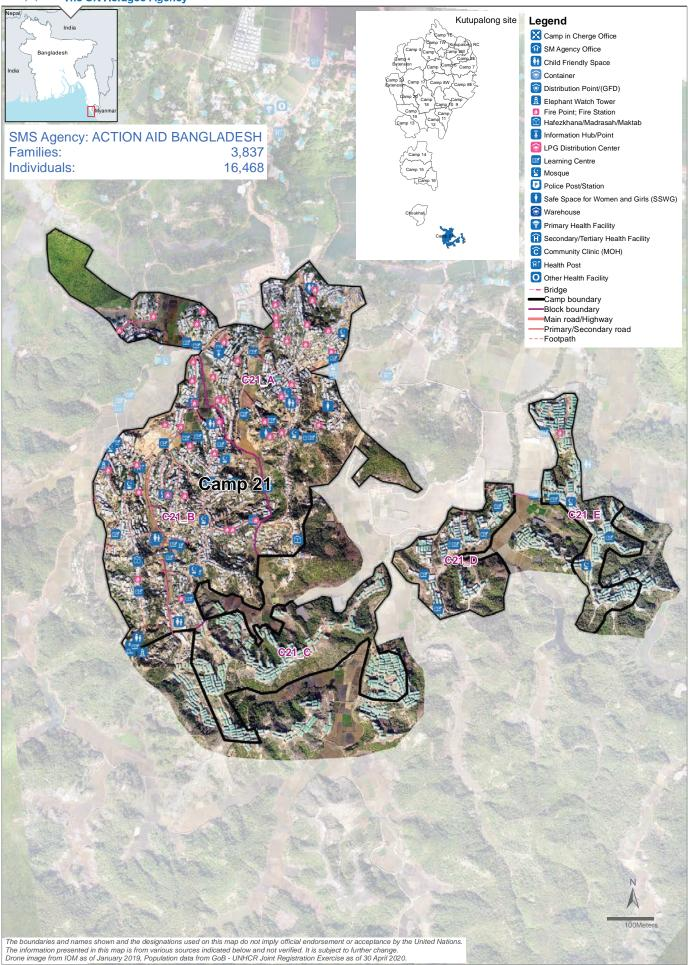
Note: ■ TBC (To Be Confirmed)

■ Cumulative data as of April 2020 unless specified



ROHINGYA REFUGEE RESPONSE - BANGLADESH Reference map - Camp 21

as of 30 April 2020



Camp profile: Camp 26 (NYP EXT)

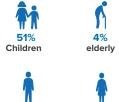
April 2020

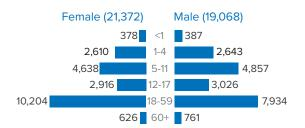
Refugees (individuals) by age and gender breakdown

52%

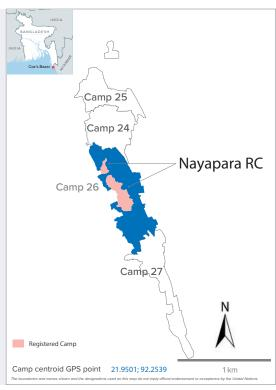
48%

Male

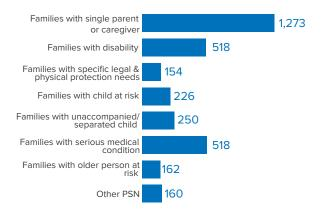




Camp in Charge RRRC Mr. Md. Khaled Hossain camp26@rrrc.gov.bd +880 18 4746 6804 **SMS** Agency AAB Tanbir U Arman tanbir.uddin@actionaid.org +880 16 3367 0807 1,720,942 sq.m Camp area Total households 9,047 Total individuals 40,440 40 Population density (useable sq.m per person) Children under 18 yrs. 20,690 60 Fire points Information points 2 7 Distribution centers (all type) 0 Police posts Refugees (individuals) **TBC** relocated from the camp



Refugees (HHs) with specific needs (Source: RRRC/UNHCR)



Site Management (SM) (Source: UNHCR/BRAC)

Camp coordination meeting	TBC
Feedback / complaint mechanism functioning	Yes
Safety Unit Volunteer (SUVs) functioning	Yes
No. of participants in CCCM training conducted	2
No. of camp committee in place	0

No. of partners' presence by sector (28) Protection (Source: Protection Sector, UNHCR/BRAC)

(S	(Source: Sector/Sub-sector 4Ws, BRAC)					
	A	Site Management	Action Aid Bangladesh (SMS), MDMR			
	4	Protection	BRAC, Rights Jessore, TAI			
•	4	СВР	TAI			
	*1	GBV	RI, TAI, IRC, YPSA, HI			
	47	Child Protection	CODEC, RI, SCI, BRAC, YPSA, HI			
		Shelter/NFIs	BRAC, BDRCS			
	=	WASH	NGOF, SI, NABOLOK			
	6	Nutrition	ACF			
	*	Health	ACF, BRAC, GK, HI, PHD, RTMI, TDH			
	\square	Education	CODEC, RISDA, BRAC, JAGORONI CHAKRA FOUNDATION, DAM, YPSA, SCI			
	die o	Food Security	BRAC, WFP			
	· P	Environment	BRAC, SSG, IUCN			
	a	Assessment	TAI, NPM/IOM			

No. of child friendly spaces	•	17
No. of counselling centres		3
No. of mental health service	e centres (MHSC)	1
No. of health facility with G	BV CM/PSS	2
No. of integrated communi	ty centres	2
# of individuals benefiting f that meet minimum standar		72
 # of adolescents receiving pre-vocational skills and re peacebuilding skills 	3	77
No. of safe space for wome	en and girls (SSWG)	1
No. of women led commun	ity centre (WLCC)	1

Camp profile: Camp 26 (NYP EXT)

April 2020

	Shelter/Site Infrastructure/NFI (Source: Shelter Sector, UNHCR, BRAC)		10 e	Health (Source: Health Sector, UNHCR, BRAC)	
	No. of HHs received shelter materials for maintenance or repair	563		No. of health facilities	3
	No. of HHs received LPG assistance (Stove+Cylinder)	8,193		No. of outpatients for medical consultations from the existing total health facility	6,557
	Drains (meter) *	3,755		No. of Community Health Workers (CHWs)	14
	Bamboo bridges (meter) *	1,034			
	Stairs (meter) *	152			
-	WASH (Source: UNHCR, BRAC)			Education (Source: Education Sector, BRAC)	
	No. of water points	153		No. of learning facilities established	397
	No. of functional water points	153		% of children aged 3-5 enrolled in	30
	No. of latrines	1,222		learning spaces	
•	No. of functional latrines (chambers)	1,222		% of children aged 6-14 enrolled in learning spaces	45
			•	% of children aged 15-17 enrolled in learning spaces	3
•	Nutrition (Source: Nutrition Sector, BRAC)		•	No. of learning facilitators trained	338
	No. of nutritional facilities	1			
•	No. of children treated with severe acute malnutrition	3		Energy & Environment (Source: BRAC)	
	Food Security (Source: WFP)		•	No. of street lights installed	433 433
•	No. of HHs received general food distribution/e-vouchers	8,978		No. of functional street lights Elephant watch towers	1

Site management service monitoring

Sector		Indicator	Sector standard	April, 2020 achievement	
	Site Management	Presence of camp manager/administrator	Yes/No	Yes	
	Protection	Number persons reached by community-led messaging on key protection risks	N/A	12,270	
	Shelter	Usable area per person (sq.m)	20	39	
=	WASH	No. of persons per water point	250	266	
		No. of persons per latrine	20	33	
	Health	No. of persons per health facility	6,000	13,551	
	Education	% of children access to teaching & learning centre	100%	63%	
	Food Security	% of HHs received general food distribution/e-vouchers	100%	99%	



Less than 50%/minimum standard



50-80%/minimum standard



>80%/minimum standard reached

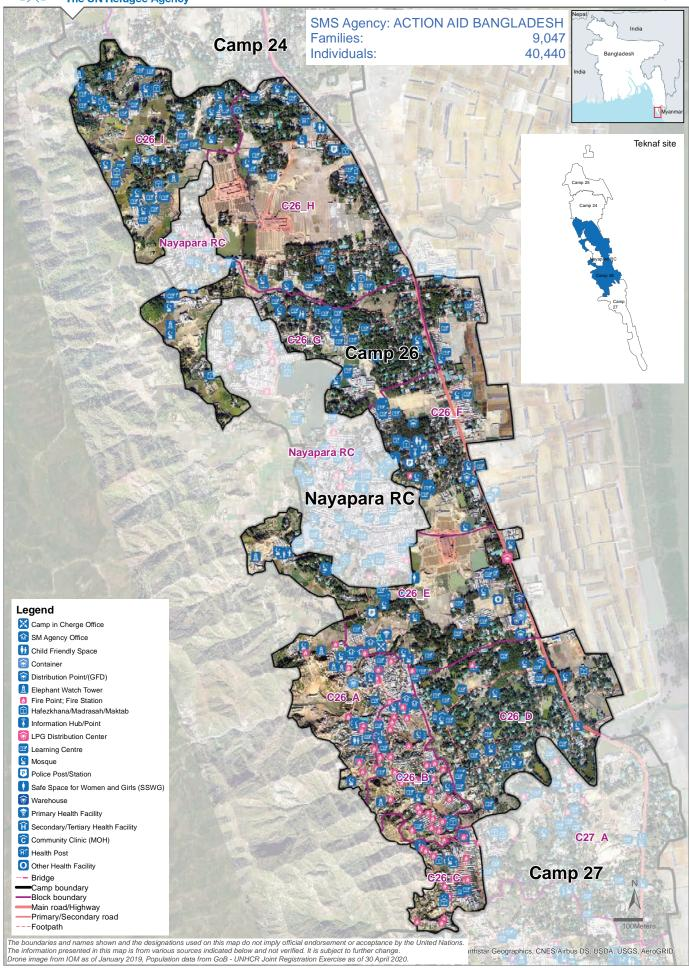
Note: ■ TBC (To Be Confirmed)

■ Cumulative data as of April 2020 unless specified

★ All infrastructure reported are cumulative from previous year and beneficiaries reached for services are from January-April 2020



as of 30 April 2020

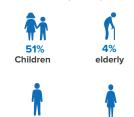


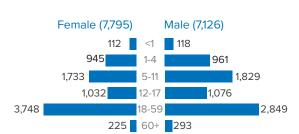
Camp profile: Camp 27

April 2020

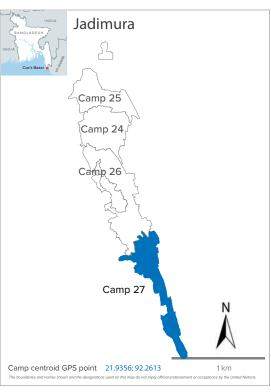
Refugees (individuals) by age and gender breakdown

48%

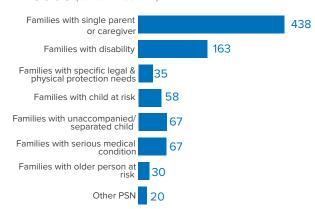




Camp in Charge **RRRC** Mr. Md. Khaled Hossain camp27@rrrc.gov.bd +880 18 4746 6804 **SMS** Agency AAB **Anamul Haque** anamul.haque@actionaid.org +880 19 1656 8548 Camp area 1,334,319 sq.m Total households 3,242 Total individuals 14,921 Population density 63 (useable sq.m per person) Children under 18 yrs. 7.576 Fire points 60 2 Information points 4 Distribution centers (all type) 0 Police posts **TBC** Refugees (individuals) relocated from the camp



Refugees (HHs) with specific needs (Source: RRRC/UNHCR)



Site Management (SM) (Source: UNHCR/BRAC)

Camp coordination meeting	Bi-weekly
Feedback / complaint mechanism functioning	Yes
Safety Unit Volunteer (SUVs) functioning	Yes
No. of partners reached by CCCM trainings	0
No. of camp committee in place	0

No. of partners' presence by sector (27)

(Source.	Source. Sector Sub Sector 4405, Bridey					
AND	Site Management	Action Aid Bangladesh (SMS), MDMR				
	Protection	BRAC, Rights Jessore, TAI, YPSA, RI, DSS, HI, NGOF, CODEC				
4	CBP	TAI, OXFAM, BITA				
*1	GBV	RI, TAI, NGOF				
S il	Child Protection	CODEC, RI, TDH, DSS, ASD				
	Shelter/NFIs	BRAC, BDRCS				
-	WASH	NGOF, SI, SCI, ANANDO, TDH				
***	Health	BRAC, LH, RI, SCI, IRC, PHD, HI				
	Education	CODEC				
	CwC	BRAC				
	Food Security	WFP, BRAC				
· P	Environment	CNRS, IUCN, GUK, BRAC, SI, OXFAM, SCI, WHH				
	Assessment	TAI, NPM/IOM				

Protection (Source: Protection Sector, UNHCR/BRAC)

 No. of child friendly spaces 	4
No. of counselling centres	5
No. of mental health service centres (MHSC)	2
No. of health facility with GBV CM/PSS	2
 No. of integrated community centres 	0
# of individuals benefiting from structured PSS services that meet minimum standards	319
 # of adolescents receiving services including life skills, pre-vocational skills and resilience activities and peacebuilding skills 	197
No. of safe space for women and girls (SSWG)	0
No. of women led community centre (WLCC)	1



Camp profile: Camp 27

April 2020

	Shelter/Site Infrastructure/NFI (Source: Shelter Sector, UNHCR, BRAC)			Health (Source: BRAC)	
	No. of HHs received shelter materials for	268		No. of health facilities	1
	maintenance or repair			No. of outpatients for medical consultations *	1,588
	No. of HHs received LPG assistance (Stove+Cylinder)	3,234		from the existing total health facility	40
	Drains (meter) *	2,906		No. of Community Health Workers (CHWs)	18
	Bamboo bridges (meter) *	343			
	Stairs (meter) *	190			
4	WASH (Source: UNHCR, BRAC)			Education (Source: Education Sector, BRAC)	
•	VVASTI (Source: UNHCR, BRAC)			No. of learning facilities established	51
	No. of water points	248	_		20
	No. of functional water points	248	•	% of children aged 3-5 enrolled in learning spaces	39
	No. of latrines	1,133		% of children aged 6-14 enrolled in	48
	No. of functional latrines (chambers)	1,027		learning spaces	
	(•	% of children aged 15-17 enrolled in learning spaces	5
6	Nutrition (Source: BRAC)		•	No. of learning facilitators trained	102
	No. of nutritional facilities	1			
•	No. of children treated with severe acute malnutrition	5			
				Energy & Environment (Source: BRAC)	
	Food Security (Source:WFP)			No. of street lights installed	290
			•	No. of functional street lights	240
	No. of HHs received general food distribution/e-vouchers	3,108	•	Elephant watch towers	4

Site management service monitoring

Sector	r	Indicator	Sector standard	April, 2020 achievement
	Site Management	Presence of camp manager/administrator	Yes/No	Yes
	Protection	Number persons reached by community-led messaging on key protection risks	N/A	717
	Shelter	Usable area per person (sq.m)	20	63
=	WASH	No. of persons per water point	250	60
		No. of persons per latrine	20	14
	Health	No. of persons per health facility	6,000	14,921
	Education	% of children access to teaching & learning centre	100%	28%
	Food Security	% of HHs received general food distribution/e-vouchers	100%	96%



Less than 50%/minimum standard



50-80%/minimum standard



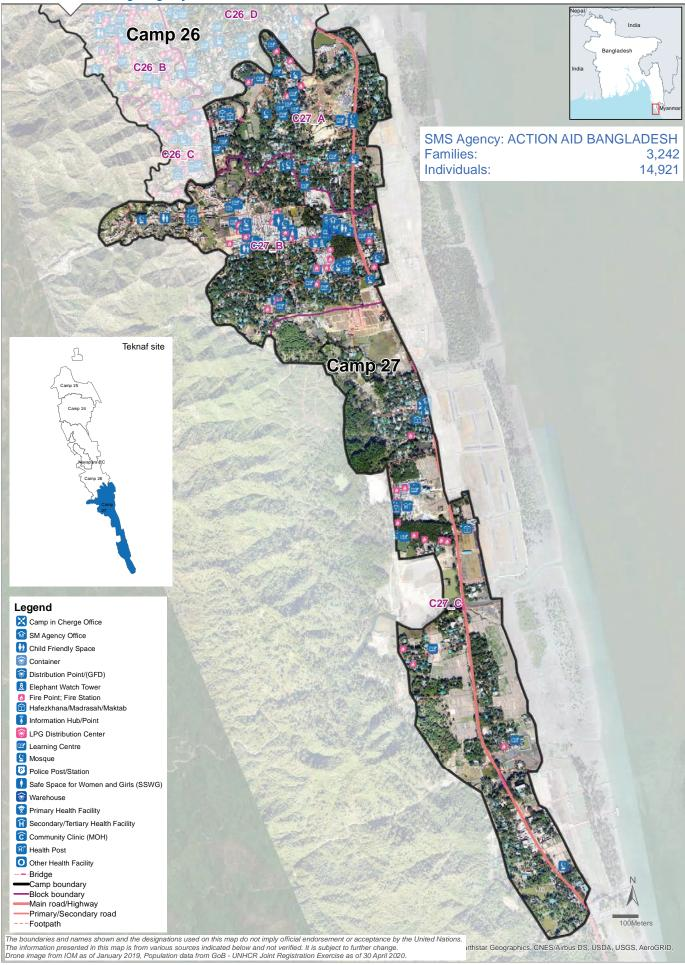
>80%/minimum standard reached

Note: ■ TBC (To Be Confirmed)

■ Cumulative data as of April 2020 unless specified



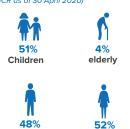
as of 30 April 202



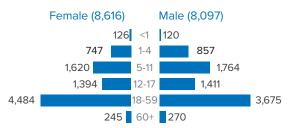
Camp profile: Kutupalong RC

April 2020

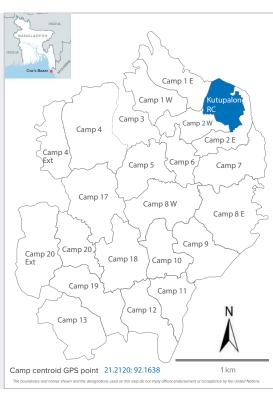
Refugees (individuals) by age and gender breakdown



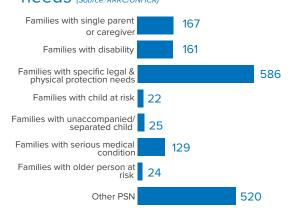
Female



Camp in Charge RRRC Md. Khalilur Rahman Khan ktp@rrrc.gov.bd +880 18 1935 9953 **SMS** Agency **BRAC** Md. Sultan Mahmud sultan.mah@brac.net +880 17 0127 0739 Camp area 387,319 sq.m Total households Total individuals 16,713 Population density 19 (useable sq.m per person) 7,793 Children under 18 yrs. Fire points 44 Information points 3 Distribution centers (all type) Police posts **TBC** Refugees (individuals) relocated from the camp



Refugees (HHs) with specific needs (Source: RRRC/UNHCR)

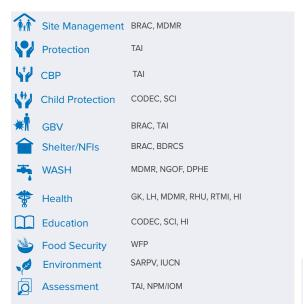


Site Management (SM) (Source: UNHCR/BRAC)

Camp coordination meeting	Monthly
Feedback / complaint mechanism functioning	Yes
Safety Unit Volunteer (SUVs) functioning	Yes
No. of partners reached by CCCM trainings	0
No. of camp committee in place	1

No. of partners' presence by sector (15) Protection (Source: Protection Sector, BRAC)

(Source: Sector/Sub-sector 4Ws, BRAC)





	No. of child friendly spaces	0
	No. of counselling centres	3
	No. of mental health service centres (MHSC)	4
	No. of health facility with GBV CM/PSS	0
	No. of integrated community centres	0
	# of individuals benefiting from structured PSS services that meet minimum standards	569
•	# of adolescents receiving services including life skills, pre-vocational skills and resilience activities and peacebuilding skills	160
	No. of safe space for women and girls (SSWG)	1
	No. of women led community centre (WLCC)	0



Camp profile: Kutupalong RC

April 2020

	Shelter/Site Infrastructure/NFI (Source: Shelter Sector, UNHCR, BRAC)			Health (Source: BRAC)	
	No. of HHs received shelter materials for maintenance or repair	114	•	No. of health facilities	5
	No. of HHs received LPG assistance (Stove+Cylinder)	2,647	•	No. of outpatients for medical consultations from the existing total health facility	24,304
	Drains (meter) *	1,118	•	No. of Community Health Workers (CHWs)	28
	Bamboo bridges (meter) ★	16			
	Stairs (meter) ★	1,496			
				Education (Source: Education Sector, BRAC)	
-	WASH (Source: UNHCR, BRAC)				
•			•	No. of learning facilities established	32
	No. of water points	226	•	% of children aged 3-5 enrolled in	7
	No. of functional water points	144		learning spaces	
	No. of latrines	166		% of children aged 6-14 enrolled in learning spaces	14
	No. of functional latrines (chambers)	166	_	.	22
			•	% of children aged 15-17 enrolled in learning spaces	33
	Nutrition (Source: BRAC)			No. of learning facilitators trained	126
	No. of nutritional facilities	1			
	No. of children treated with severe acute	61			
	malnutrition		W	Energy & Environment (Source: BRAC)	
				Lifetgy & Lifvitotiment (Source: BRAC)	
	Food Security (Source: WFP)		•	No. of street lights installed	172
	•			No. of functional street lights	26
	No. of HHs received general food distribution/e-vouchers	3,097	•	Elephant watch towers	0
	general 1004 distribution/e-vouchers				

Site management service monitoring

Sector	Indicator	Sector standard	April, 2020 achievement
Site Management	Presence of camp manager/administrator	Yes/No	Yes
Protection	Number of persons reached by community- led messaging on key protection risks	N/A	9,184
Shelter	Usable area per person (sq.m)	20	19
WASH	No. of persons per water point	250	114
	No. of persons per latrine	20	101
Health	No. of persons per health facility	6,000	3,343
Education	% of children access to teaching & learning centre	100%	>100%
Food Security	% of HHs received general food distribution/e-vouchers	100%	99%



Less than 50%/minimum standard



50-80%/minimum standard

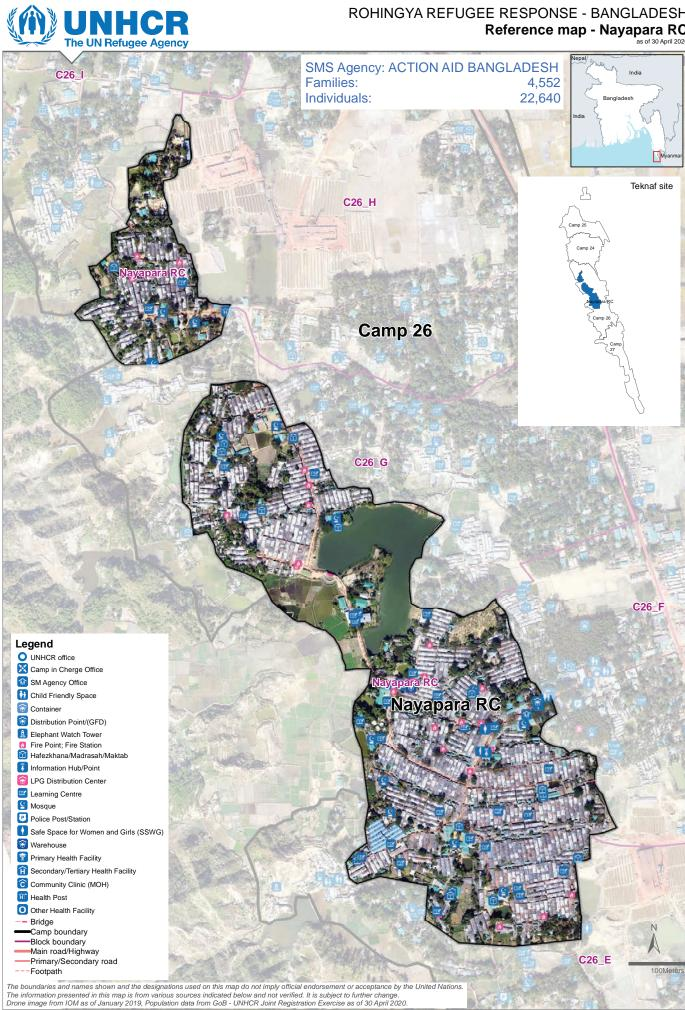


>80%/minimum standard reached

Note: ■ TBC (To Be Confirmed)

■ Cumulative data as of April 2020 unless specified



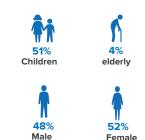


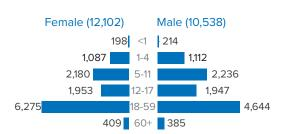
Printing date: 14 May 2020 Sources: UNHCR, IOM, RRRC, REACH, ISCG Author: UNHCR - Sub-Office Cox's Bazar Feedback: bgdcoim@unhcr.org

Camp profile: Nayapara RC

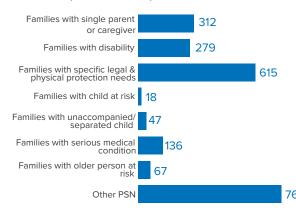
April 2020

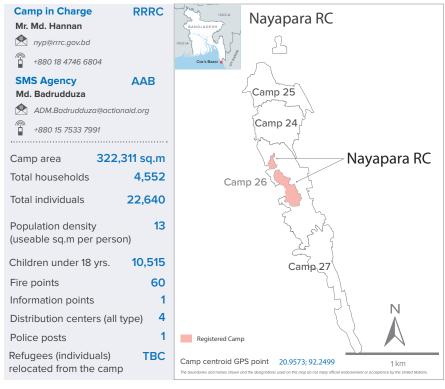
Refugees (individuals) by age and gender breakdown





Refugees (HHs) with specific needs (Source: RRRC/UNHCR)





Site Management (SM) (Source: UNHCR/BRAC)

Camp coordination meeting	Monthly
Feedback / complaint mechanism functioning	Yes
Safety Unit Volunteer (SUVs) functioning	Yes
No. of partners reached by CCCM trainings	0
No. of camp committee in place	1

No. of partners' presence by sector (16)

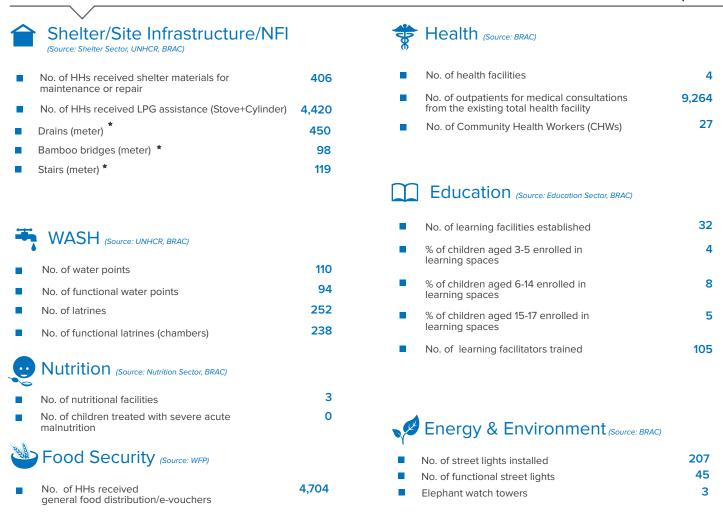
	Site Management	Action Aid Bangladesh (SMS), MDMR
	Protection	TAI, HI
4	СВР	TAI
*1	GBV	RI, TAI
L ii/	Child Protection	CODEC, RI, SCI, TAI
	Shelter/NFI	BRAC, BDRCS
=	WASH	MDMR, NGOF, DPHE
	Nutrition	ACF, SCI
***	Health	GK, LH, MDMR, RI, BRAC, HI, RHU, RTMI, TAI
	Education	CODEC, SCI
4	Food Security	BRAC, WFP
	Environment	IUCN
Q	Assessment	TAI, NPM/IOM

Protection (Source: Protection Sector, UNHCR/BRAC)

No. of child friendly spaces	2
No. of counselling centres	6
No. of mental health service centres (MHSC)	1
No. of health facility with GBV CM/PSS	0
No. of integrated community centres	2
# of individuals benefiting from structured PSS services	1,796
that meet minimum standards	
# of adolescents receiving services including life skills,	0
pre-vocational skills and resilience activities and	
peacebuilding skills	
No. of safe space for women and girls (SSWG)	0
No. of women led community centre (WLCC)	0

Camp profile: Nayapara RC

April 2020



Site management service monitoring

Secto	or	Indicator	Sector standard	April, 2020 achievement	
	Site Management	Presence of camp manager/administrator	Yes/No	Yes	
	Protection	% of persons reached by community-led messaging on key protection risks	N/A	14,445	
	Shelter	Usable area per person (sq.m)	20	12	
-	WASH	No. of persons per water point	250	306	
		No. of persons per latrine	20	100	
	Health	No. of persons per health facility	6,000	5,660	
	Education	% of children access to teaching & learning centre	100%	>100%	
	Food Security	% of HHs received general food distribution/e-vouchers	100%	>100%	



Less than 50%/minimum standard (



50-80%/minimum standard



>80%/minimum standard reached

Note: ■ TBC (To Be Confirmed)

Cumulative data as of April 2020 unless specified

★ All infrastructure reported are cumulative from previous year and beneficiaries reached for services are from January-April 2020



