Age of beneficiaries

7%

Elderly

24%

Men

17%

Boys

19%

Girls

Activity Mapping

(as of July 2020)

Key figures

Implementing Partner

Progarmme/ Technical Partner



Distinct Activities



Implementing Partner breakdown

International partners

National partners

Activity Status

19,063

Total Activity

16,485

Ongoing activities

39

Planned activities (with secured funding)

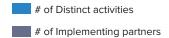
2,533

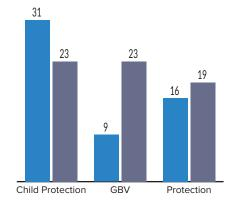
Completed activities

6

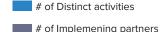
Cancelled

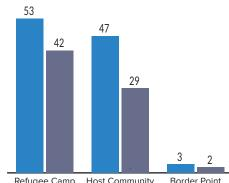
of distinct activities and partners per sub-sector



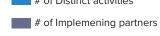


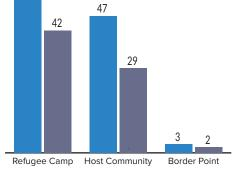
of distinct activities and



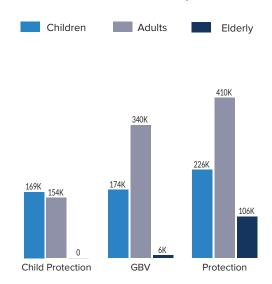


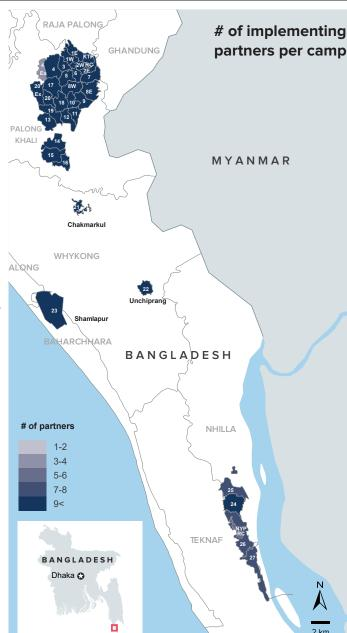
partners per site





Breakdown of beneficiaries per sub-sector





The boundaries and names shown and the designations used on this map do not imply official endorsement or acceptance by the United Nations.

Information in this report is based on protection partner 5W reporting as of July 2020

33%

Women