

Cash-Based Interventions Dashboard Quarter 1

Uganda Refugee Response Plan (RRP) 2020-2021

January - March 2021

Overview

The response seeks to explore opportunities to transition from in-kind to cash-based assistance, to the extent possible. The injection of cash, through unconditional multi-purpose, and conditional cash-based interventions seem to have multiplier effects on food security, social cohesion and reduction of aid dependency.

Key Achievements

1. Robust technical support to cash interventions

2. Improved coordination through revitalization of settlement and regional level cash working groups 3. Improved advocacy on cash based

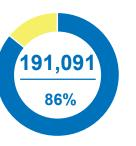
challenges

4. Provision of 2021 reference MEB in process 5. Scale up of cash based on market analysis and assessment

Key Challenges

1. Changing regulatory environment around Cash transfers 2. Stringent processes for refugees to become bank agents

Key indicators



Households receiving any form of cash-based assistance* Target: 221,000

Households receiving multipurpose cash-based assistance Target: 83,000

Objective: Access to cash and voucher assistance for basic needs expanded

Actual

17,865

22%

Amount of multipurpose cash and voucher assistance Target: 31.6 billion UGX

4.98bn

16%

Annual target

Indicator	Actual	Target/Standard ('21)	Actual 📃 against annu	ial target 🦰
Households receiving any form of ca	ash-based assistance*			
- Congolese and other refugees	130,016	116,000	>100%	
South Sudanese refugees	50,618	100,400	50%	
Burundian refugees	10,457	4,000	>100%	
Households receiving multi-purpose	e cash-based assistance			
Congolese and other refugees	16,685	34,000	50%	
South Sudanese refugees	900	47,000	2%	
Burundian refugees	280	2,000	14%	
Amount of multi-purpose cash and v	voucher assistance			
Congolese and other refugees	4.26 bn	21.4 bn	20%	
South Sudanese refugees	0.66 bn	8.8 bn	8%	
Burundian refugees	0.06 bn	1.4 bn	4%	
Objective: Financial inclusi	on and access to fi	nancial servic	es promoted	
Indicator	Actual	Target/Standard ('21)	Actual 📕 against annua	al target 📃
ndividuals receiving financial litera	cy trainings			
- Congolese and other refugees	11,993	10,000	>100%	
- South Sudanese refugees	237	14,000	2%	
- Burundian refugees	0	1,000		
Achievements data: ActivityInfo	Author: UNHCR Representa	ation in Uganda Feedb	oack: ugakaimug@unhcr.org	For more info: www.ugandarefugees.org
Sector contacts: Jamal Abu Musa	Stephan Deutscher	Publis	shed: June 2021	Note: indicators marked with * add up

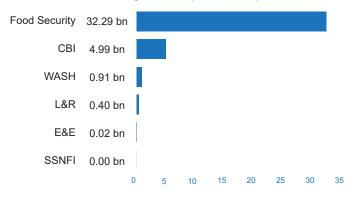
Sector contacts: Jamal Abu Musa abumusa@unhcr.org +256759739419

Stephan Deutscher stephan.deutscher@wfp.org +256781049813 Published: June 2021

Note: indicators marked with * add up mulitple forms of cash and voucher asistance and have the potential for overlap

Cross-sectoral analysis of all cash-based interventions (amounts in UGX)

Amount of cash transfers by sector (in billions)



6

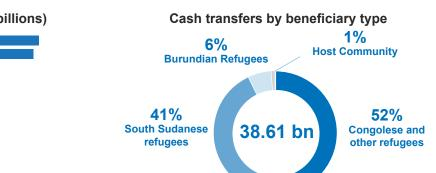
8

10

WFP	32.29 bn								
LWF	2.47 bn								
DRC	2.17 bn								
SCI	0.57 bn								
ACF	0.34 bn	1							
WVI	0.20 bn	L							
ADRA	0.14 bn								
CRS	0.14 bn								
MercyCorps	0.12 bn								
NRC	0.09 bn								
URCS	0.04 bn								
Malteser	0.02 bn								
Palm Corps	0.01 bn								
YAN	0.01 bn								
DCA	0.00 bn								
	0		5	10	15	20	25	30	35

Amount of cash transfers by partner (in billions)

Note: for Livelihoods & Resilience the value of CBI interventions is only based on cash-for-work, as amounts for households who received productive assets through cash are not available. Host community interventions are included in all cases.



Amount of cash transfers by district (in billions)

2



Isingiro

Terego

Kikuube

Koboko

Yumbe

Lamwo

Kampala

Moyo

Adjumani

Kyegegwa

Kamwenge

Kiryandongo

9.00 bn

8.72 bn

6.63 bn

4.11 bn

3.15 bn

2.96 bn

2.43 bn

0.79 bn

0.33 bn

0.28 bn

0.12 bn

0.10 bn

