

SPAIN Weekly snapshot - Week 26 (28 Jun - 4 Jul 2021)

The charts below are based on figures from the Ministry of Interior and UNHCR estimates. All figures are provisional and subject to change

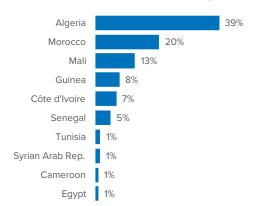


Total Sea and Land Land (Ceuta & Melilla) Sea +80% **14,191** Arrivals as of 439 Dif. 2020 Dif. 2020 Dif. 2020 4 Jul 2021² 4 Jul 2021² 985 990 Arrivals Week 261 Arrivals Week 26¹ Arrivals Week 261 Dif. last week: +30% Dif. last week: +30% Dif. last week: -17% Dif. 2020: +126% Dif. 2020: +131% Dif. 2020: -58% Avg. daily arrivals Week 261 Avg. daily arrivals Week 261 Avg. daily arrivals Week 261 Dif. 2020: +126% Dif. 2020: -41% Dif. 2020: +131% Avg. weekly arrivals in Jul so far² Avg. weekly arrivals in Jul so far² Avg. weekly arrivals in Jul so far² Dif. 2020: % Dif. 2020: % Dif. 2020: %

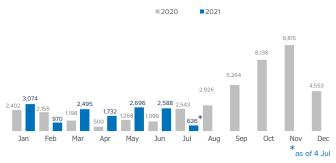
Sea and land arrivals during the last five weeks¹

990 761 483 281 31 May - 6 Jun 7 - 13 Jun 14 - 20 Jun 21 - 27 Jun 28 Jun - 4 Jul

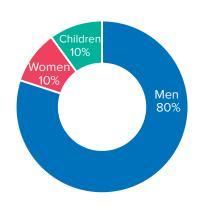
Most common nationalities, Jan - Sep 2020²



Arrivals per month²



Demographic breakdown, Jan - Sep 2020²



Source: UNHCR Spain data portal & Ministry of Interior

Note: official data of arrivals in Ceuta from 17 May onwards have not been made available and are currently under analysis by the Ministry of Interior. UNHCR will include this information as soon as it

Based on UNHCR estimates ²Based on figures from the Spanish Ministry of Interior and UNHCR estimates