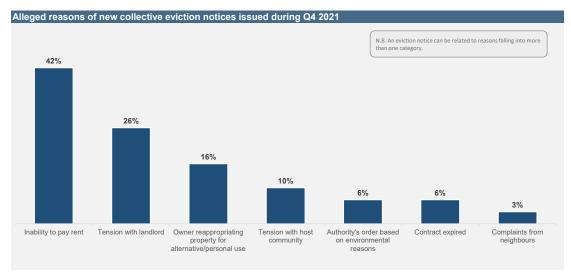
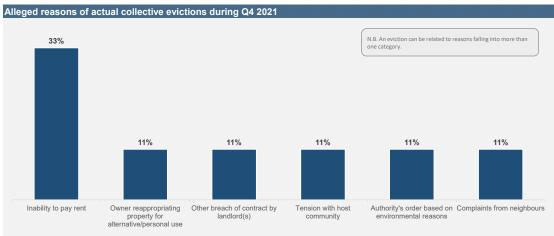
## COLLECTIVE EVICTIONS AND EVICTION NOTICES

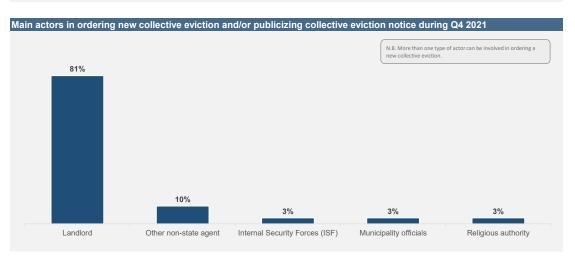
Report covering October - December 2021 (Q4)

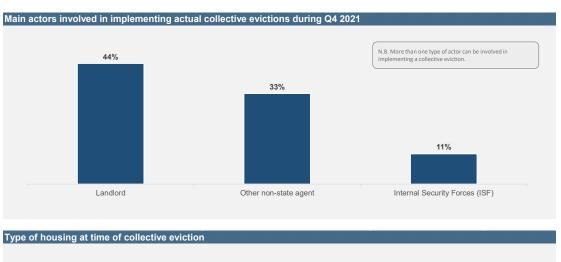


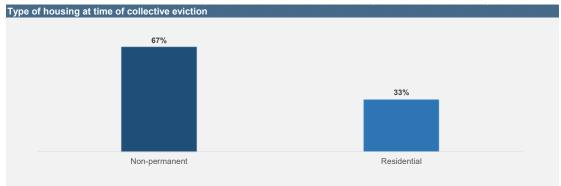
KEY FIGURES	
Collective evictions recorded during Q4 2021	9
Individuals affected by actual collective evictions during Q4 2021	487
Families affected by actual collective evictions during Q4 2021	91
Persons who remain under threat of collective eviction (based on collective eviction notices issued during the past 12 months)	10,425
New collective eviction notices issued during Q4 2021	31
Individuals affected by new collective eviction notices issued during Q4 2021	4.100






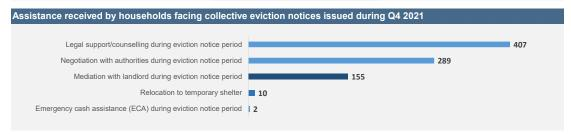


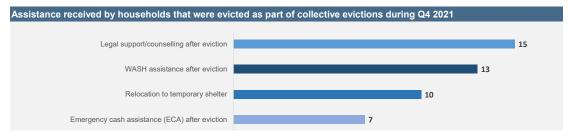


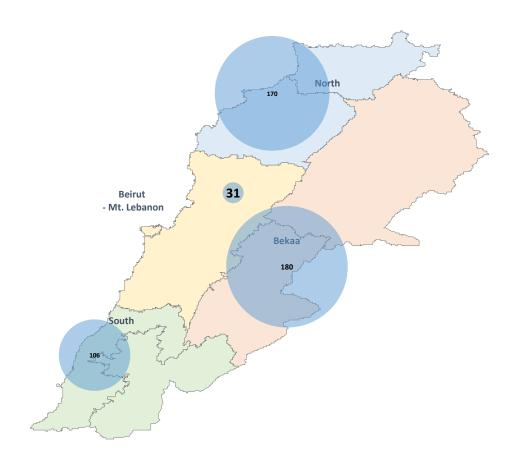












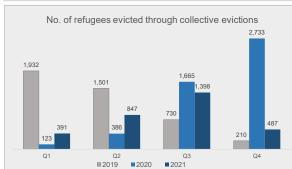
# COLLECTIVE EVICTIONS AND EVICTION NOTICES

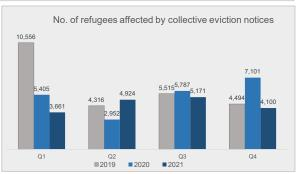
Report covering October - December 2021

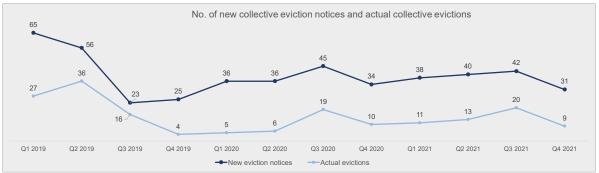


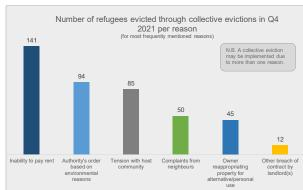
# **Trends Charts on Collective Evictions**

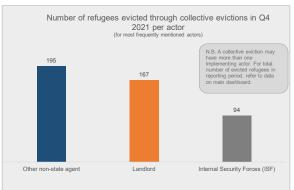


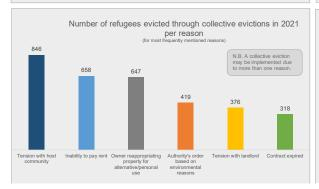


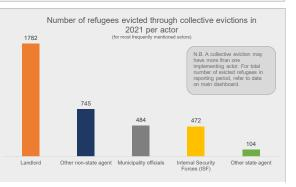












# COLLECTIVE EVICTIONS AND EVICTION NOTICES

Report covering October - December 2021



# **Trends Charts on Collective Evictions**

