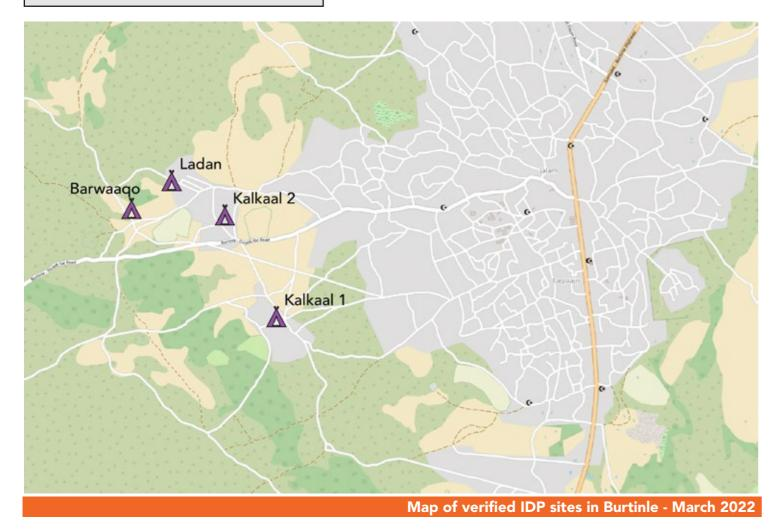


VERIFIED IDP SITES IN BURTNLE AS OF MARCH 2022

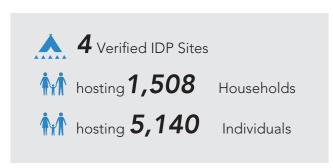
Download dataset - https://bit.ly/3wH5yGy

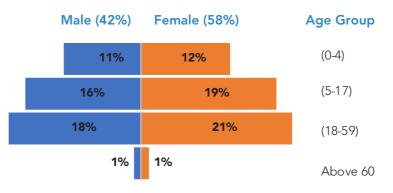


Assessment overview

CCCM partner in Burtinle, PSA, conducted a site verification exercise in March 2022. 4 IDP sites were identified hosting 869 households or 3,471 individuals. Compared to the Detailed Site Assessment conducted in November 2021, there was a decrease of 639 Households or 1,669 individuals. The number of IDP sites remained the same.

Demographic data of IDPs living in Burtinle





People living with disability

Using the washington group disability questions, statistics of people living with disabilities were derived

20 (35% Female) have difficulty with seeing (even wearing glasses)

14 (36% Female) have difficulty with hearing (even using a hearing aid)

150% Female) have difficulty with communicating and/or understanding

16 (31% Female) have difficulty with walking and/or climbing stairs

34 (74% Female) have difficulty with dressing and/or washing

16 (19% Female) have difficulty with remembering/concentrating

108 (3%)

people living with disability

Eviction Risk Mapping

IDP sites were assessed based on their risk of eviction. Several factors were put into consideration such as IDP site tenure, type of agreements in place and whether an eviction notice has been issued recently.

None of IDP sites have been classified as having extreme (0%) and high (0%)

100% of sites are landowner authorized occupancy

50% of sites have no agreement in place

100% of those that have agreements have oral agreements

100% of those that have agreements have no agreed end dates

None% of sites have been issued with eviction notice within the last 3 months

IDP sites were assessed based on their risk of flooding.

None IDP sites (0%) have been classified as extreme (always floods) and high (floods frequently)



