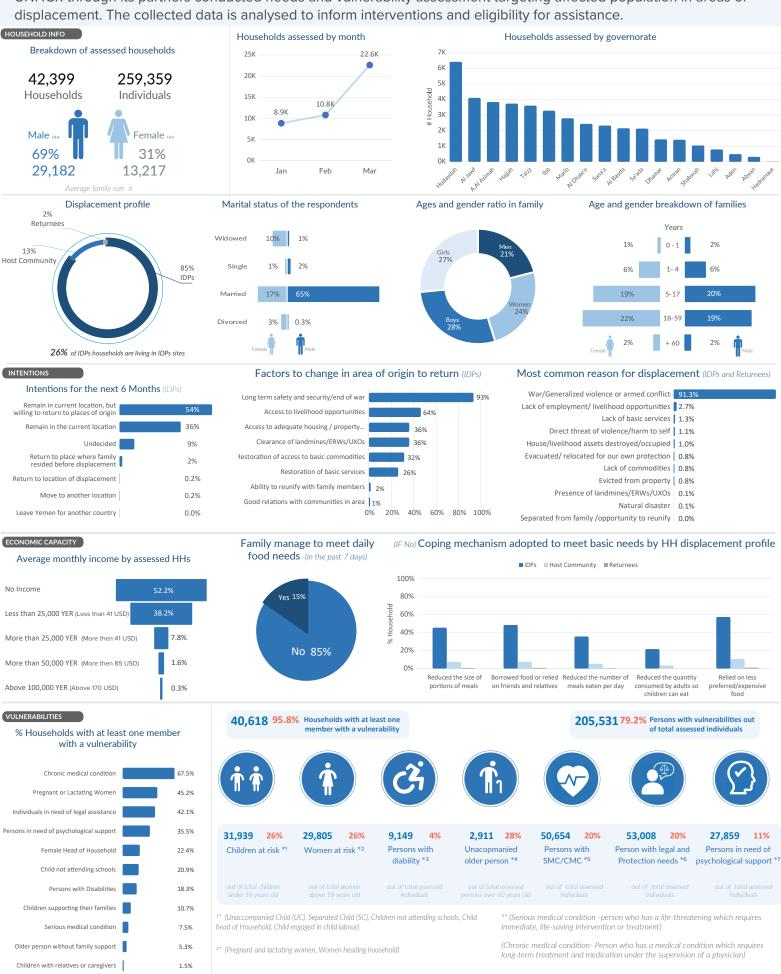


UNHCR through its partners conducted needs and vulnerability assessment targeting affected population in areas of



3* (Persons with mental disabilities, Persons with sensory disabilities, Persons

4* (Persons 60 years old. or above (older person) separated from her/his

relatives, family, children, and who is not cared for by another adult.

0.5%

with physical disabilities)

Single father

Unaccompanied children

Child Head of Household

6* (Persons with protection concern (including arrest or detention); women and girls

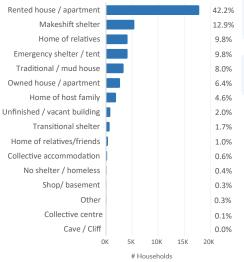
7* (Persons with Injury because of conflict; Person exhibiting signs of psychological

affected by violence; Persons with other specific needs)

UNHCR Yemen: IDPs Protection Monitoring Update

1 Jan 2022 - 31 Mar 2022 SHELTER & HOUSING, LAND and PROPERTY (HLP)

% Households by type of shelter

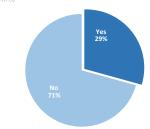




18,040

Households that do not reside in an owned, rented home, or shop/basement, and make monetary or in-kind payments for their current shelter

HHs received notification of eviction from their current shelter

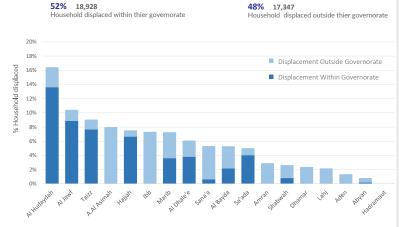


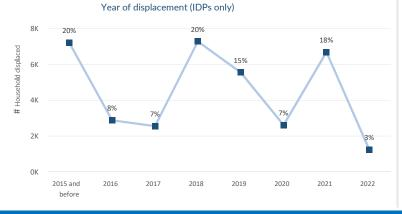
Household per shelter condition

Type of Shelter	Good	Average	Poor	Destroyed
Unfinished / vacant building	1.1%	24.0%	73.0%	1.9%
Transitional shelter	5.3%	59.9%	33.4%	1.4%
Traditional / mud house	2.9%	36.3%	59.5%	1.4%
Shop/ basement	0.8%	18.3%	78.6%	2.3%
Rented house/apartment	22.4%	42.5%	34.7%	0.4%
Owned house/apartment	29.1%	48.4%	21.9%	0.6%
No shelter / homeless	0.0%	0.0%	0.0%	0.0%
Makeshift shelter	1.4%	14.1%	78.7%	5.9%
Home of relatives/friends	17.0%	51.4%	30.9%	0.8%
Home of relatives	19.0%	48.1%	32.6%	0.4%
Home of host family	11.4%	43.1%	45.3%	0.3%
Emergency shelter / tent	1.0%	9.3%	85.2%	4.5%
Collective centre	18.4%	44.7%	36.8%	0.0%
Collective accommodation	12.4%	39.8%	47.4%	0.4%
Cave / Cliff	0.0%	25.0%	75.0%	0.0%
Other	18.8%	30.4%	49.3%	1.5%

IDPs: Governorate of Displacement 36,275 IDPs 1 - 1,000 1,001 - 2,000 2.001 - 3.000 < 3.001 None

Displacement (within/outside) each governorate





CIVIL REGISTRATION & DOCUMENTATION



Households with at least one child not registered with a birth certificate out of overall assessed households

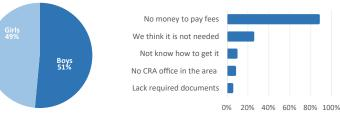


68,850

Children (ages 0-18) not registered with a birth certificate out of overall children

Children without a birth certificate

Reasons for not getting birth certificate





Households with at least one member did not obtain a national identity card out of overall assessed households



39,992

Family members (age over 18) lacking a national identity card out of overall adults

Adult lack the national ID card

Barriers/Reasons for not getting national ID card

