

Eritrean Refugees Overview in Sudan

are temporarily hosted in reception centres.

services and shelter.

Eritrean Refugees and Asylum-seekers



130.379 ndividuals



130,379

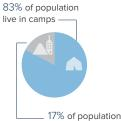
Individually Registered

Households Registered

Registration Status

Average Family Size

Population Distribution



Total Registered 20,451

2018 2019 ² Refugee Status Determination

1.381

live out of camps

1,228

Registration Statistics Since 2018

Persons with Disabilities

3.417

3% of Eritrean registered population are persons with

Unaccompanied and Separated Children¹

83

2021

1.915 Since Jan 2018 (only Individually registered)

Total RSD² 3,633

2022

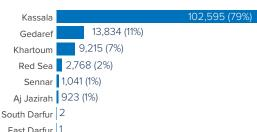
Eritrean Refugees and Asylum-seekers Per State

UNHCR continues to receive new arrivals in East Sudan, largely from Eritrea. The Commission of Refugees (COR)

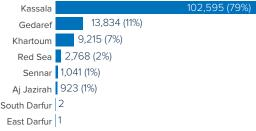
receives and assists asylum-seekers at the border where they

Within 1-2 weeks they are transported to Shagarab camps

where they undergo screening, registration, and Refugee Status Determination (RSD) while receiving life-saving

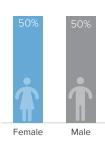


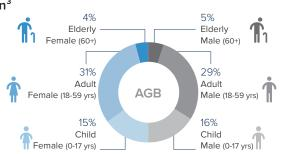
New Arrivals Trends (2018 - 2022)



Age-gender Breakdown³

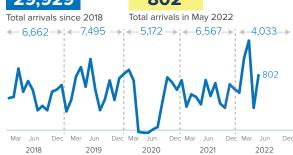
Un-registered



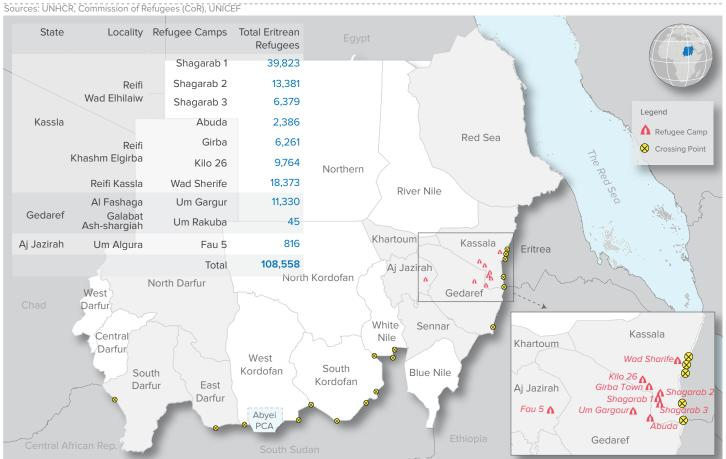


941

29.929 802



³ Population distribution statistics are based on registered individuals only.



The boundaries and names shown and the designations used on this map do not imply official endorsement or acceptance by the United Nations

Abyei region: Final status of the Abyei area is not yet determined.



