### **Context &** Methodology

More than 4.7 million refugees from Ukraine have been recorded across Europe and more than 2.8 million refugees from Ukraine have been registered for temporary protection or similar national protection schemes in Europe as of 25 May 2022 (UNHCR). Since 28 February, a total of 2,164,5001 movements back into Ukraine from the Western border have taken place. The number of border crossings out of Ukraine into neighboring countries is still declining and the number of crossings back is now higher.

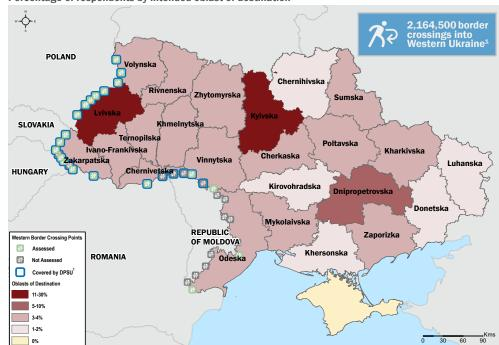
Movement back to Ukraine may be pendular, and do not necessarily indicate sustainable returns as the situation across Ukraine remains highly volatile and unpredictable.2

In May 2022, as part of the longitudinal study conducted by IMPACT, 709 refugees who left Ukraine were contacted to follow up interviews. 6 out of 100 that responded to a second follow up reported to have returned to Ukraine six weeks after having first left the country.3

To understand the drivers of such movements and people's intentions, 3,005 interviews were conducted with people crossing back to Ukraine from Poland, Slovakia, Hungary, Romania and Moldova. Interviews were conducted in neighboring countries at checkpoints, reception centers and railway stations in the vicinity of the Ukrainian border, and began on 3 April. This factsheet includes cumulative responses from 3 April to 25 May.

Interviewees were selected among individuals reportedly wanting to enter Ukraine purposively to gain a broader understanding of experiences and intentions. The sample is not statistically representative and results should therefore only be considered as indicative.

The map on the right shows assessed checkpoints, as well as percentage of respondents by reported oblast/area of destination.



### **X** Information on movement back to Ukraine

going to their area of origin in Likraine 86%

<b>80%</b> or	responden	its reporte	ed going to their area of origin in Ukraine			
Sample distribution,			Reasons for returning <sup>4</sup>		Intended duration of stay <sup>5</sup>	
by country of departure		rture	Perception of safety in area of return 51%		1 - 2 days	5%
Poland	2,505	83%	Temporary visit to home	14%	3 days - one week	6%
Slovakia	242	8%	Reunite with family	11%	One week - one month	5%
Romania	172	6%	Temporary visit to see family	7%	More than one month	1%
Moldova	64	2%	Temporary visit to get supplies	5%	Permanent return	48%
Hungary	22	1%	Support family members to evacuate	3%	Don't know	35%
<b>D</b>			A CONTRACTOR CONT			

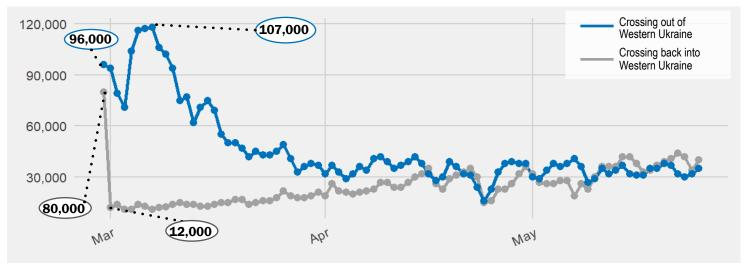
#### Proportion of age/gender of interviewees

94% female / 6% male 22% 18 - 30 12% 34% 31 - 40 20% 25% 41 - 50 15% 15% 51 - 64 30% 4% 65 + 23%

Proportion of respondents reported to be travelling with the following vulnerable groups<sup>4</sup>



## Movement trends out of and back to Western Ukraine<sup>1</sup>



<sup>1</sup>Crossing numbers of Ukrainian nationals recorded by the State Border Guard Service in Western Ukraine for 23 border crossings since 28 February (<u>DPSU</u>) <sup>2</sup>Does not consider multiple movements of the same individual. <sup>3</sup>IMPACT <sup>4</sup>KI had multiple answer options (total may be >100%) <sup>5</sup>Results only include 2,266 interviews.





#### Percentage of respondents by intended oblast of destination

## i Top Oblasts of intended destination

## **Q** Lvivska Oblast (876 interviewees)

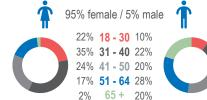
#### Sample distribution, by country of departure

Poland	861	98%
Romania	8	1%
Slovakia	6	0.9%
Hungary	1	0.1%

#### **Reasons for returning<sup>3</sup>**

Perception of safety in area of return	49%
Temporary visit to home	11%
Temporary visit to get supplies	8%
Reunite with family	8%
Temporary visit to see family	7%

#### Proportion of age/gender of interviewees



# Proportion of respondents reported to be travelling with the following vulnerable groups<sup>4</sup>

0	0	0
Children 0 to 5 years	8%	
Children 6 to 18 years	27%	
Elderly 65+ year	4%	
Persons with disabilities	1%	1

### **Dnipropetrovska Oblast** (211 interviewees)

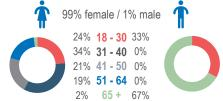
#### Sample distribution, by country of departure

Poland	181	86%
Slovakia	22	10%
Romania	5	2%
Hungary	2	1%
Moldova	1	1%

#### **Reasons for returning<sup>3</sup>**

Perception of safety in area of return	46%
Temporary visit to home	20%
Reunite with family	7%
Support family to evacuate	5%

#### Proportion of age/gender of interviewees



# Proportion of respondents reported to be travelling with the following vulnerable groups<sup>4</sup>

Children 0 to 5 years	22%	
Children 6 to 18 years	53%	
Elderly 65+ year	7%	
Pregnant and lactating women	1%	I.

<sup>4</sup>KI had multiple answer options (total may be >100%)

The UN Refugee Agency

# **Q** Kyiv City & Kyivska Oblast (609 interviewees)

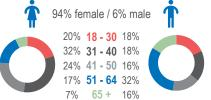
Sample	distribution,	by	country	of	departure
--------	---------------	----	---------	----	-----------

Poland	449	74%			
Slovakia	89	15%			
Romania	47	8%			
Moldova	15	2%			
Hungary	9	1%			

#### **Reasons for returning**<sup>3</sup>

Perception of safety in area of return	65%
Reunite with family	10%
Temporary visit to home	9%
Temporary visit to see family	6%
To work in Ukraine	4%

#### Proportion of age/gender of interviewees



# Proportion of respondents reported to be travelling with the following vulnerable groups<sup>4</sup>

Children 0 to 5 years	14%	
Children 6 to 18 years	46%	
Elderly 65+ year	9%	
Persons with disabilities	2%	1

## **Zakarpatska Oblast** (115 interviewees)

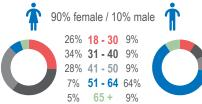
#### Sample distribution, by country of departure

•		
Slovakia	55	48%
Poland	31	27%
Romania	20	17%
Hungary	7	6%
Moldova	2	2%

#### **Reasons for returning<sup>3</sup>**

Temporary visit to get supplies	44%
Perception of safety in area of return	35%
Reunite with family	5%
Temporary visit to see family	5%

#### Proportion of age/gender of interviewees



Proportion of respondents reported to be travelling with the following vulnerable groups<sup>4</sup>

3%
5%
)%
6



