
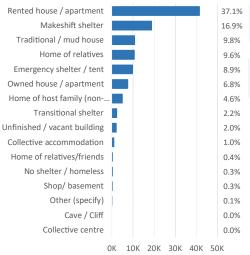


UNHCR through its partners conducted socio-economic assessment targeting affected populations in areas of displacement. The collected data is analysed to inform interventions and eligibility for assistance.



SHELTER & HOUSING, LAND and PROPERTY (HLP)

% Households by type of shelter



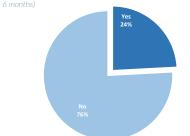
Households



Households that do not reside in an owned, rented home, or shop/basement, and make monetary or 3,834 in-kind payments for their current shelter

HHs received notification of eviction from their current shelter

IDPs Movement



Household per shelter condition

Good	Average	Poor	Destroyed
2.2%	15.2%	67.4%	15.2%
7.0%	35.6%	56.8%	0.6%
18.4%	44.7%	36.8%	0.0%
1.2%	11.8%	80.6%	6.3%
9.4%	43.1%	47.2%	0.4%
16.3%	46.5%	36.8%	0.5%
17.0%	51.4%	30.9%	0.7%
0.7%	14.3%	78.7%	6.4%
18.8%	30.4%	49.3%	1.4%
25.6%	50.5%	23.5%	0.4%
20.9%	43.0%	35.4%	0.6%
1.5%	20.1%	76.5%	1.8%
1.7%	40.0%	57.0%	1.3%
6.2%	59.8%	33.0%	1.0%
0.7%	25.9%	69.9%	3.4%
	2.2% 7.0% 18.4% 1.2% 9.4% 16.3% 17.0% 0.7% 18.8% 25.6% 20.9% 1.5% 1.7% 6.2%	2.2% 15.2% 7.0% 35.6% 18.4% 44.7% 11.8% 9.4% 43.1% 16.3% 46.5% 17.0% 51.4% 0.7% 14.3% 18.8% 30.4% 25.6% 50.5% 20.9% 43.0% 1.5% 20.1% 1.7% 40.0% 6.2% 59.8%	2.2% 15.2% 67.4% 7.0% 35.6% 56.8% 18.4% 44.7% 36.8% 1.2% 11.8% 80.6% 9.4% 43.1% 47.2% 16.3% 46.5% 36.8% 17.0% 51.4% 30.9% 0.7% 14.3% 78.7% 18.8% 30.4% 49.3% 25.6% 50.5% 23.5% 20.9% 43.0% 35.4% 1.5% 20.1% 76.5% 1.7% 40.0% 57.0% 6.2% 59.8% 33.0%

CIVIL REGISTRATION & DOCUMENTATION

Birth Certificate



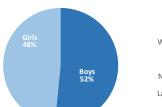
58% 58,675 Households with at least one child not registered with a birth certificate out of overall assessed households



189,767

Children (ages 0-18) not registered with a birth certificate out of overall children

Children without a birth certificate



Reasons for not getting birth certificate



National Identity Card

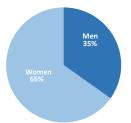


Households with at least one member did not obtain a national identity card out of overall assessed households

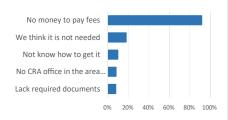


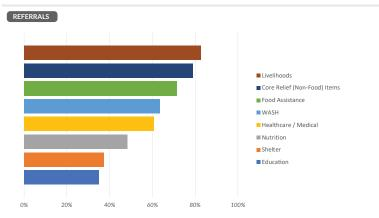
Family members (age over 18) lacking a national identity card out of 106,492 overall adults

Adult lack the national ID card

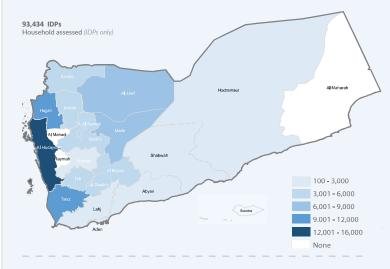


Reasons for not getting national ID card



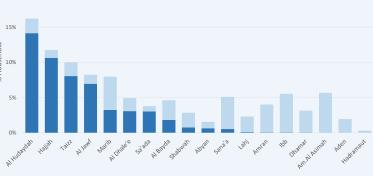


IDPs: Governorate of Displacement



Displacement within / outside governorate





Year of displacement for assessed IDP (IDPs only)

