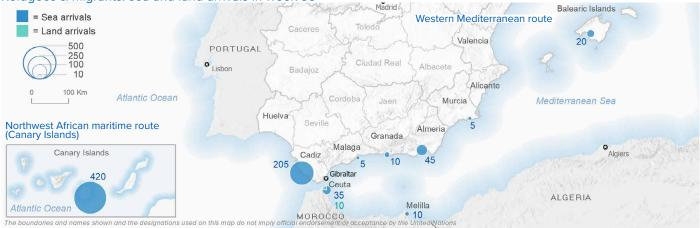


SPAIN Weekly snapshot - Week 35 (29 Aug - 4 Sep 2022)

The charts below are based on figures from the Ministry of Interior and UNHCR estimates. All figures are provisional and subject to change

Refugees & migrants: sea and land arrivals in week 351



Arrivals in Spain

19,947Arrivals as of 4 Sep 2022²

-8%Dif. 2021

18,329 Sea Arrivals²
Dif. 2021: -11%

1,618
Land Arrivals²
Dif. 2021: +60%

767 Arrivals Week 35Dif. last week: +73%
Dif. 2021: -48%

■ Western Mediterranean

8,928Arrivals as of 4 Sep 2022²

-25% Dif. 2021

7,310 Sea Arrivals²
Dif. 2021: -33%

1,618Land Arrivals²
Dif. 2021: +60%

Arrivals Week 35¹
Dif. last week: -22%
Dif 2021: -57%

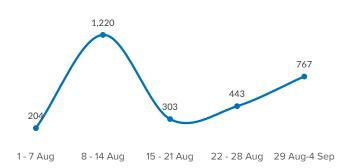
Northwest African maritime (Canary Islands)

11,019 Arrivals as of 4 Sep 2022² +12% Dif. 2021

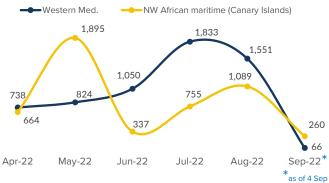
11,019 Sea Arrivals² Dif. 2021: +12%

422
Arrivals Week 35¹
Dif. last week: Dif. 2021: -38%

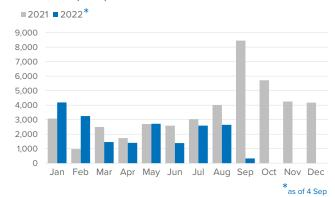
Arrivals in Spain during the last five weeks¹



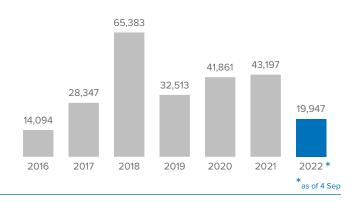
Arrivals in Spain by route during the last six months²



Arrivals in Spain per month²



Arrivals in Spain per year²



UNHCR / Sep 8 2022

Source: <u>UNHCR Spain data portal</u> ¹Based on UNHCR estimates.