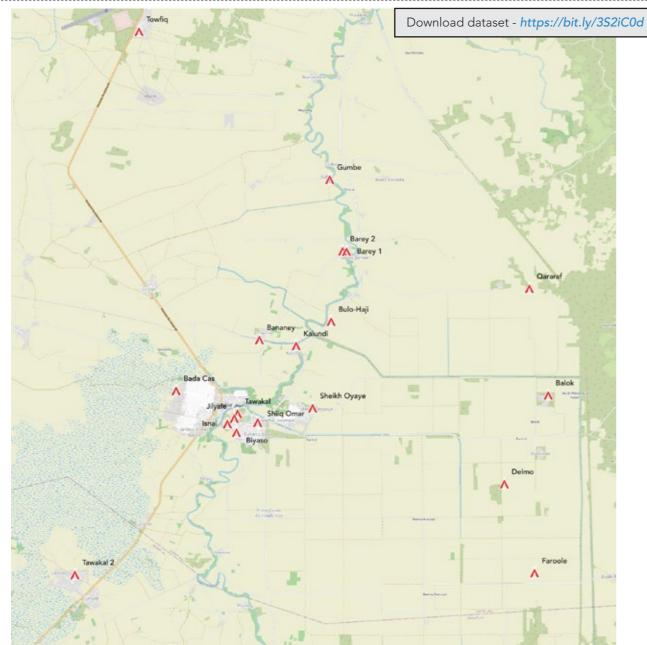


VERIFIED IDP SITES IN JOWHAR AS OF OCTOBER 2022

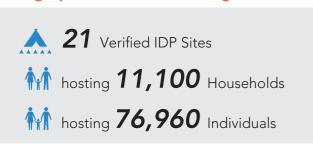


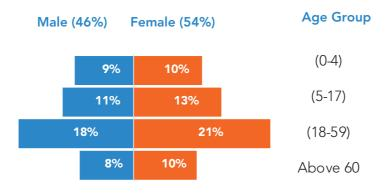
Map of verified IDP sites in Jowhar - October 2022

Assessment overview

A joint IDP site verification exercise was conducted in Jowhar in October 2022. The operation was led by the CCCM Partner CESDO, WISE, Juba Foundation, DAN and the Middle Shabelle IDP Commision. 21 IDP sites were identified hosting 11,100 households or 76,960 individuals. Compared to the previous site verification exercise carried out in October 2021, there was an increase of 9 IDP sites, 5,847 HH/46,614 Individuals.

Demographic data of IDPs living in Jowhar





People living with disability

Using the washington group disability questions, statistics of people living with disabilities were

342 (43% Female) have difficulty with seeing (even wearing glasses)

329 (53% Female) have difficulty with hearing (even using a hearing aid)

203 (44% Female) have difficulty with communicating and/or understanding

320 (53% Female) have difficulty with walking and/or climbing stairs

219 (53% Female) have difficulty with dressing and/or washing

190 (52% Female) have difficulty with remembering/concentrating

Eviction Risk Mapping

1,603 (2.1%)

people living with disability

IDP sites were assessed based on their risk of eviction. Several factors were put into consideration such as IDP site tenure, type of agreements in place and whether an eviction notice has been issued recently.

76% of sites have communal ownership/permanent ownership

52% of sites have no agreement in place

90% of those that have agreements have oral agreements

100% of those that have no agreements have agreed end dates

29% of sites have been issued with eviction notice within the last 3 months

Flood Risk Mapping

IDP sites were assessed based on their risk of flooding.

12 IDP sites (100%) have been classified

