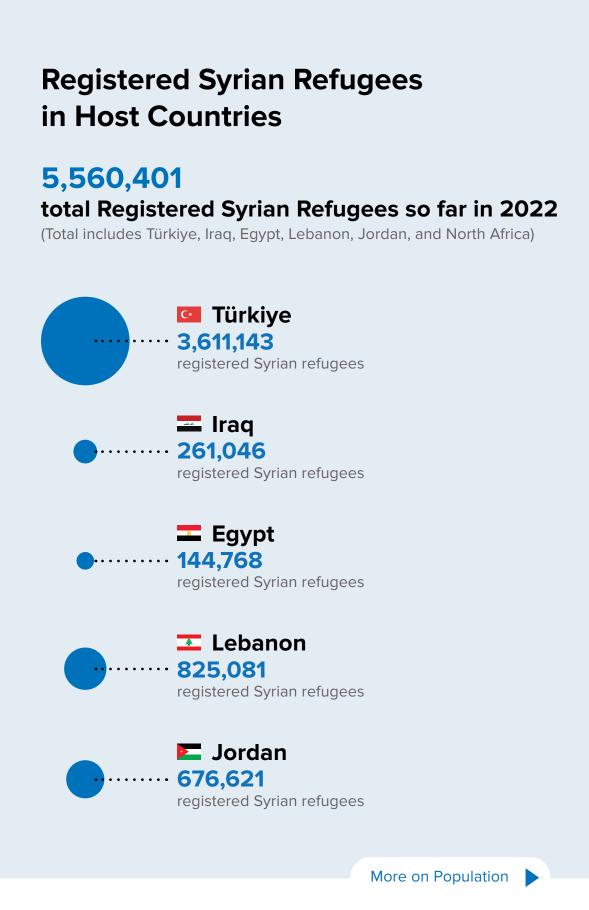


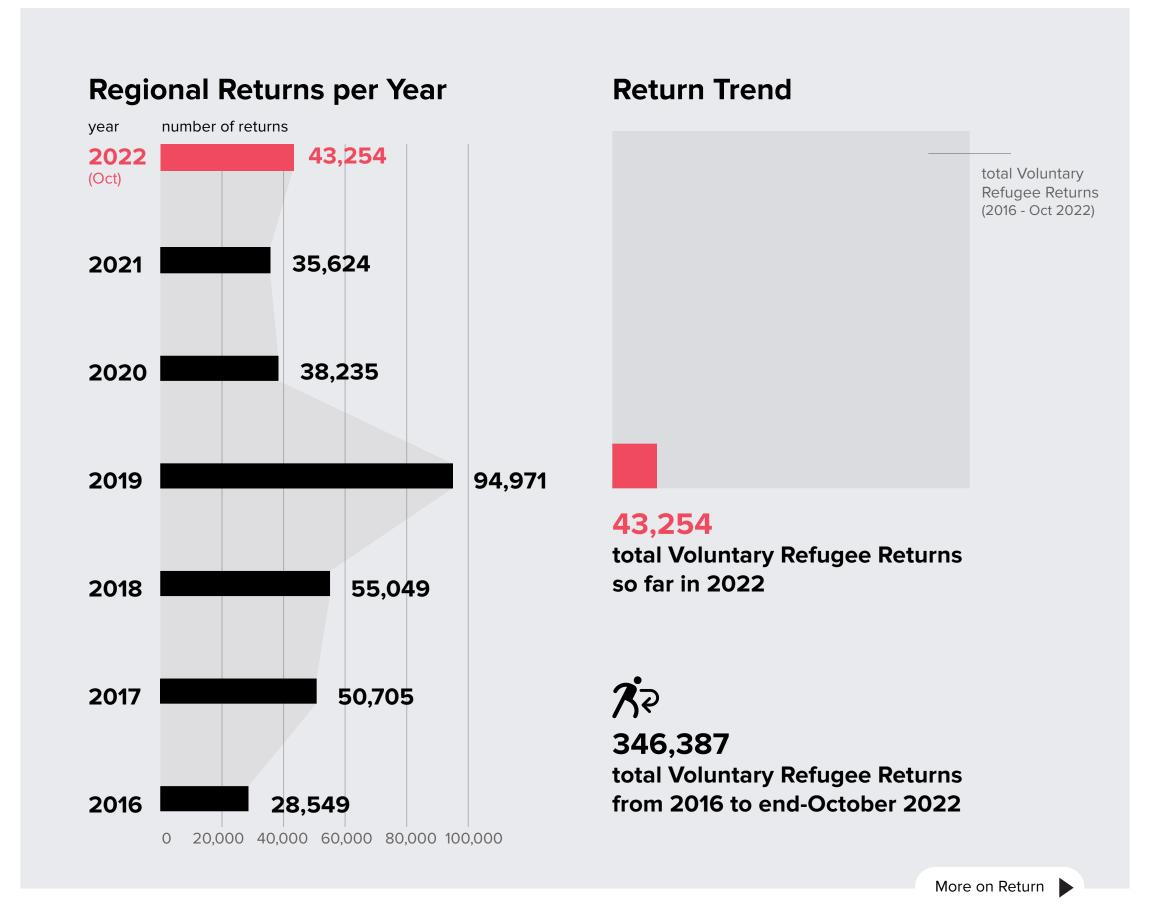


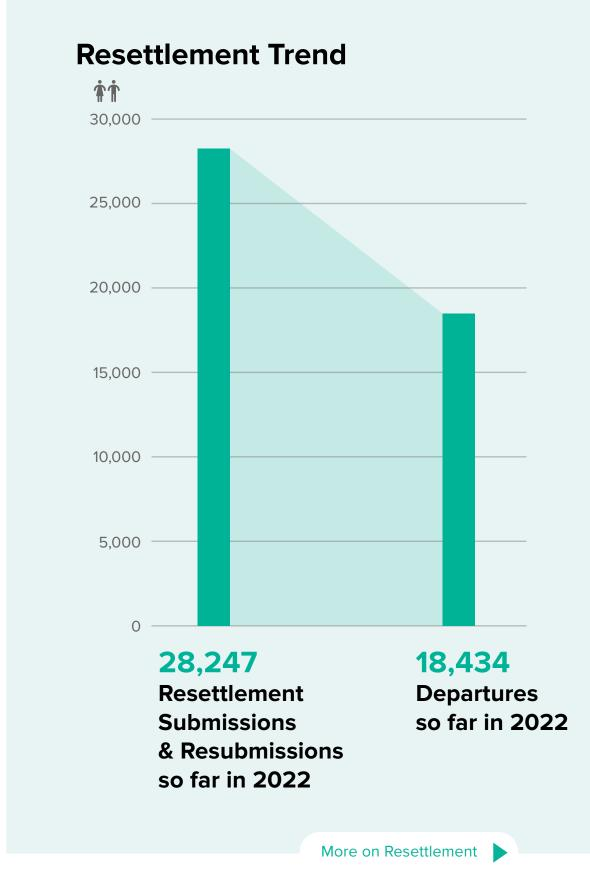
### **Durable Solutions**

31 October 2022 / Egypt, Iraq, Jordan, Lebanon, and Türkiye

Durable solutions for refugees from Syria are based on a comprehensive protection and solutions strategy which seeks to: 1) support host country and community resilience; 2) enable refugee self-reliance, including access to services, legal work opportunities and livelihoods; 3) expand access to resettlement in third countries and other complementary pathways, and; 4) plan for the return of refugees to Syria, on a voluntary basis, when conditions for a safe, dignified and sustainable return are in place.







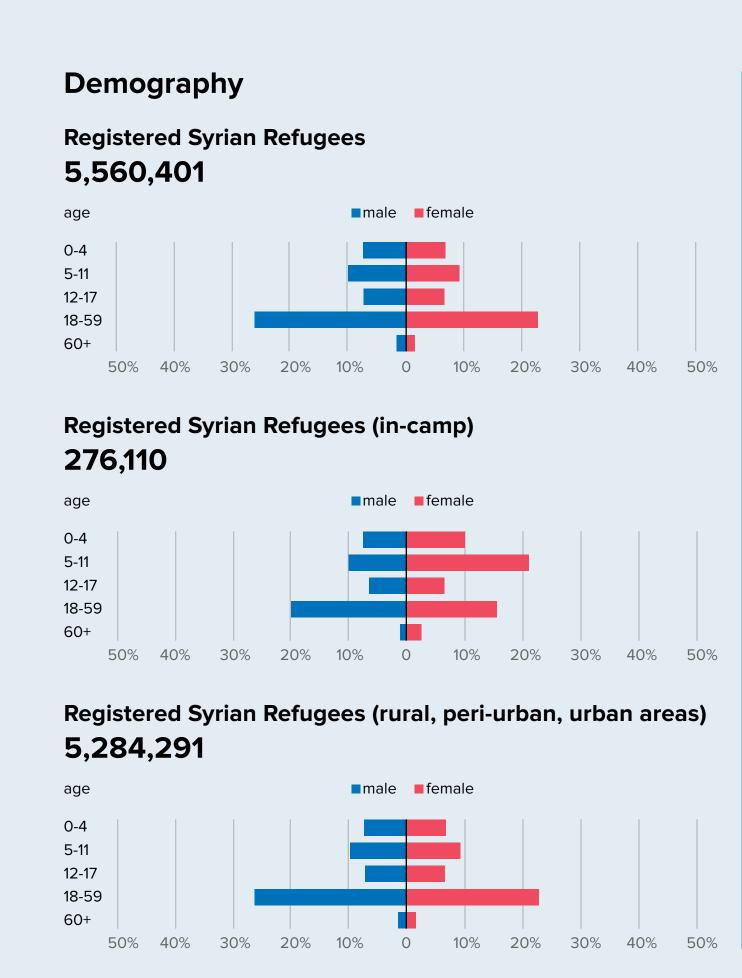




# Registered Syrian Refugees in Host Countries

31 October 2022 / Egypt, Iraq, Jordan, Lebanon, and Türkiye

### **Registered Syrian Refugees in Host Countries** 5,560,401 total Registered Syrian Refugees so far in 2022 (Total includes Türkiye, Iraq, Egypt, Lebanon, Jordan, and North Africa) **Türkiye** 3,611,143 registered Syrian refugees **Iraq** 261,046 registered Syrian refugees **Egypt** 144,768 registered Syrian refugees Lebanon 825,081 registered Syrian refugees **Jordan** 676,621 registered Syrian refugees



#### **Key Facts**



**47%** of the registered Syrian refugees are children under the age of 18.



95% of Syrian refugees across the region reside within the host community, mainly in urban areas; **5%** reside in camps.



Syrian refugee youth aged between 15 and 24 years old constitute around 20% of the total registered Syrian population in the five countries.



9% of individuals were found to have a disability in Lebanon, 30% with physical or intellectual needs in Jordan, and 8% of Syrian refugees are considered to have disability in Egypt.





## Return Trends

31 October 2022 / Egypt, Iraq, Jordan, Lebanon, and Türkiye

#### **Total Monitored Returns** since **2016**

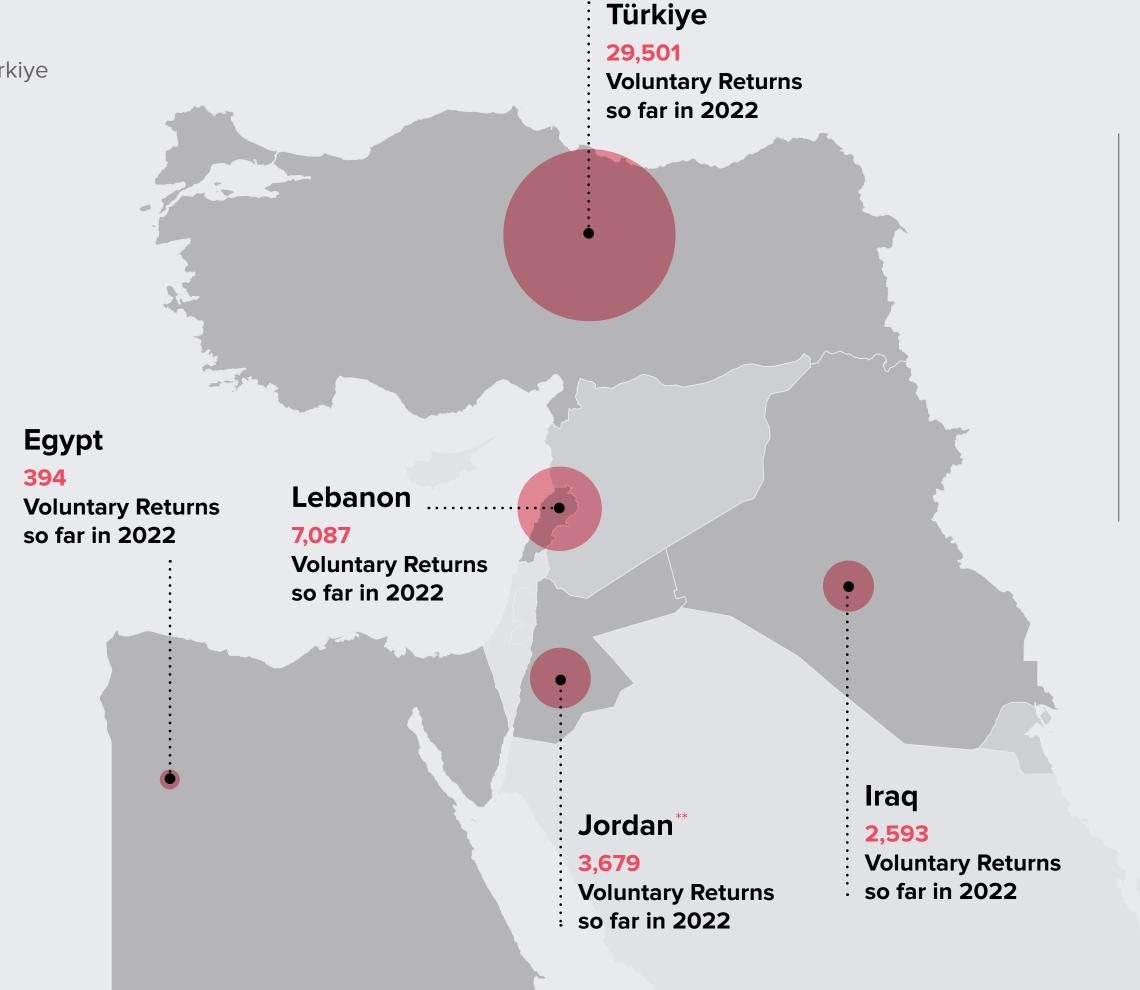
346,387

153,306 Türkiye 52,621 Iraq 2,150 **Egypt** 73,666 Lebanon 64,644 Jordan

#### **Total Monitored Returns** so far in 2022

43,254

29,501 Türkiye 2,593 Iraq 394 **Egypt** 7,087 Lebanon **Jordan 3,679** 



#### **Return Average**

**Daily Return Average** in 2022

142

**Monthly Return Average** in 2022

4,325

**Page** 1 2 3 4 5

<sup>\*</sup> The numbers reported are only those verified or monitored by UNHCR and do not reflect the entire number of returns, which may be significantly higher.

<sup>\*\*</sup> Since the re-opening of the border on 15 October 2018, the methodology for returns data was adapted. The return data after 15 October 2018 remains tentative and is undergoing validation and readjustments.





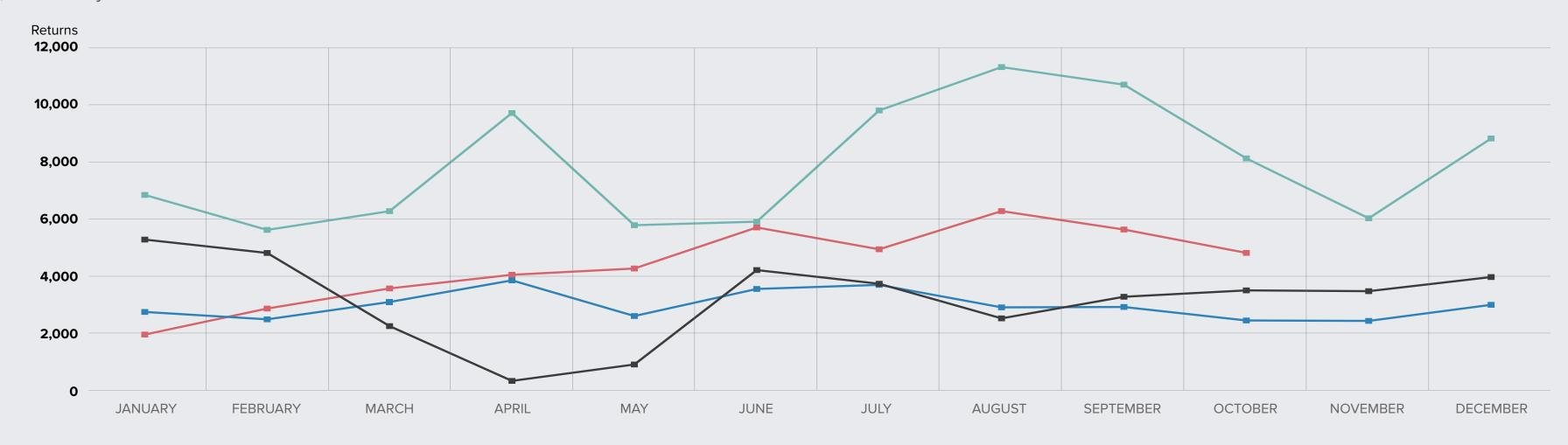
### **Return Trends**

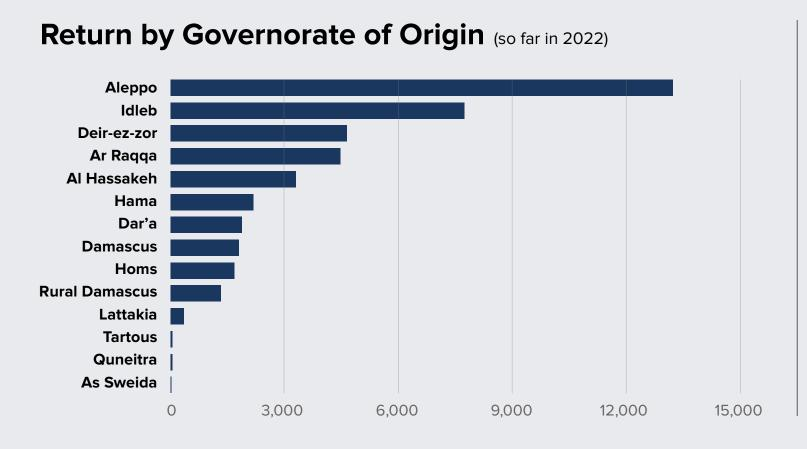
31 October 2022 / Egypt, Iraq, Jordan, Lebanon, and Türkiye

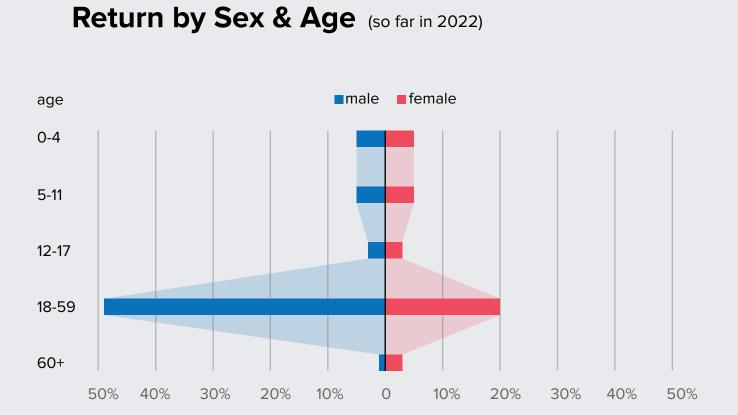
#### **Regional Return Development**

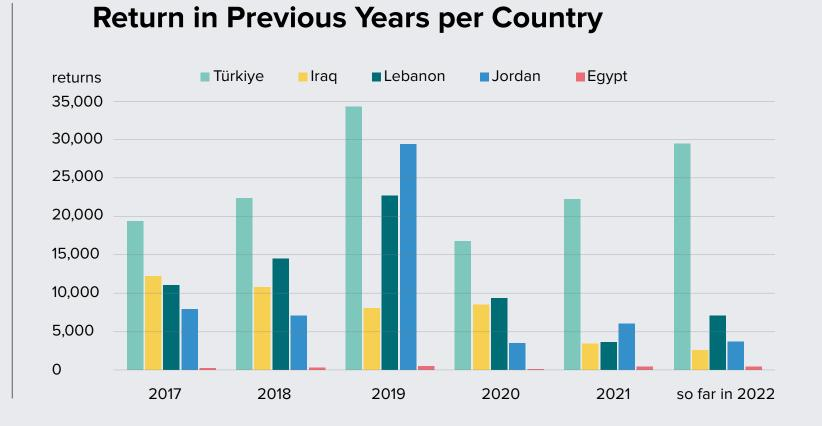
Data Source: UNHCR data portal















### Resettlement

31 October 2022 / Egypt, Iraq, Jordan, Lebanon, and Türkiye

**Egypt** 

1,505

**Resettlement Submissions** & Departures so far in 2022

**2022 Submissions and Resubmissions** 28,247

2022 Departures 18,434



#### **Resettlement in Previous Years**



