

SPAIN Weekly snapshot - Week 50 (12 - 18 Dec 2022)

The charts below are based on figures from the Ministry of Interior and UNHCR estimates. All figures are provisional and subject to change

Refugees & migrants: sea and land arrivals in week 501



Arrivals in Spain

30,561 Arrivals as of 18 Dec 2022² -26% Dif. 2021

28,702 Sea Arrivals² Dif. 2021: -29%

1,859Land Arrivals²
Dif. 2021: +57%

Arrivals Week 50¹
Dif. last week: -73%
Dif 2021: -88%

■ Western Mediterranean

15,021 Arrivals as of 18 Dec 2022²

-23% Dif. 2021

13,162 Sea ArrivalsDif. 2021: -28%

1,859Land Arrivals²
Dif. 2021: +57%

Arrivals Week 50¹
Dif. last week: -67%
Dif 2021: -78%

Northwest African maritime (Canary Islands)

15,540 Arrivals as of 18 Dec 2022²

-29% Dif. 2021

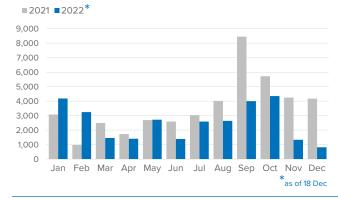
15,540 Sea Arrivals²
Dif. 2021: -29%

35Arrivals Week 50¹
Dif. last week: -81%
Dif. 2021: -94%

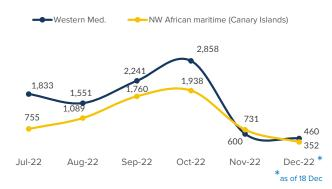
Arrivals in Spain during the last five weeks¹



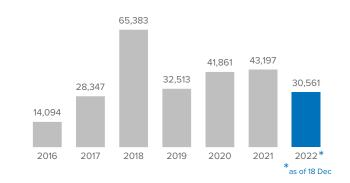
Arrivals in Spain per month²



Arrivals in Spain by route during the last six months²



Arrivals in Spain per year²



Source: <u>UNHCR Spain data portal</u> ¹Based on UNHCR estimates.

²Based on figures from the Spanish Ministry of Interior and UNHCR estimates.