

SPAIN Weekly snapshot - Week 11 (13 - 19 Mar 2023)

The charts below are based on figures from the Ministry of Interior and UNHCR estimates. All figures are provisional and subject to change

Refugees & migrants: sea and land arrivals in week 111



Arrivals in Spain

3,852 Arrivals as of 19 Mar 2023²

-54% Dif. 2022

3,724 Sea Arrivals² Dif. 2022: -51%

128 Land Arrivals² Dif. 2022: -81%

104
Arrivals Week 11¹
Dif. last week: -75%
Dif 2022: -68%

■ Western Mediterranean

1,639 Arrivals as of 19 Mar 2023² -33% Dif. 2022

1,511 Sea Arrivals²Dif. 2022: -15%

128Land Arrivals²
Dif. 2022: -81%

104 Arrivals Week 11¹ Dif. last week: +16% Dif. 2022: -56%

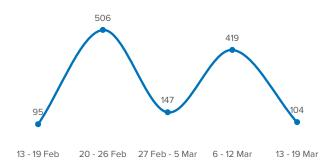
Northwest African maritime (Canary Islands)

2,213 Arrivals as of 19 Mar 2023² -62% Dif. 2022

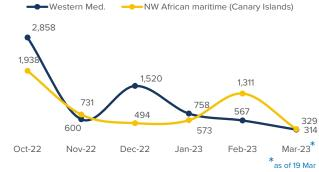
2,213 Sea Arrivals²
Dif. 2022: -62%

Arrivals Week 11¹
Dif. last week: -100%
Dif. 2022: -100%

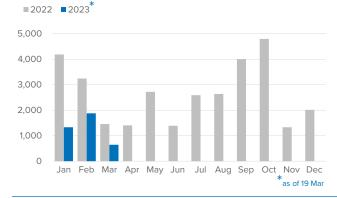
Arrivals in Spain during the last five weeks¹



Arrivals in Spain by route during the last six months²



Arrivals in Spain per month²



Arrivals in Spain per year²

