

SPAIN Weekly snapshot - Week 12 (20 - 26 Mar 2023)

The charts below are based on figures from the Ministry of Interior and UNHCR estimates. All figures are provisional and subject to change

Refugees & migrants: sea and land arrivals in week 121



Arrivals in Spain

4,153Arrivals as of 26 Mar 2023²

-52% Dif. 2022

4,023Sea Arrivals²
Dif. 2022: -48%

130 Land Arrivals² Dif. 2022: -86%

Arrivals Week 12¹
Dif. last week: +189%
Dif 2022: -8%

Western Mediterranean

1,940 Arrivals as of 26 Mar 2023² -28% Dif. 2022

1,810 Sea Arrivals²Dif. 2022: +1%

130 Land Arrivals² Dif. 2022: -86%

301 Arrivals Week 12¹ Dif. last week: +189% Dif. 2022; +28%

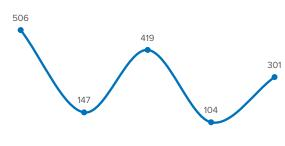
Northwest African maritime (Canary Islands)

2,213 Arrivals as of 26 Mar 2023² -63% Dif. 2022

2,213 Sea ArrivalsDif. 2022: -63%

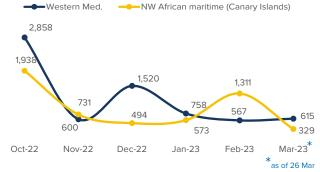
Arrivals Week 12¹
Dif. last week: -

Arrivals in Spain during the last five weeks¹

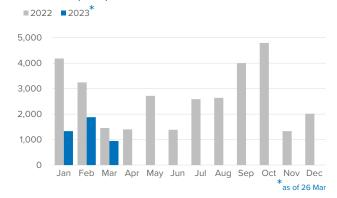


20 - 26 Feb 27 Feb - 5 Mar 6 - 12 Mar 13 - 19 Mar 20 - 26 Mar

Arrivals in Spain by route during the last six months²



Arrivals in Spain per month²



Arrivals in Spain per year²

