



Moldova

MULTI-SECTOR NEEDS ASSESSMENT (MSNA)

Key Findings presentation November 2023







01 Objectives and Methodology

Contents

02 Demographics

03 Key Sectoral findings



OBJECTIVES & METHODOLOGY

OBJECTIVES



To inform the Ukraine Situation Regional Refugee Response Plan (RRP) 2024, UNICEF and UNHCR Moldova programming along with the programmes of humanitarian and development actors active in the response in Moldova, by providing up-to-date multi-sectoral data about the needs and coping capacities of refugee households displaced from Ukraine to Moldova.

Specific Objectives

- 1. Gain understanding of the **household composition** of refugees, including key demographics.
- 2. Identify **priority needs** of refugee households.
- 3. Understand **coping capacity and vulnerability/resilience** considering the protracted displacement, including socio-economic inclusion.
- 4. Identify household profiles with the most critical needs to inform programming.

These preliminary results cover the following topics:

- 1. DEMOGRAPHICS
- 2. PROTECTION AND AAP
- 3. EDUCATION
- 4. SOCIAL ECONOMIC INCLUSION AND LIVELIHOOD
- FOOD SECURITY
- 6. HEALTH
- 7. ACCOMMODATION

OVERVIEW



Moldova



Face-to-face household(HH)-level surveys with self-reported head of HH or another adult member knowledgeable about their HH conditions. The survey included individual-level sections to collect information about each member of the household.



POPULATION OF INTEREST

Refugee households (HHs) displaced from Ukraine to Moldova following the escalation of hostilities in February 2022 (including third-country nationals), regardless of the type of accommodation in which they resided (private housing, hosted by Moldovan families or relatives, accredited or non-accredited collective centres).



DATA COLLECTION BY

REACH Initiative



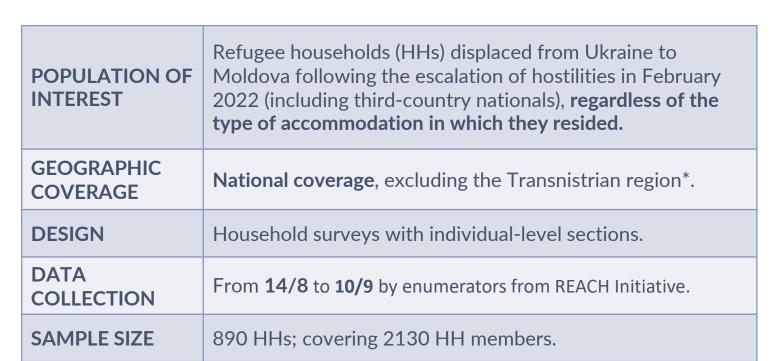
From 14/8 to 10/9



PRELIMINARY ANALYSIS BY

REACH Initiative

METHODOLOGY



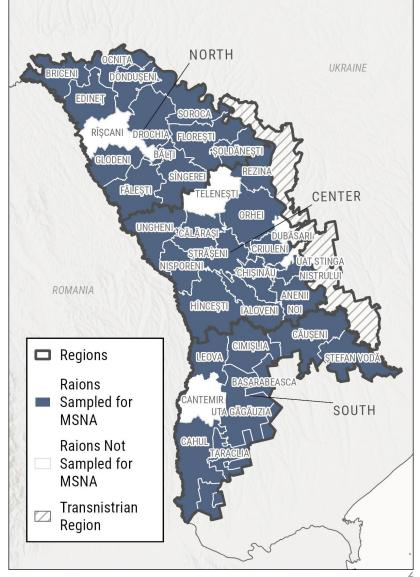
Non-probability purposive sampling approach, constructed based on cross-referenced population figures from the UNHCR Cash Programme beneficiary list, the REACH area monitoring exercise and the list of the Moldovan population published in 2019. The settlements with less than 15 refugee HHs were excluded from the sampling frame.

HH surveys were distributed based on **regional stratification**, **rural and urban quotas**, **and proportionality to the estimated distribution of the refugee population**.

Findings are weighted.



Moldova



^{*} Based on the referenced population figures, all settlements in Rîşcani, Teleneşti, and Cantemir contained less that 15 refugee HHs. Hence, data was not collected in these raions.

METHODOLOGY



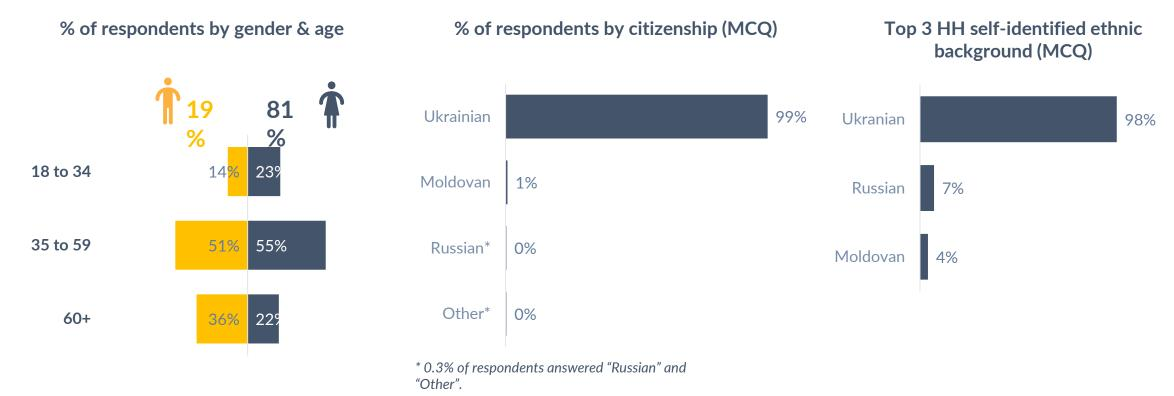
LIMITATIONS:

- Representativeness: Due to the unavailability of comprehensive refugee population figures and the adopted sampling framework, findings are not statistically representative of the refugee entire population and should be considered indicative only;
- Selection Bias: Although efforts were made to introduce a degree of randomization (interviewing every third person encountered), enumerators frequently visited places where refugees typically gather (such as aid distribution centres, schools, public parks, etc.) to identify potential respondents. Moreover, at times, they sought aid from local authorities to reach respondents. This approach could have introduced a selection bias;
- Kobo tool: Due to a Kobo tool construction error, questions pertaining to MHPSS were inadvertently omitted for
 individuals under the age of 18. In response to this issue and recognising the identified information gaps concerning
 this subject, the qualitative component of the MSNA will delve into the mental and emotional well-being of adolescent
 refugees;
- **Sensitivity:** Certain sensitive topics (income, mental health, protection, GBV, etc.) may have been underreported by the respondents;
- Respondent fatigue: As a result of the relatively long survey, some respondents hurried through the questions, potentially leading to misinterpretations of questions, inaccurate responses, or errors in data input through the Kobo tool.





RESPONDENTS



Around 81% of respondents were women, 19% were men. The largest age group is 35-59 years (54%), followed by 60+ (24%) and 18-34 (22%).

Almost all respondents have Ukrainian citizenship and self-identified as of Ukrainian background.



HOUSEHOLD PROFILES

% of HHs with at least one child (<18)

54%



% of HHs with children with two or more adults (18-59)

37%



% of HHs with children with only one adult (18-59)



% of HHs with at least one older person (60+)





Moldova

HOUSEHOLD AND POPULATION CHARACTERISTICS

Average HH size

2.36



HH with children

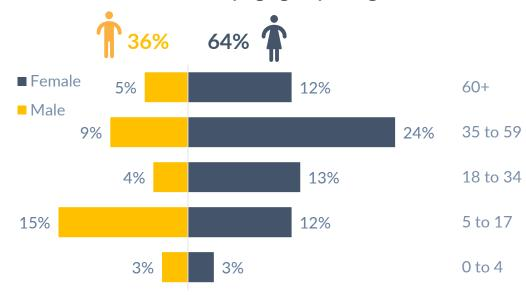
% of HHs with a chronically ill member

33%

% of HHs with a Pregnant or Breastfeeding Women

4% ₁

Household Members by age group and gender





% of children 33%



% of older refugees

17%



% of HH members (aged 5 or older) with at least one level 3 in WGSS)

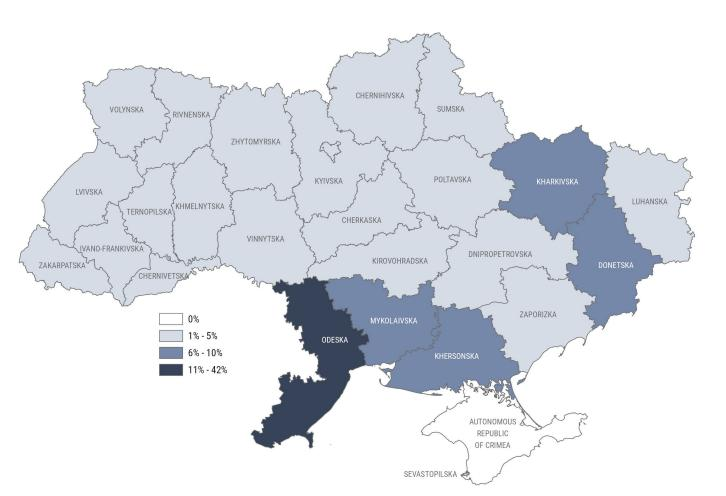
6%



Moldova

DISTRIBUTION OF UKRAINIAN REFUGEE ORIGINS BY OBLAST

% of HHs by Oblast of origin



Each shaded region represents the specific Oblast from which these households have been displaced.

The majority of the surveyed HHs originate from **Odeska Oblast (45%)**, followed by:

- Mykolaivska Oblast (9%),
- Khersonska Oblast (9%),
- Kharkivska Oblast (9%), and
- Donetska Oblast (8%).

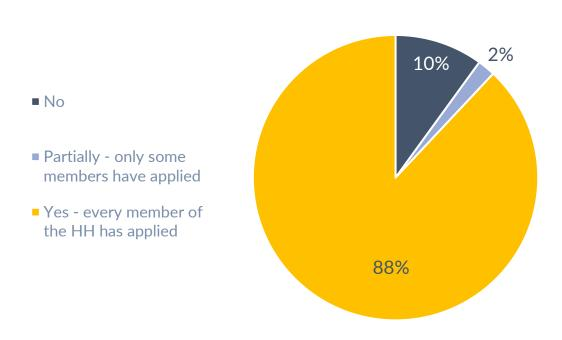


Regional Refugee Response for the Ukraine Situation

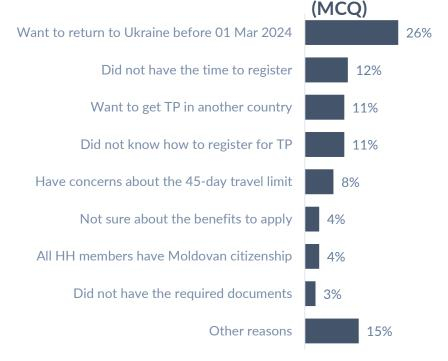
Moldova

STATUS

% of HHs with at least one member who had applied for temporary protection



% of HHs with either no member or only some members having applied for TP, by reason for not applying (n=112)

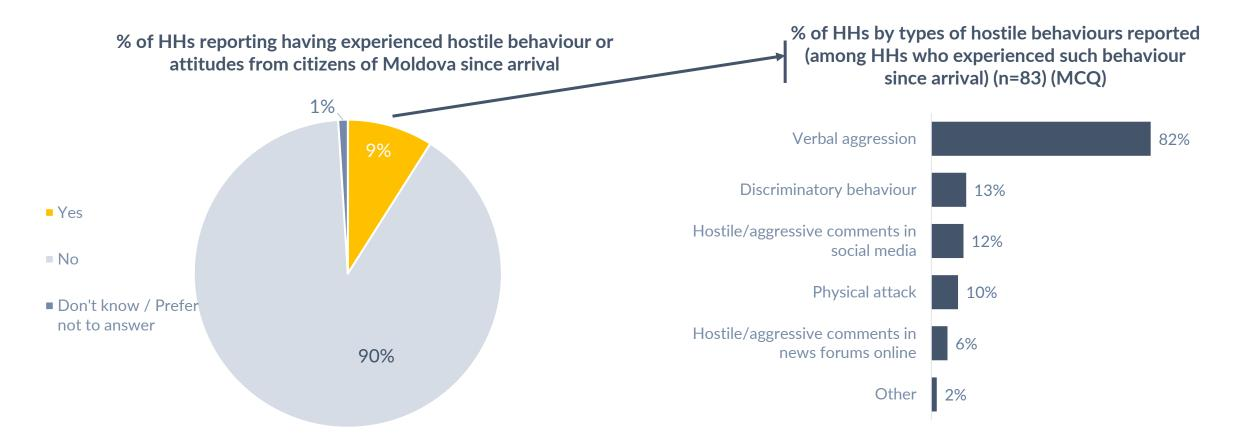


88% of HHs reported that every member has applied to TP. Of the HHs where no member or not all members had applied for TP, approximately half (51%) expressed no intention to apply.

Most HHs where at least one member had applied for TP reported that they did not encounter any difficulties during the application process (95%). However, among the remaining share of HHs (n=45), the reported challenges mainly revolved around issues with online enrollment (n=13), the lack of proof of residence in Moldova (n=13), and long queues with extended waiting times (n=10).

Regional Refugee Response for the Ukraine Situation Moldova

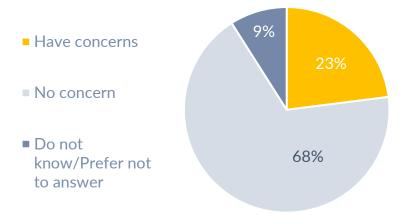
Social Cohesion



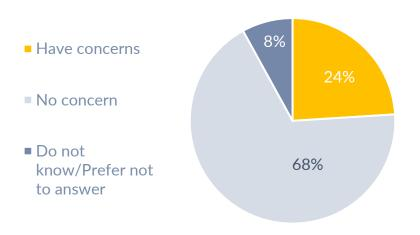
The primary assumed underlying factors for hostile behaviours (n=82) perceived by HHs who reported encountering such behaviour were related to their nationality (n=37), cultural differences (n=25), and refugee status (n=22). These incidents were also linked to competition for resources (such as housing, food, or market access), language-based discrimination, and issues related to ethnicity.

CHILD PROTECTION

of HHs with at least one boy (=331) by perception of main risks faced by boys



% of HHs with at least one girl (=278) by perception of main risks faced by girls



Regional Refugee Response for the Ukraine Situation

Moldova

Top 3 most serious risks faced by boys under the age of 18, as reported by HHs with at least one boy (n=331) *



^{*} Respondents could select up to 3 responses

Top 3 most serious risks faced by girls under the age of 18, as reported by HHs with at least one girl (n=278) *



^{*} Respondents could select up to 3 responses

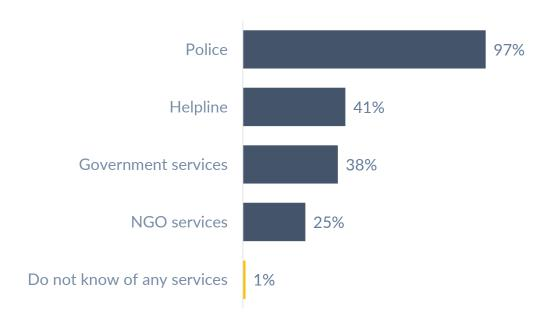
HHs with at least one boy (<18) were inquired about the protection risks boys faced in their neighbourhood. Likewise, HHs with at least one girl (<18) were asked about the risks faced by girls. Most HHs reported that there were no discernible protection concerns for boys and girls. (68% and 68%, respectively).

The 3 most commonly mentioned risks are also the same for both groups – psychological and physical violence in the community, as well as increased vulnerability to violence online.

CHILD PROTECTION



% of HHs being aware of services to report violence against



Most respondents were able to mention at least one service where they can report violence against children. 1% said that they do not know of any services. 97% mentioned the police, 41% know of a helpline, 38% reported that they know of government services, and 25% know of NGO services.

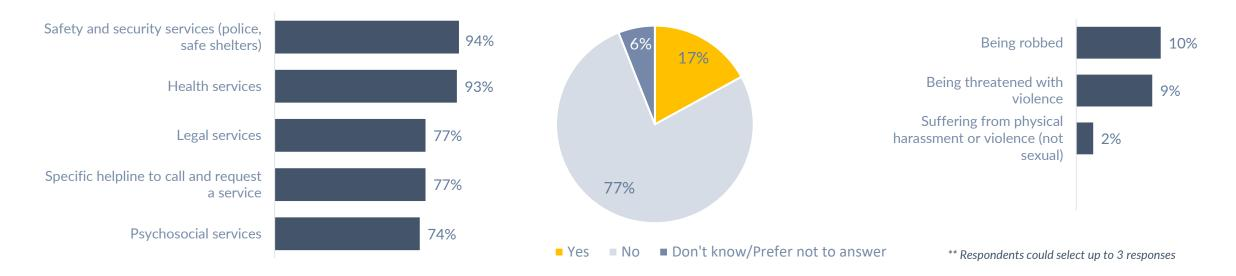




Moldova

% of respondents by type of GBV services for women available in their area that they are aware of (MCQ) % of HHs with safety and security concerns reported for women (n=824 HHs with at least one female HH member)

% of HHs by top 3 safety and security concerns for women (n=824 HHs with at least one female HH member)**



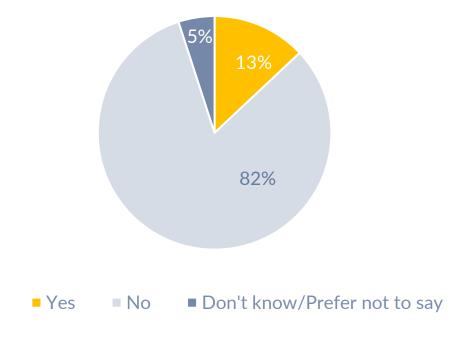
17% of HHs report concerns regarding the safety and security of women. The top three risks reported were getting robbed (10%), being threatened with violence (9%), and suffering from physical harassment or violence (not sexual) (2%).

When it comes to awareness of GBV services, respondents were most aware of **safety and security services (94%)** as well as **health services (93%)**. More than half of respondents knew of a **helpline (77%)**, how to request **legal assistance (77%)**, or of **psycho-social services (74%)**.

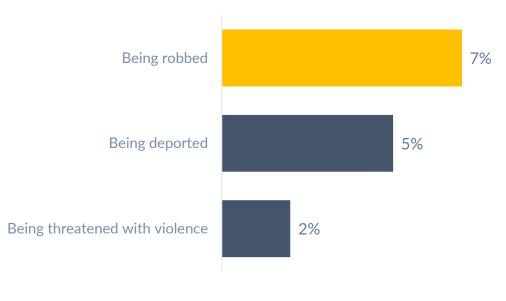


Moldova

% of HHs with safety and security concerns reported for men (n=366 HHs with at least one men)



% of HHs by top 3 safety and security concerns for men (n=366 HHs with at least one men)*



^{*} Respondents could select up to 3 responses

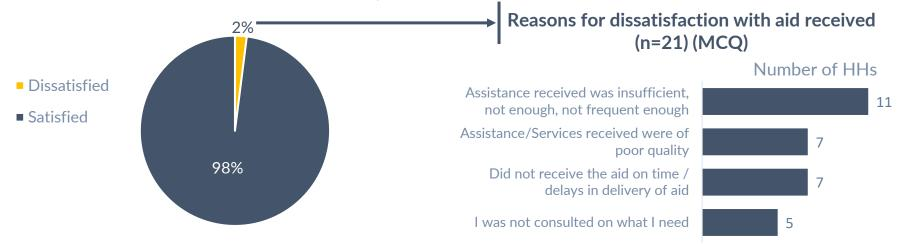
The proportion of HHs with at least one men reporting safety and security concerns for men was slightly smaller than for women (13% and 17%, respectively). The three main concerns for men were being robbed (7%), being deported (5%), being threatened with violence (2%).

AAP



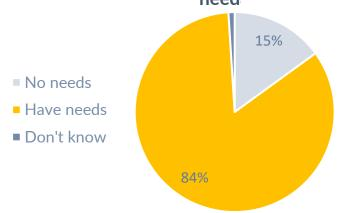
Moldova

% of HHs reporting being satisfied with the aid they received in the 3 months prior to data collection (among those HHs who received aid, n=848)

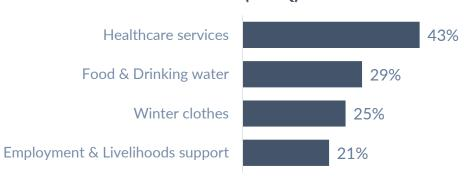


97% of HHs reported having received aid in Moldova in the 3 months prior to data collection.

% of HHs who reported at least one current priority need



Top 3 most commonly reported priority needs by % of HHs (MCQ)





Moldova

AAP





■ Dissatisfied ■ Satisfied ■ Don't know/Prefer not to answer

The large majority of HHs, 97% are satisfied with aid workers. Among those who are dissatisfied (n=24), the main reported reasons are that they were not consulted on what they need (n=11), that nothing changes when the give feedback or make complaints (n=6), and that aid workers behave disrespectfully toward members of their community (n=5).

The majority of HHs (68%) expressed a willingness to report inappropriate behaviour by an aid worker if they experienced or witnessed such actions. Among the 17% of HHs indicating their reluctance to report inappropriate behaviour by an aid worker (n=161), slightly less than half (44%) did not know the reason or preferred not to disclose it. For the remaining respondents, the primary reason was a lack of trust that reporting would make a difference (21%).



EDUCATION

EDUCATION

REPORTED ATTENDANCE / ENROLLMENT

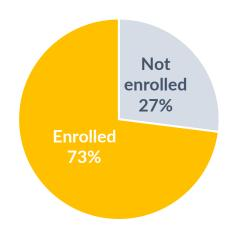
Regional Refugee Response for the Ukraine Situation

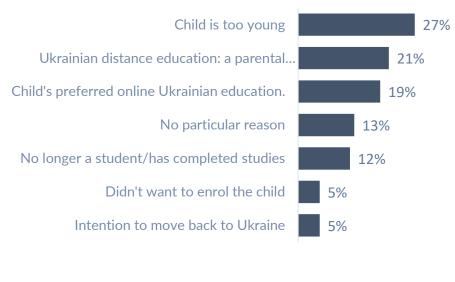
Moldova

% of HH members (3-24 y.o.) enrolled in either Moldovan or Ukrainian curriculums during school year 2022/2023 (n=794)

% of school-aged HH members (3-24 y.o.)* by reasons for not being enrolled in school in Moldova in school year 2022/2023 (n=233)**

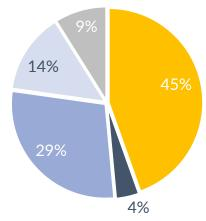








^{**} Respondents could select up to 5 responses



- Yes, will be enrolled in school in Moldova
- Yes will be enrolled in both Moldovan and Ukrainian curriculum
- No will be enrolled in school in Ukraine (or in Ukrainian distance learning)
- No will not be enrolled in any school
- Don't know/Prefer not to answer

During the school year 2022/2023, the majority of school-aged HH members who were reportedly enrolled in formal education were engaged in Ukraine distance learning (54%), while 45% were enrolled in schools in Moldova. Among those enrolled in Moldovan schools, the largest groups were in pre-school (2-6 years old), gymnasium (5-9 years old), or primary grades (1-4).

^{*} among those not having completed their studies, n=769

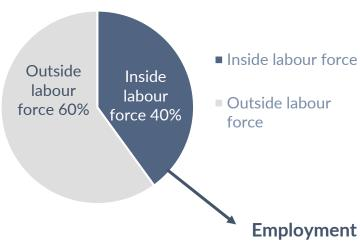


Socio-Economic Inclusion and Livelihoods

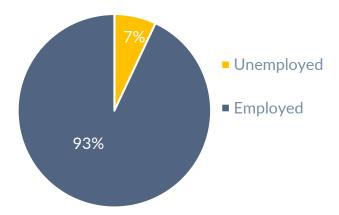
SOCIO-ECONOMIC INCLUSION AND LIVELIHOODS

LIVELIHOODS AND INCLUSION

Labour Force Participation (out of working age population 16 to 64)



Employment status of those inside the labour force (16 to 64 y.o.)





Moldova

The definitions below are based on the core ILO Labor Force Survey (LFS) questions.

Employment: Employment includes individuals of working age who have engaged in income-generating activities in the past week. This encompasses formal employment, self-employment, agricultural/fishing work, diverse income generation, temporary absence from paid roles, and unpaid contributions to family businesses.

Unemployment: # of working-age who were not employed during the past week (as per the definition above), who looked for a paid job or tried to start a business in the past 4 weeks, and who are available to start working within the next 2 weeks if ever a job or business opportunity becomes available.

Outside labour force: # working-age individuals (who were not employed during the past week, and who either cannot start working within the next 2 weeks if a job or business opportunity becomes available or did not look for a paid job or did not try to start a business in the past 4 weeks.

Inside labour force: Employed and Unemployed

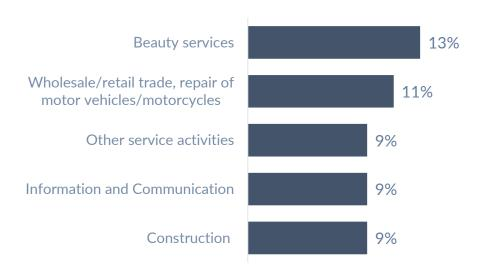
SOCIO-ECONOMIC INCLUSION AND LIVELIHOODS



Moldova

LIVELIHOODS AND INCLUSION

Top of most reported employment sectors of (self-) employed HH members (>15 y.o.) (n=458)



% of HH members (>17 & <65 y.o.) by main difficulty finding work in Moldova (n=1157) (MCQ)



The most commonly reported activities of unemployed HH members at the time of data collection (>15 y.o., n=994) were **engaging** in HH or family responsibilities, including taking care of children and older persons (50%), being retired or a pensioner (29%), or studying (11%).

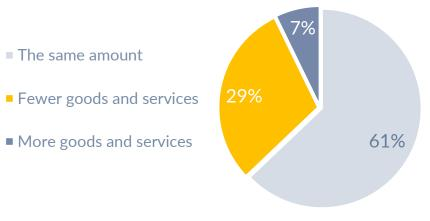
SOCIO-ECONOMIC INCLUSION AND LIVELIHOODS

LIVELIHOODS AND INCLUSION

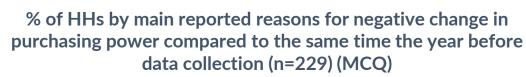
Regional Refugee Response for the Ukraine Situation

Moldova

% of HHs reporting a change in purchasing power compared to the same time the year before*



 * among HHs with at least one head of household having stayed in Moldova for more than 6 months before data collection, n=805





% of HHs having an account at a bank/financial institution in Moldova

% of HHs having any household productive assets in Moldova

% of HHs covered by social protection floors/systems in Moldova

% of HHs covered by social protection floors/systems from Ukrainian government

55%

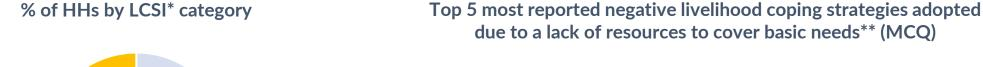
100%

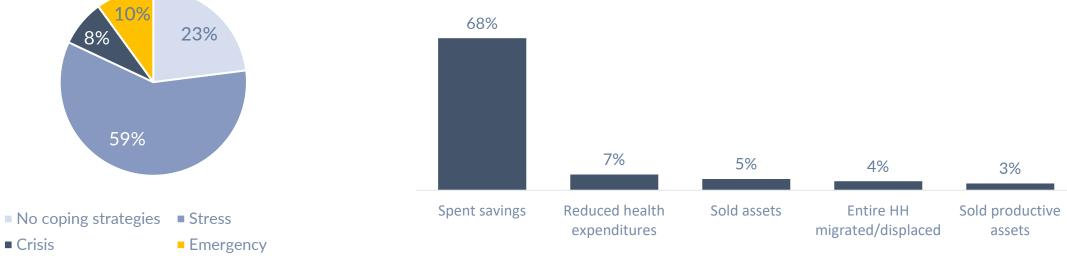
57%

25%

SOCIO-ECONOMIC INCLUSION AND LIVELIHOODS LIVELIHOOD COPING STRATEGIES







^{*} Some results do not add up to 100% due to rounding issues

More than **two-thirds of HHs (77%)** employed some level of negative coping strategies (stress or more severe). The most used coping strategies by households in the 30 days prior to data collection was spending savings (68%).

^{**} The question on the reduction of essential education expenditures was asked only to HHs with at least one child (6-17 y.o.) (n=413)

^{*}Livelihood coping strategy index (LCSI): is measured to understand longer-term HH coping capacities. It is used to classify HHs into four groups: HHs using emergency, crisis, stress, or no adopted strategies to cope with livelihood gaps in the 30 days prior to data collection. The use of emergency, crisis, or stress-level LCS typically reduces HHs' overall resilience and assets, in turn increasing the likelihood of unmet basic needs

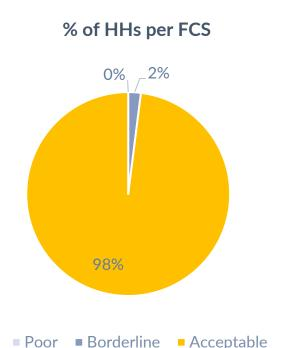


FOOD SECURITY

FOOD SECURITY



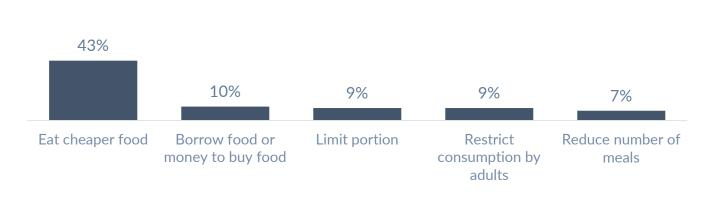
FOOD CONSUMPTION AND COPING STRATEGIES



Food Consumption Score (FCS): used to measure

dietary diversity, food frequency, and the relative nutritional importance of food groups based on a seven-day recall period of food consumed at HH level. Reduced Coping Strategy Index (rCSI): used to measure the behaviour of HHs over a seven-day recall period when they did not have enough food or money to purchase food.

% of HHs by use of consumption-based coping strategies in the 7 days prior to data collection* (rCSI)



^{*} HH who used the strategy for at least one day, to cope with a lack of food or money to buy it

Overall, the **FCS results do not point to notable food security concerns** among HHs across all regions and urban/rural areas.

The national rCSI average was found to be **2.96**, with the highest values observed in rural areas **(4.91)** and in the North **(3.66)**. **49% of HHs didn't use any strategies in the 7 days prior to data collection**.



HEALTH

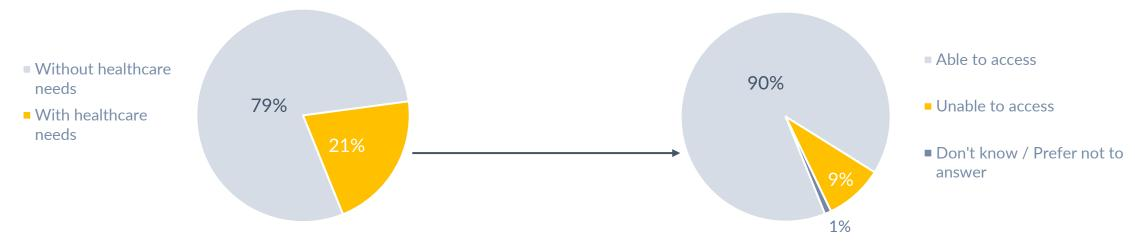
HEALTH

ACCESS



% of HH members who had a health problem and needed to access healthcare in the 30 days prior to data collection (n=2130)

% of HH members having been able to access the needed healthcare (among those who needed it, n= 433)



% of chronically ill HH members

17%

Among the small share of HH members that had not been able to access the needed healthcare services (n=38), the main reasons were surrounding:

- · Lack of knowledge and information of how to access health services,
- Unavailability of specific medication, treatment or service needed,
- Unaffordability of hospital fees, and no functional health facilities nearby or no means of transport to get there.

HEALTH

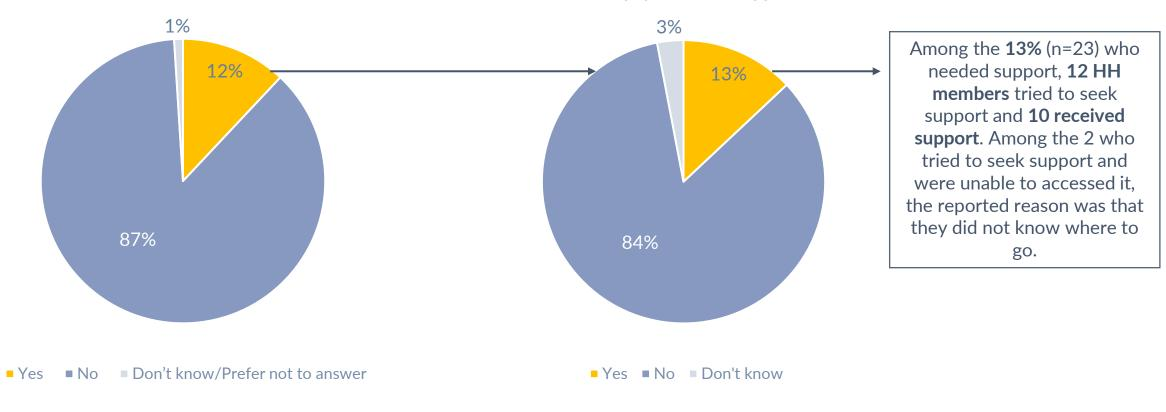
Regional Refugee Response for the Ukraine Situation

Moldova

MHPSS

% of HH members (>=18y.o.) reportedly experiencing mental health or psychosocial issues* (n=1404)

% of HH members (>=18y.o.) who reportedly needed mental health or psychosocial support** (n=175)



^{*} Feeling so upset, anxious, worried, agitated, angry, or depressed that it affects the person's daily functioning.

^{**} Among those experiencing mental health or psychosocial problems, n=175



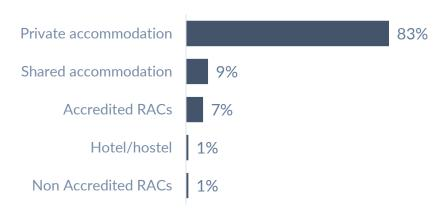
ACCOMMODATION

SHELTER / ACCOMMODATION SECURITY OF TENURE, LIVING CONDITIONS



Moldova

% of HHs by type of accommodation

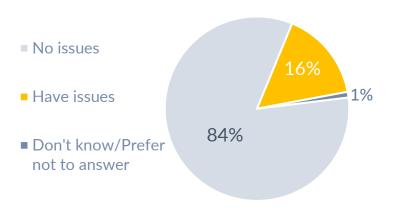


^{**} Results do not add up to 100% due to rounding issues


% of HH under pressure to leave their accommodation:

0,3%









Regarding the living conditions of HHs, the most common arrangement was private accommodation (83%), followed by 9% shared accommodation, 7% accredited RACs, 1% live in a Hotel/hostel 1% live in a non-accredited RACs.

Only **0.3%** of HHs reported facing **pressure to leave** their accommodation.

16% of HHs reported issues with their current living conditions at the time of data collection. The most commonly reported problems were insufficient sleeping materials, lack of separate showers or toilets, lack of sufficient hot water, and Insufficient privacy.



For inquiries



Emilie Fournier, emilie.fournier@impact-initiatives.org

Ross McDonald, ross.mcdonald@impact-initiatives.org





