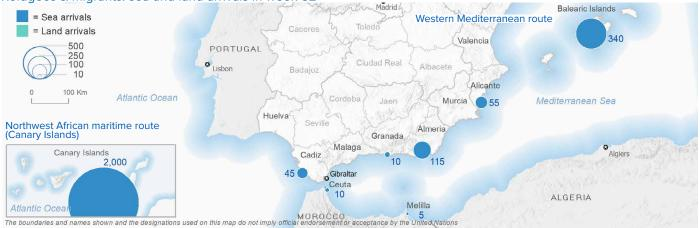


SPAIN Weekly snapshot - Week 52 (25 - 31 Dec 2023)

The charts below are based on figures from the Ministry of Interior and UNHCR estimates. All figures are provisional and subject to change

Refugees & migrants: sea and land arrivals in week 521



Arrivals in Spain

57,538Arrivals as of 31 Dec 2023²

+81% Dif. 2022

57,071Sea Arrivals²
Dif. 2022: +91%

467Land Arrivals²
Dif. 2022: -75%

2,584 Arrivals Week 52Dif. last week: +138%
Dif. 2022: +468%

■ Western Mediterranean

17,208Arrivals as of 31 Dec 2023²

Dif. 2022

16,741 Sea Arrivals²
Dif. 2022: +18%

467
Land Arrivals²
Dif. 2022: -75%

Arrivals Week 52¹
Dif. last week: +142%
Dif. 2022: +70%

Northwest African maritime (Canary Islands)

40,330 Arrivals as of 31 Dec 2023²

+157% Dif. 2022

40,330Sea Arrivals²
Dif. 2022: +157%

2,001
Arrivals Week 52¹
Dif. last week: +137%

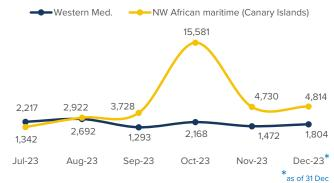
Dif 2022: +1.694%

Arrivals in Spain during the last five weeks¹

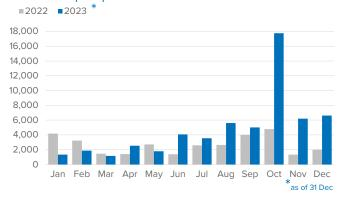


27 Nov - 3 Dec 4 - 10 Dec 11 - 17 Dec 18 - 24 Dec 25 - 31 Dec

Arrivals in Spain by route during the last six months²



Arrivals in Spain per month²



Arrivals in Spain per year²

