

This infographics provides a weekly update on UNHCR-assisted Afghan nationals returning from Pakistan. It details both voluntary repatriation as well as forced returns. It categorizes the total numbers of returns by age, gender and documentation type, offering a clear demographic snapshot. Additionally, the infographic traces the flow of returnees from January to present, highlighting trends and changes over time. This visual representation serves as a vital tool for understanding the dynamics of Afghan nationals return, aiding stakeholders in making informed decisions and assessments regarding their integration and support.


## Key Figures for the Week of 21-27 July 2024

- 1,183 UNHCR-assisted returns from Pakistan
  714 Total VolRep returns (VRF)
  - 469 Total Other returns (Non-VRF)
  - **169** Daily average (VRF+ non-VRF) returns

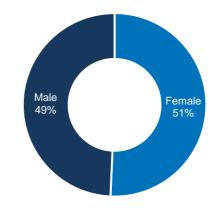
- Age and Gender Analysis of returnees
- **51%** of returnees are female
- **35%** of returnee households are female-headed
- 54% of returnees are below 18

# **Demographic Breakdown**

#### Returnees by documentation type



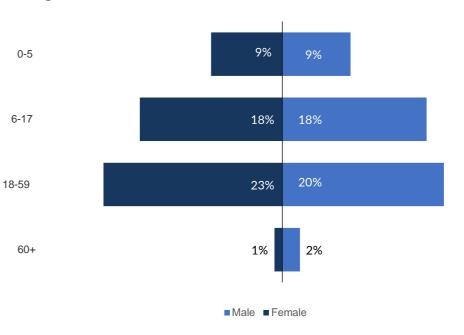
#### Gender breakdown of returnees



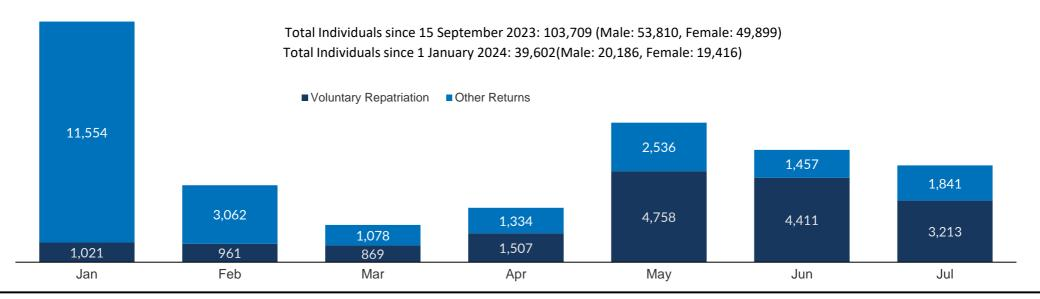
#### Gender breakdown of returnees by return category

Return category	Male	Female	Total
VRF	360	354	714
POR cardholders (inc. family members with or without other documents)	151	158	309
Slip holders	49	61	110
Undocumented member of VRF family	23	27	50
Asylum seeker certificate holder	-	-	0
Protection referral	-	-	0
Grand Total	583	600	1,183

### Age and Gender breakdown of returnees



Year-to-date Return Trends



For further information please visit the UNHCR Afghanistan Operational Data Portal or please contact AFGKAIMU@unhcr.org.