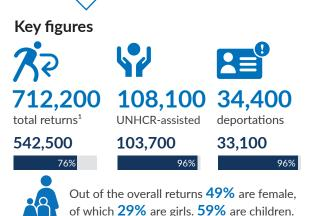


as of 1 September 2024



Blue figures above correspond to the period of 15 September 2023 to 1 September 2024, while the **navy figures** refer only to those who arrived from 1 November 2023 to 1 September 2024.

Context

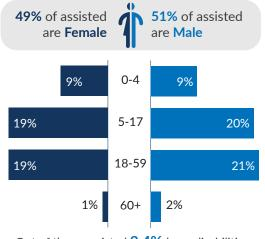
On 3 October, Pakistan's national Apex Committee endorsed a plan to repatriate over a million foreigners without valid documents, largely Afghans, requiring them to leave the country by 1 November.

Since 15 September, over 712,000 Afghans have returned to Afghanistan. In 2024, return figures reached its peak in May and June with some 38,000 returns each month. Returns have decreased since then with some 28,000 in August.

Arrests and detention in Pakistan have followed the same pattern and has been decreasing since June, so far in August over 500 were arrested or detained.

In 2024, over 5,100 individuals have been deported. The month with the highest deportations in 2024 was May (1,300), in August some 550 have been deported so far. UNHCR has assisted some 108,100 returnees so far.

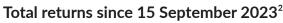
Returns assisted by UNHCR Afghanistan by Demographic profile

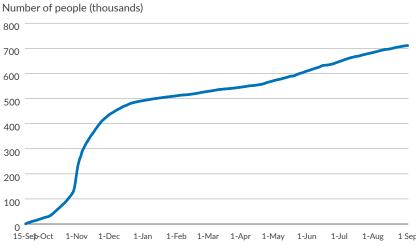


Out of those assisted **2.4%** have disabilities

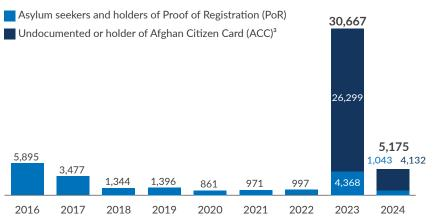
Gender breakdown of head of households

29% are Female 71% are Male

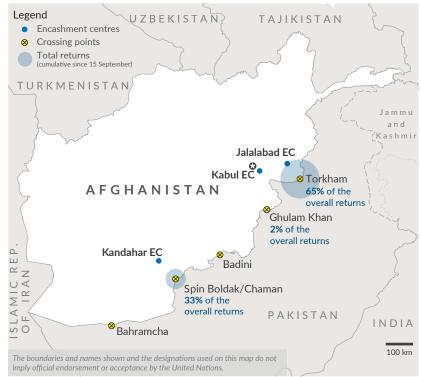




Arrests and detentions (from 2016 up to 24 August 2024)



Situation map



¹ An umbrella term that includes all returns including deportations, assisted Voluntary Repatriation (VolRep) and other returns of Afghans of all statuses such as PoR cardholders, ACC holders, and the undocumented. ² Return figures from 25 August 2024 onwards may fluctuate till validation process is concluded. ³ Prior to 2023, there was no data collected on the arrest and detention of ACC holders or undocumented Afghan nationals. **Sources:** UNHCR, IOM

UNHCR | rbapdima@unhcr.org

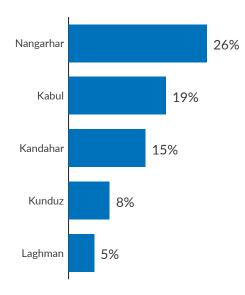


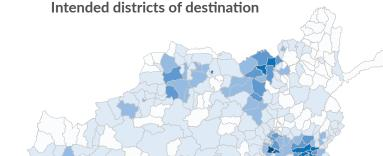
Returns assisted by UNHCR Afghanistan

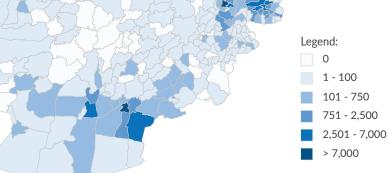
In Afghanistan, UNHCR continued to biometrically process and provide cash assistance to PoR card holders and their nuclear family members, UNHCR slip holders, asylum seeker certificate holders and other Protection referrals. Since 15 September 2023, some 108,100 individuals returning from Pakistan have been provided with cash assistance in Kabul, Kandahar and Jalalabad encashment centres, including over 68,100 PoR cardholders. Out of the assisted, some 2.4% are individuals with disabilities and over 3,000 PoR card holders, UNHCR slip holders and Asylum certificate holders were deported.

At least one in four households assisted are headed by women. 33% of them intend to return to five provincial capitals (Kabul, Jalalabad, Kandahar, Lashkargah and Mazar-e-Sharif).

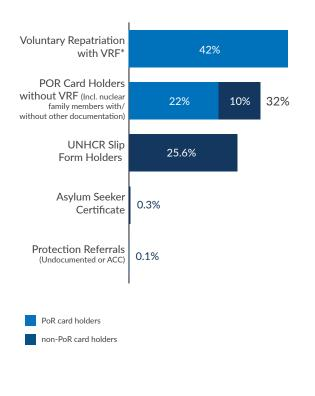
Top 5 provinces of intended destination



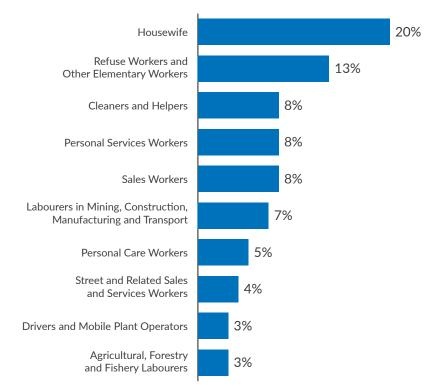




Documentation status



Top 10 occupation of the head of households



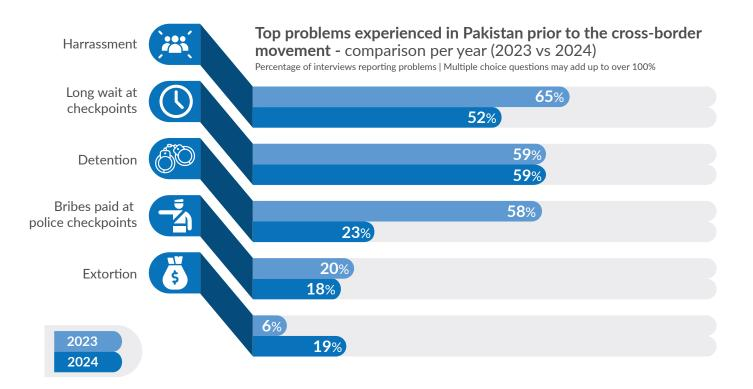
* Voluntary Repatriation Form.



Border Protection Monitoring

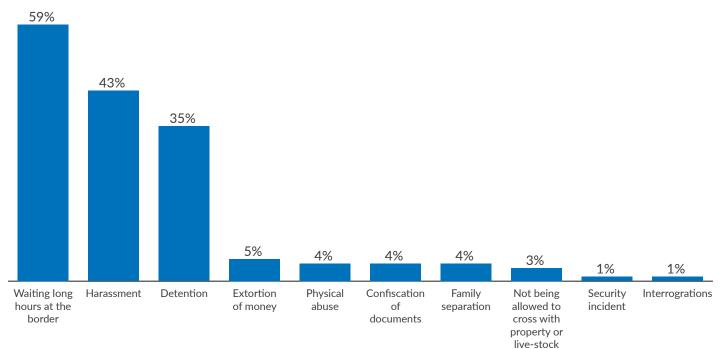
UNHCR and its partner Wadan in Afghanistan have scaled up protection activities at the border. Daily presence consists of Border Protection monitoring through interviews with returnees including deportees in order to identify protection concerns and risks, as well as their intended areas of return in Afghanistan. Five help desks have been set up to boost protection screening interviews, identification and referral of individuals to be assisted by UNHCR.

Since 12 November, the most reported problems experienced prior to the cross-border movement have consistently been harassment, waiting long hours at checkpoints and detention.



Problems experienced at the Pakistan border point

Percentage of interviews reporting problems | Multiple choice questions may add up to over 100%





Housing/Accomodation

Financial support

Core Relief items

Access to connectivity

psychosocial support

Mental health and

Sanitation

No need

Education

Health

Water

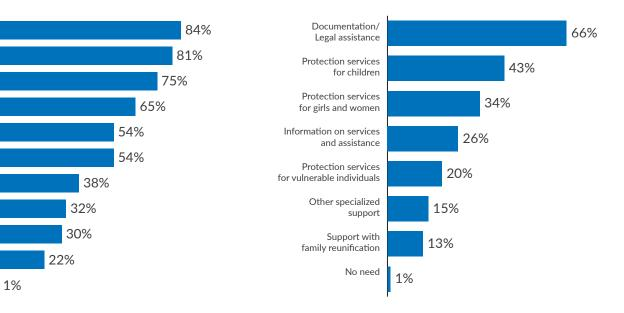
Food

Needs upon arrival in final destination

Percentage of interviews | Multiple choice questions may add up to over 100%

Protection services required in final destination

Percentage of interviews | Multiple choice questions may add up to over 100%



Protection Analysis - using natural language processing

In addition to the border monitoring interviews, returnees who are enrolled and provided with cash assistance are asked to elaborate on topics that they would like to highlight to UNHCR. The descriptive experiences and perceptions shared were analysed with Artificial Intelligence using natural language processing for semantic similarities and patterns.

The analysis done with a word count of over 38,800, found 12 detailed clusters shown below. These 12 clusters can be broadly categorized into experiences leaving Pakistan, specific vulnerabilities in the household and requests for support to meet needs in Afghanistan. Amongst the 12 clusters, shelter and food needs, political protection risk, being arrested and requests for financial assistance were the top four most highlighted.

The top highlighted clusters vary with documentation status. For UNHCR Slip holders specifically, paying bribes was the most highlighted cluster followed by shelter and food needs and experiences of being arrested. For those without documentation, in need of support other than Protection services was the most frequently mentioned followed by bribes and female heads of households at risk. The protection risks faced by single women was also the most frequently mentioned by women heads of household regardless of documentation type.

Experience leaving Pakistan Household vulnerabilities Support needs			
Shelter and food needs 21%	Arrested 15%	Financia 15%	al assistance request
Political protection risk 18%	In need of service other than protection 12%	Bribes paid 6% Support for livelihoods 3%	Harassed/ threatened by authorities 5% Minor or older person at risk 3%

UNHCR | rbapdima@unhcr.org

Published 4 September 2024 | Page 4