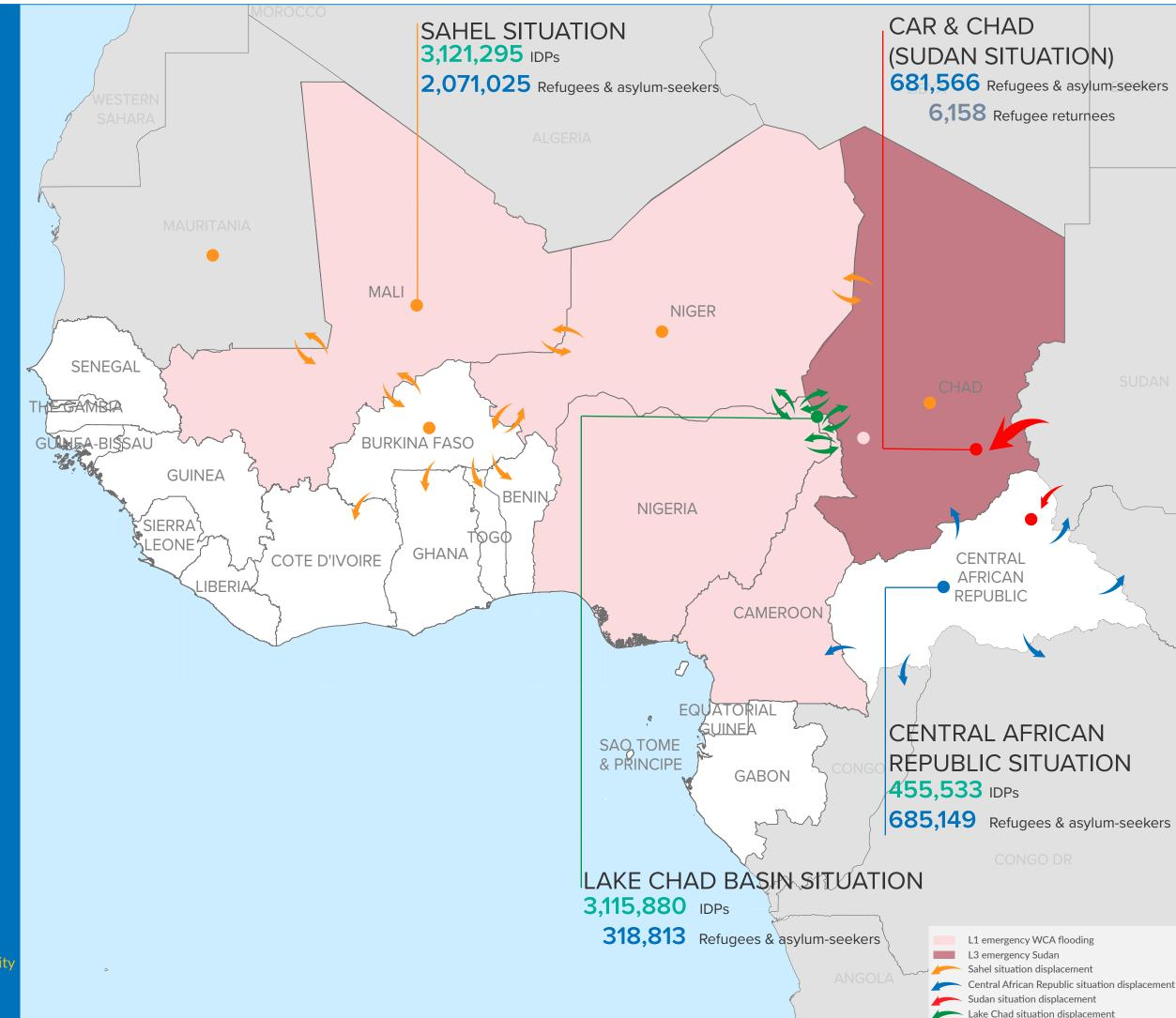


Returned internally displaced persons



2018 2019 2020 2021 2022 2023 2024

3M -

REGIONAL BUREAU FOR WEST AND CENTRAL AFRICA **OVERVIEW - FORCIBLY DISPLACED AND STATELESS PERSONS**

SEPTEMBER 2024

13.8 MILLION **FORCIBLY DISPLACED &** STATELESS PERSONS

UNHCR protects and assists forcibly displaced and stateless persons across the West and Central African region, including refugees, asylum seekers, internally displaced persons (IDPs), refugee and IDP returnees, stateless and of undetermined nationality persons. Protection and assistance are extended to additional groups, based on humanitarian and other special grounds.

REFUGEES & ASYLUM-SEEKERS

REFUGEES RETURNEES in 2024

2 MILLION INTERNALLY DISPLACED PERSONS

RETURNED INTERNALLY DISPLACED COTE D'IVOIRE 63,141

MILLION STATELESS & OF UNDETERMINED NATIONALITY

OTHERS OF CONCERN

The current number of 2.6 million refugees and asylum seekers represents a significant increase of 18% increase from the number reported at the same period in 2023, mainly as a result of the ongoing crisis in Sudan and the deteriorating security situation in the Sahel, which has led thousands of persons to leave their country in search for safety and protection.

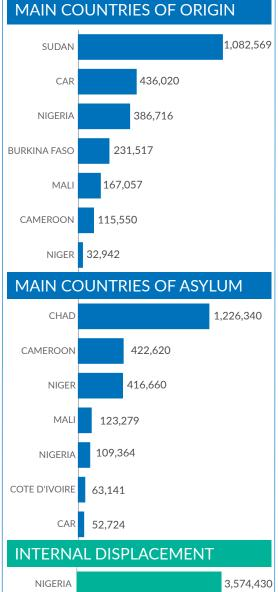
The decrease in Cameroon is due to the ongoing deactivation of those absent from verification.

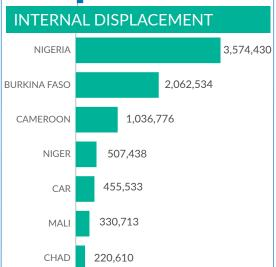
The largest hosting refugee country in the region is Chad with 48% of the total population, followed by Cameroon with 17%. Sudan, the Central African Republic (CAR), and Nigeria are the main countries of origin, together accounting for 74% of the region's refugee population.

The estimated population is 150,277 refugees and asylum-seekers (35% are asylum-seekers) in the region.

Internally displaced persons represent the vast majority of the forcibly displaced population in the West and Central Africa region. Nigeria, Burkina Faso and Cameroon respectively host 44%, 25% and 13% of the total IDP population.

West Africa hosts over 931,073 persons who are stateless or of undetermined nationality, reported mainly in Côte d'Ivoire and Cabo Verde. Millions of people are reported to be at risk of statelessness across the region.







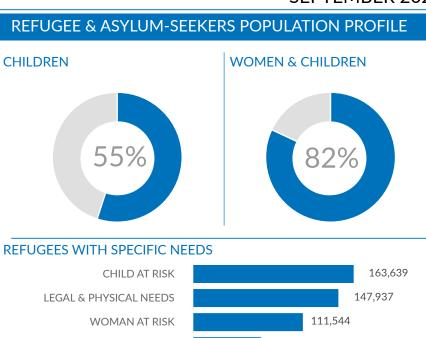
+ 87,703 From April 2024 to September 2024

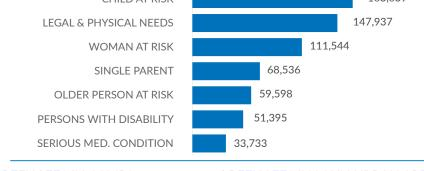
13,747,304 13,753,387 13,715,480 13.665.684 13.667.107 13,717,372

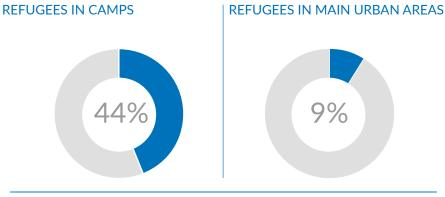
MAY JUN JUL AUG SEP 2024 2024 2024 2024 2024 2024

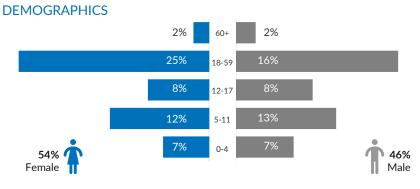
FORCIBLY DISPLACED AND STATELESS PERSONS BY COUNTRY NIGER 1.3M 971K) CHAD (1.8M) 3.7M The boundaries and names shown, and the designations used on this map

59 2,007 69 14,153 67 8,257 03 9,137 59 60,782 78 77 16 447 90 5,053	15,228	2,062,534 1,036,776 455,533 220,610	658,544 147,219**	930,958	307,875*** 94 9	2,103,400 2,118,798 118 670,704 1,754,825 994,193 264
67 8,257 03 9,137 59 60,782 78 77 16 447 90 5,050	15,228	455,533			307,875*** 94	118 670,704 1,754,825 994,193
67 8,257 03 9,137 59 60,782 78 77 16 447 90 5,053	15,228		147,219**		94	670,704 1,754,825 994,193
03 9,137 59 60,782 78 77 16 447 90 5,053			147,219**	930,958	94	1,754,825 994,193
59 60,782 78 77 16 447 90 5,053		220,610		930,958	94	994,193
78 77 16 44 90 5,053				930,958		
16 447 90 5,053	,				9	264
90 5,053						
	3					4,363
						12,143
87 57	,					2,244
32 37	,					69
4	-					5
69 675	i					1,844
92 287	2,068	330,713	848,866			1,304,926
80 49,980)	507,438			46,555	970,653
72 31,492	33,625	3,574,430				3,717,419
2	2					2
52 1,126	•					12,978
					210	210
95 1,647	,	9,680				58,322
45 184 190	50,925	8,206,499	1,654,629	931,073	355,597	13,753,387
	49,980 31,492 252 1,126 1,647	49,980 31,492 33,625 2 352 1,126 1,647	.80 49,980 507,438 .672 31,492 33,625 3,574,430 .52 1,126 .95 1,647 9,680 .65 186,199 50,925 8,206,499	180 49,980 507,438 172 31,492 33,625 3,574,430 152 1,126 195 1,647 9,680 165 186,199 50,925 8,206,499 1,654,629	180 49,980 507,438 172 31,492 33,625 3,574,430 2 152 1,126 195 1,647 9,680	180 49,980 507,438 46,555 172 31,492 33,625 3,574,430 152 1,126 195 1,647 9,680 165 186,199 50,925 8,206,499 1,654,629 931,073 355,597









MAJOR AREAS OF DISPLACEMENT

CAR SITUATION



685,149 55,533 **DISPLACED PERSONS**

The figures reported reflect the number of refugees from the Central African Republic in neighbouring countries (Cameroon, Chad, Congo, the Democratic Republic of Congo, Sudan, and South Sudan) and of the IDPs within the Central African Republic.

CAR & CHAD (SUDAN SITUATION)



681,566 ,158 REFUGEE RETURNEES

The figures reported reflect the number of Sudanese refugees and asylum-seekers that arrived in the CAR and in Chad since the beginning of the current crisis in Sudan, in April 2023.

LAKE CHAD BASIN



318,813 115,880 **DISPLACED PERSONS**

The figures reported reflect the total number of IDPs and refugees in the Lake Chad Basin area, across Cameroon, Chad, Niger and Nigeria.

SAHEL SITUATION



The figures reported reflect the number of IDPs in Burkina Faso, Chad, Mali and Niger, as well as refugees dispersed throughout the Sahel region. They also include the number of refugees from the Central Sahel (Burkina Faso, Mali and Niger) and in the neighbouring coastal countries of Benin, Côte d'Ivoire, Ghana and Togo

^{*} The number of refugees returnees is cumulative from January 2024 to current month

^{**} The number of returned IDP from CAR is cumulative from January 2024 to current month

^{***} The number of Others of concern in CHAD is the returned from abroad (Niger, CAR and Sudan), at risk of statelessness