

## SPAIN Weekly snapshot - Week 4 (20 - 26 Jan 2025)

The charts below are based on figures from the Ministry of Interior and UNHCR estimates. All figures are provisional and subject to change

Refugees & migrants: sea and land arrivals in week 41



### **Arrivals in Spain**

**5,256**Arrivals as of 26 Jan 2025<sup>2</sup>

-23% Dif. 2024

**5,243 Sea Arrivals**<sup>2</sup>
Dif. 2024: -23%

Land Arrivals<sup>2</sup> Dif. 2024: -54%

**1,516 Arrivals Week 4**Dif. last week: +299%
Dif. 2024: -18%

### **■ Western Mediterranean**

**652**Arrivals as of 26 Jan 2025<sup>2</sup>

-12% Dif. 2024

**639 Sea Arrivals**<sup>2</sup>
Dif. 2024: -11%

13 Land Arrivals<sup>2</sup> Dif. 2024: -54%

Arrivals Week 4<sup>1</sup>
Dif. last week: +118%
Dif. 2024: +58%

## Northwest African maritime (Canary Islands)

**4,604**Arrivals as of 26 Jan 2025<sup>2</sup>

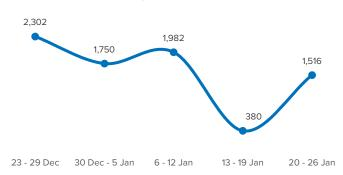
-24% Dif. 2024

**4,604**Sea Arrivals<sup>2</sup>
Dif. 2024: -24%

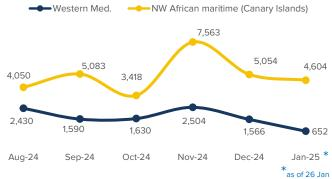
1,200 Arrivals Week 4<sup>1</sup> Dif. last week: +411%

Dif. 2024: -27%

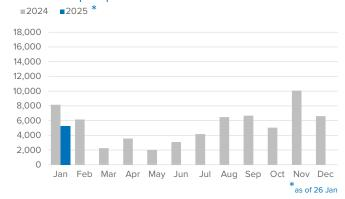
#### Arrivals in Spain during the last five weeks<sup>1</sup>



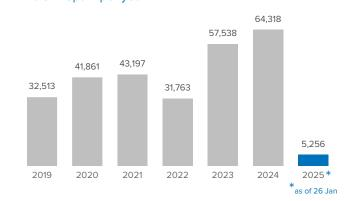
# Arrivals in Spain by route during the last six months<sup>2</sup>



#### Arrivals in Spain per month<sup>2</sup>



## Arrivals in Spain per year<sup>2</sup>



#### UNHCR / 29 Jan 2025