

as of 31 January 2025

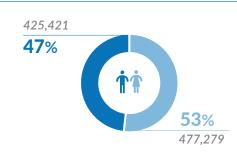


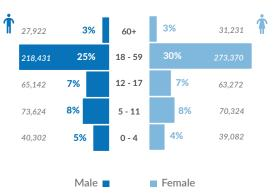






## Age & gender of registered population





#### Mediterranean Sea JORDAN Giza 1,227 LIBYA 393 Beni Su 139 SAUDI Minya ARABIA 1,014 613 15 770 Qena Red Sea 231 1,257 Kafr El-Shikh Damietta 10,640 963 0 4.712 83,981 Gharbia Sharkia 1,868 1,706 27,236 Country Office 12,233 Field Office 0 6,498 Kalyobia 1,273 UNHCR Presence 0 27,710 Capital Governorate Border **SUDAN** International Boundaries 3.802 Registered Population

### Persons with specific needs\*



Individuals who may face particular vulnerabilities and barriers to access services and protection, due to factors such as age, disability, health conditions, or other vulnerabilities For more information please click on the link here

## Population by nationality



630,958 Sudanese



144,557 Syrians

127,185 Other Nationalities

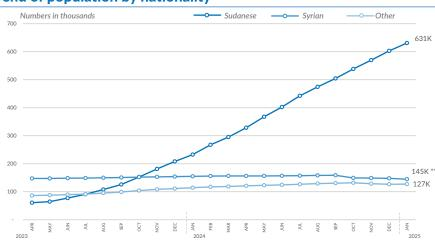
903K

#### **Population growth**

Percentage growth in Sudanese refugee numbers versus all nationalities between 31 March 2023 (pre Sudan crisis) and 31 January 2025.



#### Trend of population by nationality



ed by 9,468 in October 2024 as UNHCR resumed inactivating

# **UNHCR** is grateful for the contributions from its donors

