## Overview - Village 3 & Village 6



Total number of WASH centres: 1,505

**ACCESS** 

**WASH CENTRES** 

TAP STANDS

Calculation

#Female: 749 #Male: 756

# of assessed tapstands: 30

Population Coverage: 12,797

# of households: 3,519 # of children: 6.952

WASH CENTRES INDEXES	This week	2 weeks ago	Trend
Structural Integrity	7.0/8	6.9	
Child and Disability Access	2.5 / 4	2.5	<b>*</b>
Hygiene	3.3 / 4	3.3	<b>*</b>
			_
TAP STANDS			
Structural Integrity	5.7 / 6	5.5	

## STRUCTURAL INTEGRITY

Doors securely attached to both shower and toilet stalls: 1,499 (100%) Door handles attached to both shower and toilet doors Locks present on inside of both shower and toilet stalls Locks present on outside of both shower and toilet stalls There are no holes or tears in the roof of the structure There are no holes or tears in the walls of the structure The desludging cap was present on the desludging pipe and intact Ventilation pipe is present and fully intact

#### 1465 (99%) 1392 (94%) 1,413 (94%) 1,399 (93%) 1397 (94%) 1413 (95%) 1,456 (97%) 1386 (94%) 1407 (93%) 1282 (87%) 1354 (90%) 530 (35%) 566 (38%) 1381 (93%)

2 weeks ago

This Week

#### 1414 (94%) This Week 2 weeks ago Door handles are at a child-friendly height of (≤1.2m) 125 (8%) 123 (8%)

Outside locks on both doors are at a child-friendly height (≤1.2m) 1.064 (71%) 1007 (68%) Inside locks on both doors are at a child-friendly height of  $(\leq 1.2m)$ 1,376 (91%) 1411 (95%) Both WASH centre doors are not privately locked 1.455 (97%) 1439 (97%) # of WASH centres dedicated to disabled persons 197 (13%) 197 (13%) # of WASH centres with finished access ramp 197 (13%) 192 (13%) Disabled toilet is still present in toilets for disabled persons 142 (72%) 140 (71%)

#### This Week 2 weeks ago **CLEANLINESS**

1102 (73%) 1090 (74%) There is no rubbish inside both stalls There is no faeces inside both stalls 1093 (73%) 1105 (75%) There is no faeces outside the structure within 5m 1292 (86%) 1278 (86%) There is no standing water outside this structure within 5m 1483 (99%) 1456 (98%)

#### This Week 2 weeks ago STRUCTURAL INTEGRITY The tapstand provides water during its operational hours 29 (97%) 27 (93%) The tapstand has all 4 taps attached 28 (93%) 28 (97%) All tap handles are present on all remaining taps at the tapstand 25 (87%) 26 (90%) All remaining taps on the tapstand provide water when turned on 29 (100%) 23 (85%) All remaining taps at the tap stand are protected by tap guards 28 (97%) 28 (97%) The concrete base of the tapstand is in decent shape\* 30 (100%) 29 (100%)

\*The status of the concrete tapstand base is judged as "decent" as long as the flow of water is not affected by any structural damage

#### OTHER This Week 2 weeks ago

There is no faeces on the ground within 10m of this tapstand	26 (87%) >103	16 (55%)
# of private hoses connected to individual taps	3	0
Average # of people queuing at the tapstand	2.10	0.59
Flow calculation based on # of seconds it takes to fill a 1L bottle	0.22	n/a

- A. WASH Centres Structural Integrity Index . Doors securely attached to both shower and toilet
- 2. Door handles attached to both shower and toilet doo Locks present on inside of both shower and toilet stalls
   Locks present on outside of both shower and toilet
- stalls
  5. There are no holes or tears in the roof of the structure
- 7. The desludging cap was present on the desludging
- 8. Ventilation pipe is present and fully intact
- B. WASH Centres Child Access Index
- Door handles are at a child-friendly height (≤1.2m) 2. Outside locks on both doors are at a child-friendly height
- Inside locks on both doors are at a child-friendly height

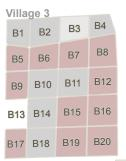
- C. WASH Centres Hygiene Index

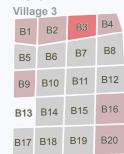
  1. There is no rubbish inside both stalls
- 2. There is no faeces inside both stalls 3. There is no faeces outside the structure within 5m
- 4. There is no standing water outside this structure within 5m
- D. Tapstands Structural Integrity Index
- 1. The tapstand provides water during its operational hours
- 2. The tapstand has all 4 taps attached
- 3. All remaining taps on the tapstand function, i.e. provide water when turned on
  4. All tap handles are present on all remaining taps at the tapstand 5. All remaining taps at the tapstand are
- protected by tap quards 6.The concrete base of the tapstand is in decent shape

#### This week:

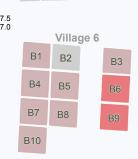
#### 2 weeks ago:

#### **WASH Centre: Structural Integrity Index**



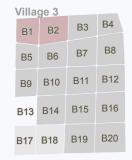


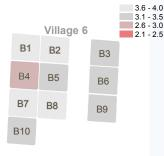


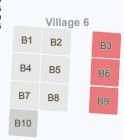


#### **WASH Centre: Hygiene Index**

Village 3						
B1	B2	В3	B4			
B5	B6	B7	B8			
В9	B10	B11	B12			
B13	B14	B15	B16			
B17	B18	B19	B20			









### Village 3

**WASH CENTRES** 

TAP STANDS

Calculation



#Female: 458 #Male: 458

# of assessed tapstands: 12

Population Coverage: 8,266

# of households: 2,319 # of children: 4,512

WASH CENTRES INDEXES	This week	2 weeks ago	Trend	
Structural Integrity	7.0/8	7.1	•	
Child and Disability Access	2.7 / 4	2.9	•	
Hygiene	3.2 / 4	3.4	•	
			-	i
TAP STANDS				
Structural Integrity	5.7 / 6	5.3	•	

STRUCTURAL INTEGRITY	This Week	2 weeks ago
Doors securely attached to both shower and toilet stalls:	914 (100%)	898 (99%)
Door handles attached to both shower and toilet doors	836 (91%)	870 (96%)
Locks present on inside of both shower and toilet stalls	853 (93%)	874 (97%)
Locks present on outside of both shower and toilet stalls	893 (97%)	885 (98%)
There are no holes or tears in the roof of the structure	851 (93%)	836 (92%)
There are no holes or tears in the walls of the structure	823 (90%)	<sup>759</sup> (84%)
The desludging cap was present on the desludging pipe and intact	392 (43%)	434 (48%)
Ventilation pipe is present and fully intact	844 (92%)	831 (92%)
ACCESS	This Week	2 weeks ago

ACCESS		
Door handles are at a child-friendly height of $(\leq 1.2m)$	88 (10%)	77 (9%)
Outside locks on both doors are at a child-friendly height ( $\leq 1.2 \text{m}$ )	825 (90%)	822 (91%)
Inside locks on both doors are at a child-friendly height of $(\le\!1.2m)$	861 (94%)	875 (97%)
Both WASH centre doors are not privately locked	890 (97%)	886 (98%)
# of WASH centres dedicated to disabled persons	138 (15%)	136 (15%)
# of WASH centres with finished access ramp	138 (15%)	136 (15%)
Disabled toilet is still present in toilets for disabled persons	109 (79%) >5%	97 (71%)
Disabled tollet is still present in tollets for disabled persons	100 (7070)	27 (7 1

CLEANLINESS	his Week	2 weeks ago
There is no rubbish inside both stalls	662 (72%)	649 (72%)
There is no faeces inside both stalls	616 (67%)	696 (77%)
There is no faeces outside the structure within 5m	740 (81%)>5%	800 (88%)
There is no standing water outside this structure within 5m	902 (98%)	887 (98%)

<b>♣</b> STRUCTURAL INTEGRITY	inis week	Z weeks ago
The tapstand provides water during its operational hour	s 10 (83%)	10 (91%)
The tapstand has all 4 taps attached	10 (83%)	10 (91%)
All tap handles are present on all remaining taps at the tapstand	11 (92%) >10	% 9 (82%)
All remaining taps on the tapstand provide water when turned or	12 (100%)-10	% 9 (90%)
All remaining taps at the tap stand are protected by tap guard	s 11 (92%)	10 (91%)
The concrete base of the tapstand is in decent shape	* 12 (100%)	11 (100%)
*The status of the concrete tapstand base is judged as "decent" as long as the flow of water is not affected by any structural damage.	se e	

·	III3 WCCK	Z WOOKS ago
There is no faeces on the ground within 10m of the tapstand	10 (83%) >10	% 6 (55%)
# of private hoses connected to individual taps	1	0
Average # of people queuing at the tapstand	3	0.47
Flow calculation based on $\#$ of seconds it takes to fill a 1L bottle	0.26	n/a

A. WASH Centres - Structural Integrity Index 1. Doors securely attached to both shower and toilet

**OTHER** 

- 2. Door handles attached to both shower and toilet doo Socks present on inside of both shower and toilet stalls
   Locks present on outside of both shower and toilet
- stalls
  5. There are no holes or tears in the roof of the structure
- 6. There are no holes or tears in the walls of the structure 7. The desludging cap was present on the desludging pipe and intact
- 8. Ventilation pipe is present and fully intact
- B. WASH Centres Child Access Index
- Door handles are at a child-friendly height (≤1.2m) 2. Outside locks on both doors are at a child-friendly height
- Inside locks on both doors are at a child-friendly height
- 5. Insuce locks on boundoors are at a chino-inerially neight (c1.2m)
  4. Both WASH centre doors are not privately locked structure
  C. WASH Centres Hygiene Index
  1. There is no rubbish inside both stalls
- 2. There is no faeces inside both stalls 3. There is no faeces outside the structure within 5m
- 4. There is no standing water outside this structure within  $5\,\mathrm{m}$
- D. Tapstands Structural Integrity Index 1. The tapstand provides water during its operational hours

TI-1- M/--I-

Thic Wook

O washes as

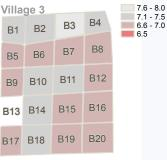
2 weeks ago

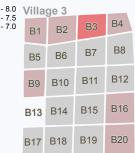
- 2. The tapstand has all 4 taps attached
- 2. The daps and taps attached 3. All remaining taps on the tapstand function, i.e. provide water when turned on 4. All tap handles are present on all remaining taps at the tapstand 5. All remaining taps at the tapstand are
- protected by tap guards 6.The concrete base of the tapstand is in decent shape

#### This week:

### 2 weeks ago:

#### **Structural Integrity Index**

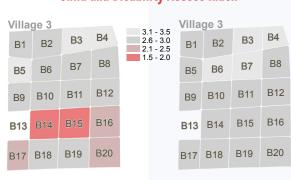




Hygiene Index

Village 3 Village 3									
B1	B2	ВЗ	B4	3.6 - 4 3.1 - 3	.0	B1	B2	В3	B4
B5	B6	В7	B8	2.6 - 3 2.1 - 2		B5	В6	B7	В
В9	B10	B11	B12			В9	B10	B11	B1
B13	B14	B15	B16			B13	B14	B15	B1
B17	B18	B19	B20			B17	B18	B19	B2

## **Child and Disability Access Index**





# FORTNIGHTLY WASH CENTRE MONITORING 31st Aug. - 2nd Sept. 2014

Al-Azraq Refugee Camp

## Village 6



#Female: 291 #Male: 298

# of assessed tapstands: 18

Population Coverage: 4,513

# of households: 1,200 # of children: 2,440

WASH CENTRES INDEXES	This week	2 weeks ago	Trend	
Structural Integrity	6.9/8	6.8		
Child and Disability Access	2.3/4	1.9	<b>A</b>	
Hygiene	3.5 / 4	3.3	•	
TAP STANDS Structural Integrity	5.7/6	5.6	<b></b>	

This Week	2 weeks ago
585 (99%)	566 (98%)
577 (98%)	521 (90%)
546 (93%)	522 (91%)
563 (96%)>5	<sup>6</sup> 527 (91%)
556 (94%)	549 (95%)
531 (90%)	523 (91%)
138 (23%)	131 (23%)
570 (97%)	549 (95%)
This Week	2 weeks ago
37 (6%)	46 (8%)
	585 (99%) 577 (98%) 546 (93%) 553 (96%) 5556 (94%) 531 (90%) 138 (23%) 570 (97%) This Week

ACCESS	inis week	z weeks ago
Door handles are at a child-friendly height of $(\leq 1.2m)$	37 (6%)	46 (8%)
Outside locks on both doors are at a child-friendly height ( $\!\leq\!1.2\text{m})$	239 (41%) >5%	184 (32%)
nside locks on both doors are at a child-friendly height of $$ ( $\leq 1.2 m$ )	515 (87%) >5%	535 (93%)
Both WASH centre doors are not privately locked	565 (96%)	552 (96%)
# of WASH centres dedicated to disabled persons	59 (10%)	61 (11%)
# of WASH centres with finished access ramp	59 (10%)	56 (10%)
Disabled toilet is still present in toilets for disabled persons	33 (56%) >5%	43 (70%)

CLEANLINESS	This Week	2 weeks ago
There is no rubbish inside both stalls	440 (75%)	440 (76%)
There is no faeces inside both stalls	477 (81%)~5%	408 (71%)
There is no faeces outside the structure within 5m	552 (94%)>5	<sup>6</sup> 477 (83%)
There is no standing water outside this structure within 5m	581 (99%)	568 (99%)

The STRUCTURAL INTEGRITY	inis week	2 weeks ago
The tapstand provides water during its operational hou	ırs 17 (94%)	17 (94%)
The tapstand has all 4 taps attached	ed 18 (100%)	18 (100%)
All tap handles are present on all remaining taps at the tapstal	nd 16 (89%)	17 (94%)
All remaining taps on the tapstand provide water when turned	on 18 (100%)	% 14 (82%)
All remaining taps at the tap stand are protected by tap guar	ds 17 (94%)	18 (100%)
The concrete base of the tapstand is in decent shap	e* 18 (100%)	18 (100%)

The status of the concrete tapstand base is judged as decent, as long as the now of water is not affected by any structural damage	

	illo wook	E Wooklo ago
There is no faeces on the ground within 10m of the tapstand	16 (89%) >10	<sup>1</sup> 10 (56%)
# of private hoses connected to individual taps	2	0
Average # of people queuing at the tapstand	1.5	0.10
Flow calculation based on # of seconds it takes to fill a 1L bottle	0.19	n/a

- A. WASH Centres Structural Integrity Index 1. Doors securely attached to both shower and toilet

**OTHER** 

- Door handles attached to both shower and toilet doo Socks present on inside of both shower and toilet stalls
   Locks present on outside of both shower and toilet
- stalls
  5. There are no holes or tears in the roof of the structure 6. There are no holes or tears in the walls of the structure 7. The desludging cap was present on the desludging
- pipe and intact 8. Ventilation pipe is present and fully intact
- B. WASH Centres Child Access Index
- Door handles are at a child-friendly height (≤1.2m) 2. Outside locks on both doors are at a child-friendly height
- Inside locks on both doors are at a child-friendly height
- 5. Insuce locks on boundoors are at a chino-inerially neight (c1.2m)
  4. Both WASH centre doors are not privately locked structure
  C. WASH Centres Hygiene Index
  1. There is no rubbish inside both stalls
- 2. There is no faeces inside both stalls 3. There is no faeces outside the structure within 5m
- 4. There is no standing water outside this structure within  $5\,\mathrm{m}$
- D. Tapstands Structural Integrity Index 1. The tapstand provides water during its operational hours

TI-:- 14/---

Thic Wook

2. The tapstand has all 4 taps attached

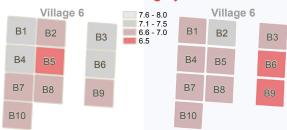
2 weeks ago

- 2. The daps and taps attached 3. All remaining taps on the tapstand function, i.e. provide water when turned on 4. All tap handles are present on all remaining taps at the tapstand
- 5. All remaining taps at the tapstand are protected by tap guards 6.The concrete base of the tapstand is in decent shape

#### This week:

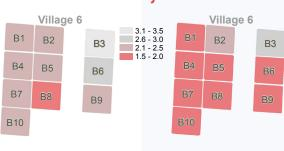
### 2 weeks ago:

#### **Structural Integrity Index**




#### **Hygiene Index** Village 6 Village 6 3.6 - 4.0 3.1 - 3.5 2.6 - 3.0 2.1 - 2.5 B1 B2 B2 ВЗ В4 B4 B5 B5 В6 В7 **B7** B8 В8 **B9** B10 B10

#### **Child and Disability Access Index**





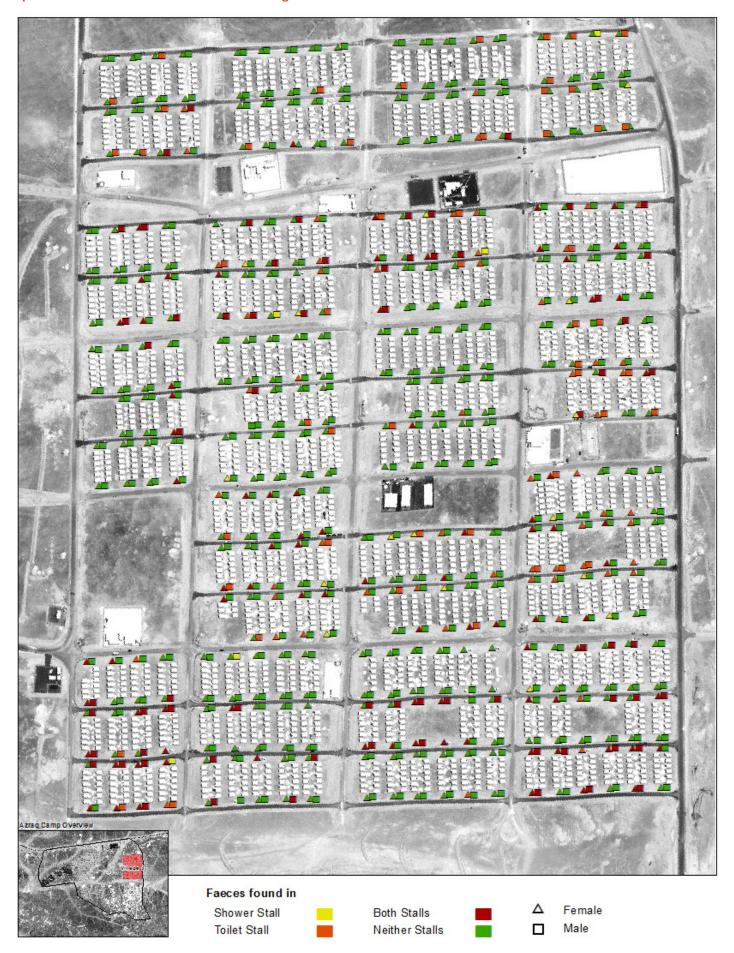
**WASH CENTRES** 



# FORTNIGHTLY WASH CENTRE MONITORING Al-Azraq Refugee Camp

31 Aug - 2 Sep 2014

Map 1: Faeces found inside WASH centres in Village 3





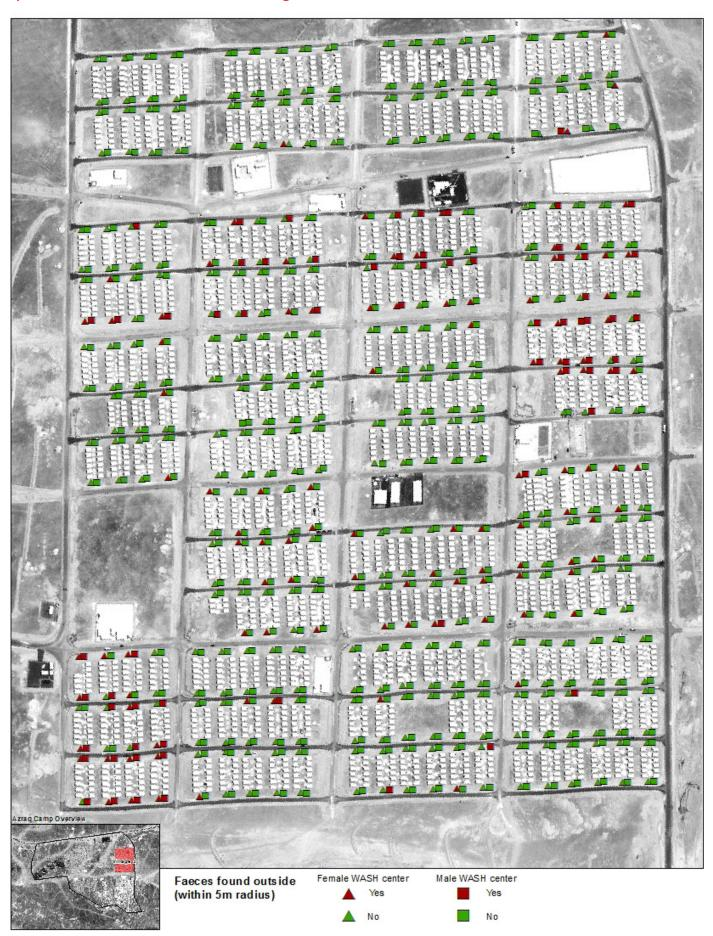
# FORTNIGHTLY WASH CENTRE MONITORING Al-Azraq Refugee Camp

Map 2: Faeces found inside WASH centres in Village 6





Map 3: Faeces found outside WASH centres in Village 3







# FORTNIGHTLY WASH CENTRE MONITORING 31 Aug - 2 Sep 2014 Al-Azraq Refugee Camp

Map 4: Faeces found outside WASH centres in Village 6

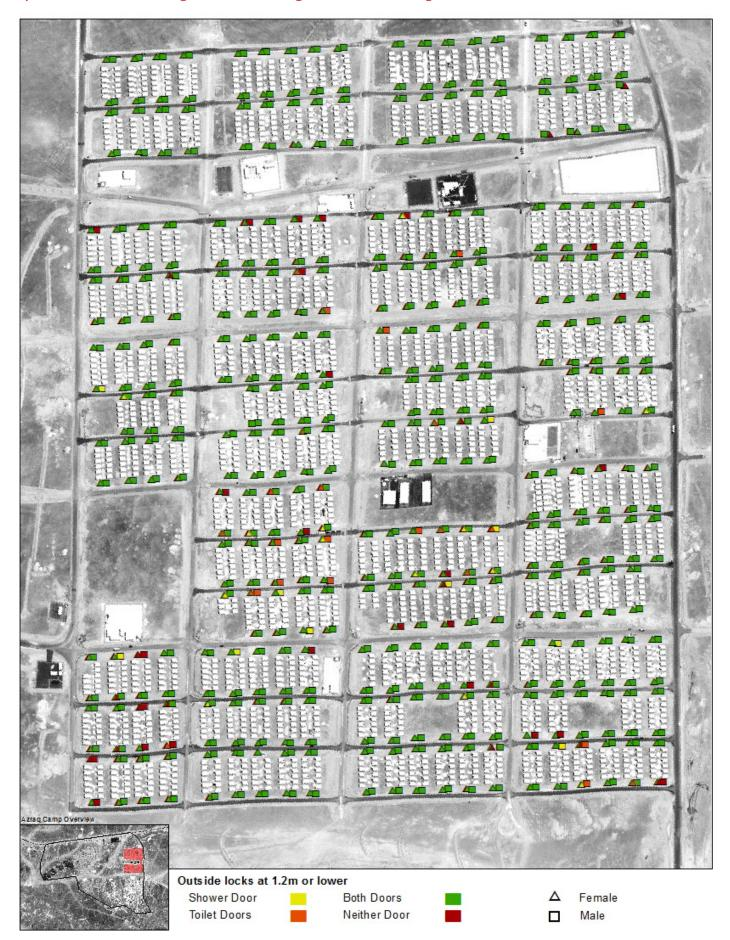






# Unicef FORTNIGHTLY WASH CENTRE MONITORING 31 Aug - 2 Sep 2014 **Al-Azraq Refugee Camp**

Map 5: Outside locks at the height of 1.2m from the ground or lower in Village 3

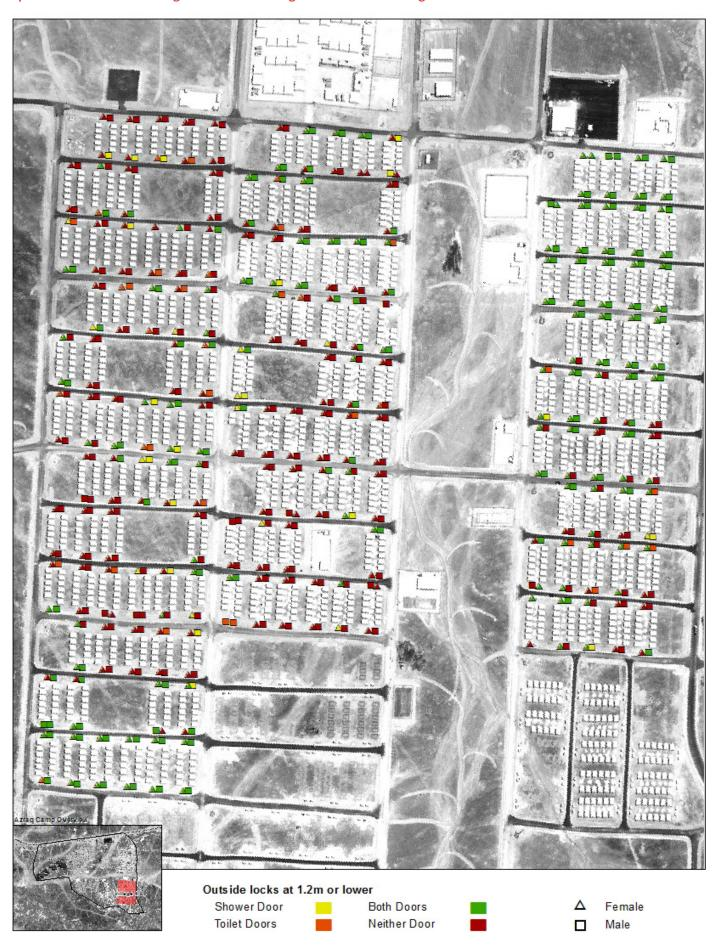






## FORTNIGHTLY WASH CENTRE MONITORING 31 Aug - 2 Sep 2014 Al-Azraq Refugee Camp

Map 6: Outside locks at the height of 1.2m from the ground or lower in Village 6







# FORTNIGHTLY WASH CENTRE MONITORING Al-Azraq Refugee Camp

Map 7: Missing tapstand handles and private connections in Village 3



Map 8: Missing tapstand handles and private connections in Village 6

