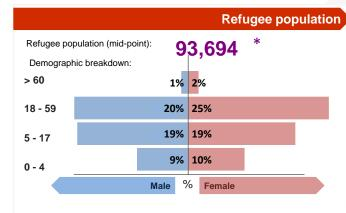
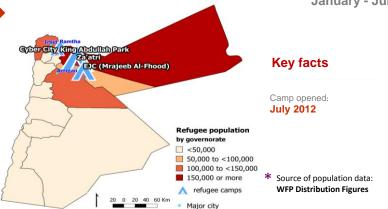
Public Health Profile

2014 First Half

January - June





Indicators at a glance 1 Health utilisation rate 7.7 2 Number of consultations per clinician per day 29 0 3 Hospitalisation rate 12.4 4 Average weekly consultations 13,881 5 % deliveries attended by skilled personnel 100% 0 6 Crude Mortality Rate (CMR) (/1000/month) 0 0.2 7 Under-five Mortality Rate (U5MR) (/1000/month) 0.4 8 Neonatal Mortality Rate (NNMR) (/1000 livebirths) 13.3

Notes

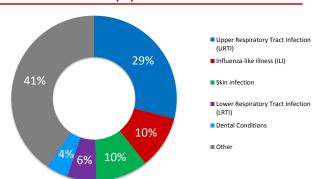
This public health profile for Za'atri refugee camp is compiled from health facility data from the following partners:

- IMC Clinic JHAS Clinic
- Jordan Italian Field Hospital
- MDM Clinics 1 and 2 MSF Hospital
- Moroccan Field Hospital

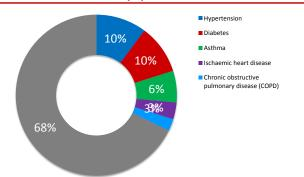
Data is collected using standardised Health Information System (HIS) data collection and reporting tools and aims to be as accurate as possible.

Morbidity

Acute health conditions (%)



Chronic health conditions (%)



Top 5 acute health conditions

	% morbidity	# of cases
1 Upper Respiratory Tract Infection (URTI)	29%	61,988
2 Influenza-like illness (ILI)	10%	22,276
3 Skin infection	10%	21,834
4 Lower Respiratory Tract Infection (LRTI)	6%	8,994
5 Dental Conditions	4%	12,219
- Other	41%	101,191

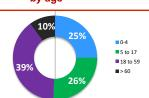
Top 5 chronic health conditions

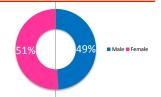
Breakdown of chronic health conditions

	% morbidity	# of cases
1 Hypertension	10%	12,416
2 Diabetes	10%	12,112
3 Asthma	6%	7,742
4 Ischaemic heart disease	3%	4,125
5 Chronic obstructive pulmonary disease (COPD) 2%	2,952
- Other	68%	82,652

Breakdown of acute health conditions

by gender by age





by gender by age ■ 5 to 17 ■ Male ■ 18 to 59 **■** > 60

UNHCR gratefully acknowledges the support of the following partners:



















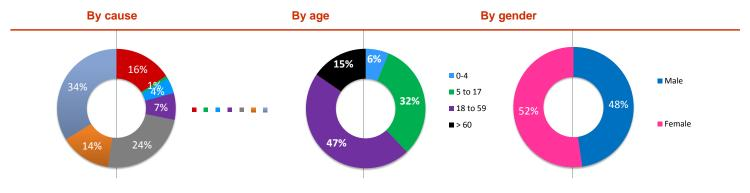




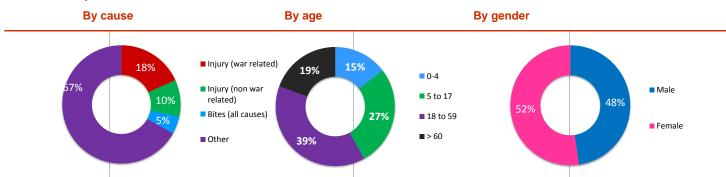
Public Health			
Health Impact		Indicator	Standard
Crude Mortality Rate (CMR) (/1000/mo	onth)	0.2	< 1.5
Under-five Mortality Rate (U5MR) (/10	00/month)	0.4	< 3.0
Neonatal Mortality Rate (NNMR) (/100	00 livebirths)	13.3	< 40
Access and utilization			
No. of health facilities	8	1 : 11712	1:<10,000
Total number of consultations		374,777	
Health utilisation rate		7.7	1 - 4
No. of consultations per trained clinicia	an per day	29	< 50

Outbreak Alert and Response	Indicator	Standard	
Number of outbreaks reported	1		
% of outbreaks investigated within 48 hours	100%	100%	
Laboratory			
Number of laboratory samples	30765		
Immunization			
Measles vaccination rate		> 95%	0
Full vaccination rate		> 95%	0
Program drop-out rate		< 10%	0
Vaccine wastage rate		< 8%	8

Breakdown of mental health conditions



Breakdown of injuries



Reproductive Health

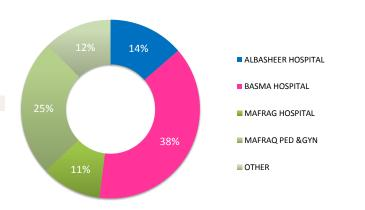
Antenatal care	Indicator	Standard		Postnatal care	Indicator	Standard	F
Coverage of antenatal care (4 or more visits)	39%	≥ 90%	8	Coverage of postnatal care	238%	≥ 90%	8
Coverage of TT vaccination	23%	≥ 90%	8	Maternal mortality			
Coverage of anaemia screening in pregnancy	64%	≥ 90%	No.	Number of maternal deaths reported	0		

Delivery care

Proportion of deliveries attended by skilled personnel	100%	≥ 90%	
Proportion of deliveries performed by caesarean section	15%	5 - 15%	0
Proportion of low birth weight deliveries (<2500g)	1%	< 15%	

			_
Referrals			
In-patient department	Indicator	Standard	
Hospitalisation rate (/1000/month)	12.4		

Referrals by location





View interactive maps and statistics online

http://twine.unhcr.org





