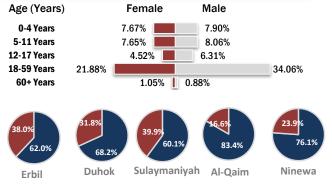


225,373

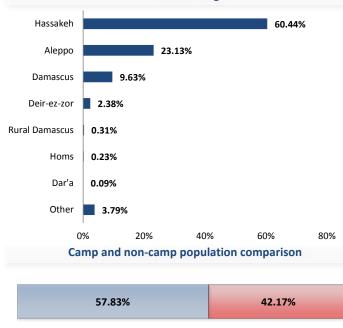
This profile is based on

Age and Gender Breakdown



% Women and Children % of Male Adults

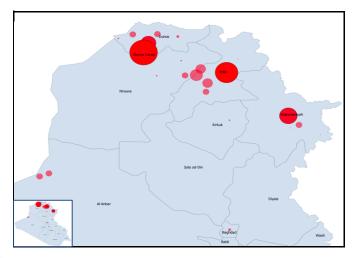




🔲 Urban

🔲 Camp

proGres registered individuals



| Governorate  | Individuals | Households | % Total |
|--------------|-------------|------------|---------|
| Duhok        | 98,004      | 30,168     | 43.49%  |
| Erbil        | 94,365      | 36,174     | 41.87%  |
| Sulaymaniyah | 25,044      | 10,579     | 11.11%  |
| Anbar        | 4,526       | 1,149      | 2.01%   |
| Ninewa       | 1,340       | 438        | 0.59%   |
| Kirkuk       | 656         | 225        | 0.29%   |
| Baghdad      | 402         | 225        | 0.18%   |
| Other        | 1,036       | 468        | 0.46%   |
| Total Iraq   | 225,373     | 79,426     | 100%    |

| Camps Registered Population |             |            |         |  |
|-----------------------------|-------------|------------|---------|--|
| Camp                        | Individuals | Households | % Total |  |
| Al-Obaidi Camp *            | 1,536       | 322        | 1.62%   |  |
| Akre Settlement             | 1,338       | 312        | 1.41%   |  |
| Domiz Camp                  | 53,202      | 16,529     | 55.98%  |  |
| Gawilan Camp                | 7,749       | 1,997      | 8.15%   |  |
| Basirma Camp                | 3,517       | 850        | 3.70%   |  |
| Darashakran Camp            | 8,108       | 1,708      | 8.53%   |  |
| Kawergosk Camp              | 9,594       | 2,585      | 10.09%  |  |
| Qushtapa Camp               | 5,168       | 1,321      | 5.44%   |  |
| Arbat Camp                  | 4,830       | 1,258      | 5.08%   |  |
| Total                       | 95,042      | 26,882     | 100%    |  |

\* From 16 June 2014, as Al-Obaidi Camp became inaccessible to UN agencies and other humanitarian staff, the camp registered population figure is not updated.